EASTERN CARIBBEAN VOLLEYBALL ASSOCIATION 2022 ECVA CHARLED ECVA CHARLED EVALUATION SENIOR WOMEN



Competition Format and Match Schedule 2022 ECVA Senior Women's Championship

		GRO	UP-A								
No.	Date	Time		Теа	ns	Set		Result	t per set	(points)	
NO.	Date	mile		rea	115	300	1	2	3	4	5
3	12-Oct	21:00	GRN	vs	AGU	1-3	16-25	25-22	21-25	14-25	
6	13-Oct	22:00	SXM	vs	AGU	3-2	24-26	25-20	27-29	27-25	15-12
9	14-Oct	22:00	SXM	vs	GRN	3-1	25-19	25-22	25-27	30-28	

		GRO	UP-B								
No.	Date	Time		Tear	nc	Set		Result	t per set	(points)	
NO.	Date	mile		Tear	115	Jei	1	2	3	4	5
1	12-Oct	17:00	EUX	vs	ANT	0-3	6-25	8-25	23-25		
2	12-Oct	19:00	LCA	VS	IVB	3-0	25-18	25-17	25-18		
4	13-Oct	18:00	ANT	vs	IVB	2-3	25-23	26-28	25-16	19-25	12-15
5	13-Oct	20:00	LCA	vs	EUX	3-0	25-18	25-20	25-19		
7	14-Oct	18:00	IVB	VS	EUX	3-0	25-17	25-19	25-14		
8	14-Oct	20:00	ANT	vs	LCA	0-3	18-25	19-25	15-25		

	C	QUARTE	RFINALS	5							
No.	Date	Time		Tear	nc	Set		Result	: per set	(points)	
NO.	Date	mie		ieai	115	Jei	1	2	3	4	5
10	15-Oct	10:00	IVB	vs	GRN	3-0	25-23	25-15	25-15		
11	15-Oct	12:00	AGU	vs	ANT	1-3	20-25	25-20	23-25	11-25	

		SEMI	INALS								
No	Data	Time		Toor		Set		Result	t per set	(points)	
No.	Date	Time		Tean	ns	Set	1	2	3	4	5
12	15-Oct	20:00	SXM	vs	IVB	1-3	15-25	19-25	25-17	23-25	
13	15-Oct	22:00	LCA	vs	ANT	3-1	18-25	25-13	25-15	27-25	

	FINAL	CLASSI	FICATIO	N 5/	6						
No.	Date	Time		Tear	ns	Set		Result	t per set	(points)	
				ATION 5/6 Teams			1	2	3	4	5
14	16-Oct	16:00	GRN	vs	AGU	0-0					

		FIN	ALS								
No.	Date	Time		Tean	ns	Set		Result	t per set	(points)	
	Bate	inne		i e ui			1	2	3	4	5
15	16-Oct	18:00	SXM	vs	ANT	0-0					
16	16-Oct	20:00	IVB	vs	LCA						

 *NOTE1: For the Classification, Quarterfinal and Semifinal Rounds, according to the FIVB General Competition Regulations, it must be avoided that teams from the same group play each other.
*NOTE2: According to the established competition format and the FIVB General Regulations, for the *NOTE3: Loser of M14 = Loser of Match #14, etc.

	STERN CARIBBEAN VOLLI 2022 HAN ENIOR WOMEN	EVBALL ASSOCIATION	ISHIF				÷.	RN/	TION ATIONALE LEYBALL UNIFORM CC Couleur de l'u				3
CITY: Ville:	Ph	illipsburg											
DATE: 10)/16/22	TIME: Heure:	00:00						/ Couleurs en seulement la co			t)	
					S	x 🗲	AN	Ŧ	LC/ -	IVB	-	GRN -	AGl 🔻
POOL/PHASE: Groupe/Phase:		FINALS			1 2 3	Blue Red 0	Yellow White 0		Blue White 0	Blue Greer 0	~~~~~	Red Green 0	White Blue 0
	MATCH SCHE Calendrier des r					TEAN	/IS CHOICI des équip		I-2 OR 3)				
DATE:	No. Match	Team Equipe	Team Equipe			HOICE Choix			2st.C⊦ 2eme				DECISION n de la FIVB
		A	В		A		В		A	В		A	В
16/Oct/2022	14	GRN	AGU	F	RED	WI	HITE		GREEN	BLU	E	GREEN	WHITE
16/Oct/2022	15	SXM	ANT	В	LUE	YEI	LOW		RED	WHIT	TE	BLUE	YELLOW
16/Oct/2022									GREEN				BLUE

FIVB Official forms - O-1 - 21.07.2011 - FIVB © 2011 - version 18

EASTERN CARIBBEAN VOLLEYBA	LL ASSOCIATION	20)22	EC	VA	Se	ni	or	W	or	ne	n's Cha	mpi	onsh	ip		_		(3			
CHAMI SENIOR WOMEN	PIONS		-	Matc erfina	h resi	ult											N	10	7	/ C	E	C	4
			anc		15												Va	olley	ball	Co	n fe d e	ratio	'n
Match: 10) D	ate: 15/1	0/20)22	Spe	ecta	ato	rs:	30			Teams		Sets	1	2	3		4		5	То	otal
City: Pl	hillipsbu	rg										IVB		3	25	25	25	5				7	΄5
Hall: LE	3 Scott 8	Sports Au	ditor	rium								GRN		0	23	15	15	5				5	3
Match du	ration:	Start: 10):17	En	d: 11	:32	Т	ota	al: 1:	15	5		Dura	ation:	0:27	0:21	0:2	1				-	09
Referees:	1st: Ra	ymond Ja	cob	s (S)	<m) 2<="" td=""><td>2nd</td><td>: R</td><td>law</td><td>'le, E</td><td>Ξm</td><td>roy</td><td>Lee (ANT</td><td>)</td><td></td><td></td><td></td><td></td><td>•</td><td></td><td>•</td><td></td><td></td><td></td></m)>	2nd	: R	law	'le, E	Ξm	roy	Lee (ANT)					•		•			
	IVE	8 - Virgin	Isla	nds,	Briti	sh									GRN	- Grer	nada						
				Line-u	ıp	I	Poir	nts b	y set							L	ine-up		F	oint	ts by s	set	
No Name		Pos.		23	45	1	2		4	5	Т.	No Name			Pos		34	5	1	2	34	5	Т.
1 Woodley		S		3 3		2	3				7	1 Kaddi			MB	4 4	4			1			1
2 Creese				6 6		1		1			2	2 Ezia			OP								
4 Richards (I	,	L		LL								3 Jones (L	.)		L		L						
5 Alexander	(C)			4 4		4	4	2			10	4 Billy (C)			S		1		1				1
6 Pickering			4	5 5		6	10	6			22	5 Sienna			MB	10	6				2		2
9 Woods		OP				_					•	6 Clarke			MB	6 6			1	1			2
10 Drigo			1			3					3	7 Mitchell				5 5			1	1	3		5
11 Powell				1 1		1		4			5	9 Shakkina	а						5	3			8
12 Welch 13 Fahie		ОН		2 2		1	1	1			3 2	10 Thornia 11 Teasia			OH OP	2 2	2				4		4
Coach:	Stepher		Ζ			Z					2	Coach:	STA	CIANN	-								
Assistant:	•	•										Assistan											
Assistant.	001011101	1 Defined		т	- ^ ^ /	e /		חו	DI	~ \	/=1												
Won	Total	No Nam	e								Sco	ring	Wor	n	Total	No N	lame						
Points	Atts	Total To a	-								Sk	ills	Poin		Atts								
32 17	97 34	Total Tea 6 Picke											11 4		85 26	Total	litchel						
6	14	5 Alexa		r							Att	ack	3		20 7		hakkir						
3	16	1 Wood											2		10		hornia						
11	27	Total Tea							1				4		27	Total	Team						
3	5	5 Alexa		r							Ble	ock	1		6	4 B	•						
2	5 7	2 Crees											1		3		ienna						
2 11	7 71	6 Picke Total Tea							┨┝─				1		8 55	Total	larke Team						
4	14	1 Wood									~		4		12		hakkir						
3	17	6 Picke	,								Se	rve	2		9	10 T	hornia	1					
2	5	13 Fahie											1		3	5 S	ienna						
21	467	Total Tea							┥┝	0		error	30		405	Total							
75	195	Total Tea	m						┘∟		To	tal	53		167	Total	ream						

	75	195	Total Team	Total	53	167	Total Team
-							
	22	58	6 Pickering		8	20	9 Shakkina
	10	31	5 Alexander	Best scorers	5	36	7 Mitchell
	7	30	1 Woodley		4	19	10 Thornia

■ Starting line-up with position Atts = Attempts □ Substitute with shirt number Opp. = Opponent

(C) = Captain (L) / L = Libero

MB = Middle blocker OP = Opposite

S = Setter OH = Outside Hitter











SENIOR WOMEN			-2 Match re uarterfinals	SUIL									NO		C	F	C	A • n
Match: 1	1 D	ate: 15/1	0/2022 S	pectat	ors	50		Teams		Sets	1	2	3	4		5	Тс	ota
City: P	hillipsbu	ra						AGU		1	20	25	23	11			7	79
-	-	Sports Au	ditorium					ANT		3	25	20	25	25			_	95
		•	2:07 End: 1	4:10	Tot	al: 2:0	3		Dur	ation:		0:27	0:33	0:30			_	:5
Referees	: 1st: Mo	onique Ma	rtis (EUX)															
		AGU	- Anguilla							ANT -	Antig	ua anc	l Barb	uda				
			Line-up	Po	oints I	oy set						Lir	ne-up	Р	oint	s by	set	Τ
o Name		Pos.	1 2 3 4		23			No Name			Pos.	12	-	5 1	2	3 4	45	
1 Banks		OP	4 5 4 5	_	1 1	1	5	1 Joseph			MB		11					
2 Liburd		S	1 2 1 2	1			1	2 Burke				13 13			1	<u> </u>	7	
3 Banks		MB	6 3 4		1		1	3 Carr				32 LL		2	3	6	(
4 Fleming		S						4 Rosie (, , , ,		L	L L 5 4		_	2	1 :	`	
5 Richardso 6 Richardso		OP MB	8 3 4		1		1	5 Martine 6 Edward			OH OP	5 4	7 9	5	2	14	2	
7 Wrensford		L	J 4 L L L L		1			7 Payne	15 (L)			2 1	2 1	1	3	2		
8 Gumbs	-Adams (L)		5 6 5 6	3	24	1	10	9 Hawkin	IS			7 7		1	2	2 1	1	
9 Adams		OH		Ũ		·		10 Regis			MB		· ·		-	·		
0 Nelson			6 1 6 1		2 1		3	11 Peters				6 5	6 5	2		2 3	3	
1 Leveret (C	:)		2 3 2 3		3 3	3	10	12 Browne	9		OP							
								13 Harmor	ny		S	1 6	1 6					
								15 Thoma	s		L	4 3		2		1		
Coach: Assistant:	Omari H	lamilton						Coach: Assista		oy Ber Ph Ols	-							
			TEAI	NS A	ND	PLA	YE	RS PER	FOR	MAN	CES							
Won Points	Total Atts	No Nam	e					ring ills	Wo Poin		Total Atts	No Na	ame					
23	118	Total Tea							32		109	Total T						
9	34	11 Leve					Att	ack	13		26	3 Ca						
8 4	28 33	8 Gum 1 Bank							6		27 11	11 Pe	ters wkins					
3	26	Total Tea				┥┝──					25	Total T						
1	4	2 Libur	d				RI/	ock	Ę		12	3 Ca	ırr					
1	7	3 Bank					DIC				6	11 Pe						
<u>1</u> 5	8 80	10 Nelso Total Tea				┥┝──			(11		0 93	1 Jo Total T						
3 2	16	8 Gum					~		8		93 24		artinez					
1	15	1 Bank					Se	rve		8	20	7 Pa	yne					
1	10	10 Nelso							(0	1 Jo						
<u>48</u> 79	224	Total Tea Total Tea						error tal	46		227	Total T Total T						
10	45	8 Gum	bs						18	3	50	3 Ca	urr					
10	56	11 Leve				В	est s	corers	10		38		artinez					
5	51	1 Bank	S						7		46	11 Pe	ters					









SENIOR WOMEN	PIUNS	Semif	Match res inals	ult										NO		C	nfe	dera	
Match: 12	2 D	ate: 15/10/2	022 Sp	ecta	tor	s:	300		Teams	;	Sets	1	2	3	4		5		Tota
City: P	hillipsbu	ra	•						SXM		1	15	19	25	23	3			82
-	•	Sports Audito	rium						IVB		3	25	25	17	25				92
		Start: 20:00		:59	Тс	ota	l: 1:5	59		Dui	ration:	0:20	0:26	0:25	0:3				1:50
Referees	: 1st: Ra	wle, Emroy L	.ee (ANT)	2nc	I: SI	nirl	on H	lunte	e (LCA)						I			I	
		SXM - Sint	Maarten								IVB -	Virgin	Island	ls, Brit	tish				
			Line-up	F	oint	s by	/ set					•		ne-up		Poin	ts b	y se	t
No Name		Pos. 1	2 3 4 5	_		-	4 5	Б.	No Name			Pos.	1 2	3 4	5 1	2		-	
1 Angela		OH 5	6 2 3		2	3	2	7	1 Wood	ley		S	3 3	3 3			1	1	2
2 Richards		S 1	2 1 2	1		1	1	3	2 Crees	е			6 6			1		1	2
4 Rhyanna		ОН							4 Richa	rds (L)		L	LL	LL					
5 Meulens (0	C)	OP 4	5 4 5	5	2	4	2	13	5 Alexa	nder (C)		ОН	4 2	4 2		4	4	1	9
6 Aarti		MB 6	1 6 1	1	3	3		7	6 Picker	ing		MB	5 4	5 4	3	6	4	6	1
7 Augustine		OH 2	3 10 6	1	2	1	3	7	9 Wood	s		OP							
8 LAUREN		OP							10 Drigo			MB		2					
9 Renisha (L	_)	L							11 Powe	I			1 5			2	1	1	4
10 James		OH 1	12 5						12 Welch			OH	2 1	10 1	3	1	1	1	6
11 Tivona (L)		LL	LLL						13 Fahie			OH		11					
12 NATALIE			4 3 4		2	1	2	5											
13 Victoria		S 2			2		1	3											
14 Anne			6 6 6			1		1											
Coach: Assistant:		Beauperthuy Leonardo							Coach: Assista	Ste ant: Sol	phen Pa omon D								
			TEAM	s A		D F		YE		RFOR	MANC	ES							
Won Points	Total Atts	No Name							oring kills	Wo Poir	nts	Total Atts	No Na						
32	126	Total Team								2		102	Total 1						
10 7	35	5 Meulens	<u>م</u>					At	tack	1	_	30 27		ckering					
5	29 12	7 Augustine 6 Aarti									5 3	27 10	11 Pc	exander well					
4	29	Total Team									7	37	Total 1						
2	11	6 Aarti						BI	ock		3	6		exander					
1	2	5 Meulens									2	10		ckering					
1 10	11 82	12 NATALIE Total Team	<u>.</u>								2 0	9 91	12 W Total 1						
4	82 20	1 Angela						_			5	91 25		ckering					
2	13	5 Meulens						Se	erve		1	13		oodley					
2	7	13 Victoria									1	10	2 Cr						
35		Total Team						<u>Opp</u>	. error	5		000	Total T						
82	237	Total Team						T	otal	9	2	230	Total 1	eam					
13	50	5 Meulens								1		65		ckering	_				_
7	47	1 Angela					B	lest :	scorers		9	47		exander					
7	27	6 Aarti									6	37	12 W	elch					









Γ

٦

SENIOR WOMEN	PIUNS		2 Match res mifinals	ult									N			CE		A
Match: 1	3 D	ate: 15/10)/2022 Sp	ectat	ors	: 150		Teams		Sets	1	2	3	4		5	T	ota
City: P	hillipsbu	rg	-					LCA		3	18	25	25	2	7		1	95
-	•	Sports Aud	litorium					ANT		1	25	13	15	2	5			78
		•	:34 End: 00):32	Tot	al: 1:5	8		Dui	ation:		0:23	0:24	0:3				1:47
Referees	: 1st: Da	vid Touss	aint (DMA) 2	nd: F	Rayn	nond	Jaco	bs (SXM)										
		LCA - S	aint Lucia							ANT -	Antig	ua and	d Barb	ouda	1			
			Line-up	_		by set							ne-up			nts by		
lo Name		Pos.	1 2 3 4 5	5 1	2 3	45	Т.	No Name			Pos.	12	34	5 1	2	3	4 5	5 1
3 Evans		MB						1 Joseph			MB							
4 Phillip		ОН	13			2	2	2 Burke			S	1 6				,		
5 Skye		S	1 1 1 1	1	o -	~	1	3 Carr			MB	3 2		2	1	1	1	!
6 William		-	3 3 3 3	2	35	3	13	4 Rosie (, , , ,		L		LL					
7 Kashima (L)	L				_		5 Martine			OH	7	3				1	
9 Neptune			2 2 2 2		24	5	14	6 Edward	ds (L)		OP					•		
10 Emmanue	1		6 6 6	1	1		2	7 Payne				2 1		2		3	3	1
13 Louis			5 5 5 5		52		10	9 Hawkin	IS			5 4		3	2	1	4	1
14 Chenoa			4 4 4 4	2	35	3	13	10 Regis			MB		11 5				1	
16 Wilson (C))	S						11 Peters				6 5			2		3	ę
20 Noel		OP						12 Browne			OP		4					
								13 Harmon			S		2					
Coach:	Kondoll	Charlery						15 Thomas Coach:		roy Ber		4 3	12	2				2
		n Elvin Rya	n					Assista		-	-							
			TEAM	IS A	ND	PLA	YE	RS PER	FOR	MAN	CES							
Won Points	Total Atts	No Name						oring cills	Wo Poir	nts	Total Atts	No Na						
33	118	Total Tear]	2		103	Total 1						
10	42	9 Neptu					At	tack		8	27	7 Pa						
9 7	21	14 Cheno 6 Williar								6 3	27 13	9 Ha 11 Pe	awkins					
5	21 45	Total Tea				┥┝──			1		<u>13</u> 43	Total 1						
4	21	6 Willian					_			3	 3 4		awkins					
1	6	13 Louis					Ы	ock		2	12	3 Ca	arr					
0	0	3 Evans								1	2		artinez					
17	93	Total Tear						T		4	79	Total T						
4	22	9 Neptu	ne				Se	erve		1	19	3 Ca						
4 4	11 16	13 Louis 14 Cheno								1	17 11	7 Ра она	iyne awkins					
4	10	Total Tea				\dashv \vdash	Onn	. error	4	4	11	9 ⊓a Total 1						
	256	Total Tea				┥┝──		otal	7		225	Total 1						
40 95	200																	
40 95		Q Nontu	no					1	1	n i		/ 1/2~	whe					
40	66 59	9 Neptu 6 Williar					ost i	scorers	1		50 42	7 Pa 9 Ha	iyne awkins					











P-4 Collated results & ranking Results as of 16 October 2022



MATCHES RESULTS

							Pool	Α					
No	Date		Toom		Set		Result	per set (points)		Total	Duration	Spectators
NO	Dale		Team	5	Sel	1	2	3	4	5	Points	Duration	Specialors
3	12-Oct-2022	GRN	-	AGU	1-3	16-25	25-22	21-25	14-25		76-97	1:11	
6	13-Oct-2022	SXM	-	AGU	3-2	24-26	25-20	27-29	27-25	15-12	118-112	2:37	300
9	14-Oct-2022	SXM	-	GRN	3-1	25-19	25-22	25-27	30-28		105-96	2:23	250

							Pool	В					
No	Date		Foor		Set		Result	per set (points)		Total	Duration	Spectatora
NO	Date		Feam	15	Sel	1	2	3	4	5	Points	Duration	Spectators
1	12-Oct-2022	EUX	-	ANT	0-3	6-25	8-25	23-25			37-75	1:11	
2	12-Oct-2022	LCA	-	IVB	3-0	25-18	25-17	25-18			75-53	1:27	
4	13-Oct-2022	ANT	-	IVB	2-3	25-23	26-28	25-16	19-25	12-15	107-107	2:26	150
5	13-Oct-2022	LCA	-	EUX	3-0	25-18	25-20	25-19			75-57	2:34	
7	14-Oct-2022	IVB	-	EUX	3-0	25-17	25-19	25-14			75-50	1:15	100
8	14-Oct-2022	ANT	-	LCA	0-3	18-25	19-25	15-25			52-75	1:23	150

Quarterfinals

No	Date		Toom		Set		Result	t per set (j	points)		Total	Duration	Spectators
NO	Dale		Teams		Sel	1	2	3	4	5	Points	Duration	Specialors
10	15-Oct-2022	IVB	-	GRN	3-0	25-23	25-15	25-15			75-53	1:15	30
11	15-Oct-2022	AGU	-	ANT	1-3	20-25	25-20	23-25	11-25		79-95	2:03	50

							Semifi	nals					
No	Date		Team	\$	Set		Result	per set (points)		Total	Duration	Spectators
No Date		loann	0	001	1	2	3	4	5	Points	Baration	opeolatore	
12	15-Oct-2022	SXM	-	IVB	1-3	15-25	19-25	25-17	23-25		82-92	1:59	300
13	15-Oct-2022	LCA	-	ANT	3-1	18-25	25-13	25-15	27-25		95-78	1:58	150

TEAM RANKING

Pool A

Bk	Codo	Team	Ма	atch	es	Pts		Res	sults	deta	ails			Se	ts		Points	
KK		Team	W	L	Т	F15	3-0	3-1	3-2	2-3	1-3	0-3	W	L	Ratio	W	L	Ratio
1	SXM	Sint Maarten	2	0	2	5	0	1	1	0	0	0	6	3	2.000	223	208	1.072
2	AGU	Anguilla	1	1	2	4	0	1	0	1	0	0	5	4	1.250	209	194	1.077
3	GRN	Grenada	0	2	2	0	0	0	0	0	2	0	2	6	0.333	172	202	0.851











P-4 Collated results & ranking Results as of 16 October 2022



Pool B

Rk Code	Team	Ma	atch	es	Dto		Res	sults	det	ails			Se	ts		Points	
RK Code	Team	W	L	Т	Pts	3-0	3-1	3-2	2-3	1-3	0-3	W	L	Ratio	W	L	Ratio
1 LCA	Saint Lucia	3	0	3	9	3	0	0	0	0	0	9	0	MAX	225	162	1.388
2 IVB	Virgin Islands, British	2	1	3	5	1	0	1	0	0	1	6	5	1.200	235	232	1.012
3 ANT	Antigua and Barbuda	1	2	3	4	1	0	0	1	0	1	5	6	0.833	234	219	1.068
4 EUX	Sint Eustatius	0	3	3	0	0	0	0	0	0	3	0	9	0.000	144	225	0.640











P-5 Players ranking by skills





Rk	No	Name	Pos.	Team	Attack	Block	Serve	Total
1	6	Pickering Shoranda	MB	IVB	53	18	13	84
2	7	Payne Sharon	OH	ANT	33	3	18	54
3	6	William Tyna	MB	LCA	26	12	15	53
4	9	Neptune Kerin	OH	LCA	37	2	12	51
5	3	Carr Kwansia	MB	ANT	31	11	8	50
6	11	Peters Nyota	MB	ANT	30	8	9	47
7	5	Alexander Henrietta	OH	IVB	31	7	7	45
8	14	Evans Chenoa Lucy	OP	LCA	27	3	13	43
9	5	Meulens Akilah	OP	SXM	33	1	8	42
10	11	Leveret Rikiesha	OH	AGU	20	1	17	38
11	1	Abente Angela	OH	SXM	23	1	10	34
12		Gumbs Janai	ОН	AGU	28	0	5	33
13	13	Louis Amalia Kirshnell	ОН	LCA	21	2	9	32
14	9	Hawkins Tyke	ОН	ANT	15	3	8	26
		Mitchell Keshanice	OH	GRN	20	2	4	26
16	12	JOHNSON NATALIE	MB	SXM	11	8	6	25
17	9	Orr Shakkina	OP	GRN	10	4	9	23
18		Martinez Yuderka	OH	ANT	7	1	14	22
	6	Gianchandani Aarti	MB	SXM	12	10	0	22
20	1	Woodley Ladonna	S	IVB	8	1	12	21
		Welch Lauren Latesha	OH	IVB	10	10	1	21
22		Mitchell Thornia	OH	GRN	10	1	6	17
23	1	Banks Khalidah	OP	AGU	13	0	3	16
20	4	Billy Jomelar	S	GRN	7	5	4	16
	11	Powell Makaila	ОН	IVB	10	1	5	16
		Emmanuel Yosherbel	MB	LCA	10	3	3	16
		Augustine Chesley	OH	SXM	14	1	1	16
28		Leveret Richardson Ludiane	MB	AGU	8	3	4	15
20		Hook Sjahrisia	OH	EUX	9	0	6	15
		James Geralda	OH	SXM	13	1	1	15
31		Naihla Schmidt	OP	EUX	10	0	4	14
32		Liburd Connie	S	AGU	1	3	9	13
33		Clarke Jillmar	MB	GRN	6	2	1	9
34		Nelson Tavia	MB	AGU	3	3	2	8
0.		Spanner Elshe	MB	EUX	6	1	1	8
		Faucher Mondesir Skye	S	LCA	3	0	5	8
	2	Richards Melissa	S	SXM	3	0	5	8
38		Creese Amadona	OP	IVB	3	3	1	7
00		Fahie Shauligua	OH	IVB	1	2	4	7
40		Regis Rayana Dana	MB	ANT	2	2	2	6
40		Edwards Harmony	S	ANT	2	1	3	6
	2	Lopes Melissa	MB	EUX	4	1	1	6
		Joseph-Pinder Victoria	S	SXM	4	0	2	6
44		Thomas Joelle	L	ANT	4	1	0	5
		Schmidt Shirley	MB	EUX	1	4	0	5
		Euson Denattra	MB	EUX	2	4	3	5
		Dominique Sienna	MB	GRN	2	2	1	5
		Phillip Clio Isabelle	OH	LCA	2	2	3	5
49		Rivers Myrna	OP	EUX	2 1	2	1	4
45		Phillip Racheal	MB	GRN	3	2	1	4
Toto		irnament	IVID	GNN	658	155	284	4 1,097
TOLD	1 100	ווומוווכוונ			000	100	204	1,097











P-5 Players ranking by skills





Т	im	it·	15	00	%۱
_		ιι.	10	.00	, ,,

Rk	No	Name	Pos.	Team	Attacks	Faults	Shots	Total Attempts	Succ. %
1	6	William Tyna	MB	LCA	26	9	28	63	41.27
2	6	Pickering Shoranda	MB	IVB	53	12	68	133	39.85
3	14	Evans Chenoa Lucy	OP	LCA	27	14	36	77	35.06
4	11	Peters Nyota	MB	ANT	30	14	49	93	32.26
5	9	Neptune Kerin	OH	LCA	37	11	67	115	32.17
6	5	Meulens Akilah	OP	SXM	33	18	52	103	32.04
7	5	Alexander Henrietta	OH	IVB	31	18	53	102	30.39
8	13	Louis Amalia Kirshnell	OH	LCA	21	17	32	70	30.00
9	8	Gumbs Janai	OH	AGU	28	16	50	94	29.79
10	3	Carr Kwansia	MB	ANT	31	10	64	105	29.52
Tota	l to	urnament			658	480	1,498	2,636	24.96



Rk	No	Name	Pos.	Team	Kill Blocks	Faults	Rebounds	Total Attempts	Avg. by set
1	6	Pickering Shoranda	MB	IVB	18	12	28	58	1.00
2	6	William Tyna	MB	LCA	12	9	24	45	0.92
3	6	Gianchandani Aarti	MB	SXM	10	6	19	35	0.77
4	12	JOHNSON NATALIE	MB	SXM	8	5	20	33	0.62
5	3	Carr Kwansia	MB	ANT	11	12	27	50	0.58
6	12	Welch Lauren Latesha	OH	IVB	10	10	21	41	0.56
7	4	Billy Jomelar	S	GRN	5	5	9	19	0.45
8	8	Schmidt Shirley	MB	EUX	4	1	3	8	0.44
9	11	Peters Nyota	MB	ANT	8	10	22	40	0.42
10	5	Alexander Henrietta	OH	IVB	7	3	8	18	0.39
Tota	l to	urnament			155	193	397	745	1.61



Rk	No	Name	Pos.	Team	Aces	Faults	Serve Hits	Total Attempts	Avg. by set
1	11	Leveret Rikiesha	OH	AGU	17	16	40	73	1.31
2	6	William Tyna	MB	LCA	15	11	36	62	1.15
3	14	Evans Chenoa Lucy	OP	LCA	13	10	29	52	1.00
4	7	Payne Sharon	OH	ANT	18	11	56	85	0.95
5	9	Neptune Kerin	OH	LCA	12	10	44	66	0.92
6	9	Orr Shakkina	OP	GRN	9	6	29	44	0.82
7	1	Abente Angela	OH	SXM	10	6	47	63	0.77
8	5	Martinez Yuderka	OH	ANT	14	8	33	55	0.74
9	6	Pickering Shoranda	MB	IVB	13	7	59	79	0.72
10	2	Liburd Connie	S	AGU	9	3	43	55	0.69
Tota	l toı	urnament			284	325	1,471	2,080	2.96







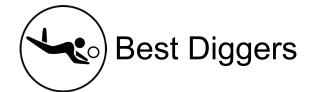




P-5 Players ranking by skills



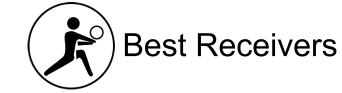
All matches



Rk	No	Name	Pos.	Team	Digs	Faults	Receptions	Total Attempts	Avg. by set
1	11	Leveret Rikiesha	OH	AGU	29	19	35	83	2.23
	11	Trotman Tivona	L	SXM	29	35	47	111	2.23
3	7	Noel Kashima	L	LCA	25	17	40	82	1.92
4	9	Neptune Kerin	OH	LCA	23	9	32	64	1.77
5	4	Simon Rosemarie	L	ANT	28	30	80	138	1.47
6	3	Jones Christelle	L	GRN	16	14	45	75	1.45
7	13	Louis Amalia Kirshnell	OH	LCA	16	5	24	45	1.23
8	6	Pickering Shoranda	MB	IVB	22	15	49	86	1.22
9	9	Naihla Schmidt	OP	EUX	10	13	24	47	1.11
	4	Richards Zoe	L	IVB	20	17	28	65	1.11
Tota	l toı	irnament			486	602	1,584	2,672	5.06



Rk	No	Name	Pos.	Team	Running Sets	Faults	Still Sets	Total Attempts	Avg. by set
1	13	Edwards Harmony	S	ANT	63	14	210	287	3.32
2	5	Faucher Mondesir Skye	S	LCA	42	10	139	191	3.23
3	2	Richards Melissa	S	SXM	32	22	192	246	2.46
4	1	Woodley Ladonna	S	IVB	39	17	228	284	2.17
5	4	Billy Jomelar	S	GRN	22	7	174	203	2.00
6	16	Wilson Cindy	S	LCA	25	7	69	101	1.92
7	2	Liburd Connie	S	AGU	24	8	221	253	1.85
8	5	Robins Antonya	S	EUX	14	6	62	82	1.56
9	11	Robins Zaskia	S	EUX	6	4	57	67	0.67
10	13	Joseph-Pinder Victoria	S	SXM	5	5	48	58	0.38
Tota	Total tournament			293	158	1,876	2,327	3.05	



Limit: 20.00%

Rk	No	Name	Pos.	Team	Excellents	Faults	Serve Receptions	Total Attempts	Eff. %
1	6	Pickering Shoranda	MB	IVB	31	6	24	61	40.98
2	7	Augustine Chesley	OH	SXM	26	5	23	54	38.89
3	7	Noel Kashima	L	LCA	40	10	38	88	34.09
4	4	Simon Rosemarie	L	ANT	51	11	56	118	33.90
5	11	Trotman Tivona	L	SXM	47	15	39	101	31.68
6	13	Louis Amalia Kirshnell	OH	LCA	22	5	37	64	26.56
7	1	Abente Angela	OH	SXM	23	8	27	58	25.86
8	7	Wrensford-Adams Shermin	L	AGU	23	6	61	90	18.89
9	3	Jones Christelle	L	GRN	17	9	42	68	11.76
10	4	Richards Zoe	L	IVB	28	18	45	91	10.99
Tota	otal tournament				567	255	918	1,740	17.93











P-5 Players ranking by skills





Rk	No	Name	Pos.	Team	Excellents	Faults	In Play	Total Attempts	Avg. by set
1	11	Trotman Tivona	L	SXM	76	50	86	212	5.85
2	7	Noel Kashima	L	LCA	65	27	78	170	5.00
3	4	Simon Rosemarie	L	ANT	79	41	136	256	4.16
4	3	Jones Christelle	L	GRN	33	23	87	143	3.00
5	4	Richards Zoe	L	IVB	48	35	73	156	2.67
6	7	Wrensford-Adams Shermin	L	AGU	34	27	94	155	2.62
7	15	Thomas Joelle	L	ANT	4	1	12	17	0.21
Tota	Fotal tournament				339	204	566	1,109	3.53











P-6 Teams ranking by skills



All matches



Rk	Team		Attack	Block	Serve	Total
1	ANT .	Antigua and Barbuda	128	32	62	222
2	LCA	Saint Lucia	131	22	61	214
3	IVB	Virgin Islands, British	118	43	44	205
4	SXM	Sint Maarten	113	22	35	170
5	AGU	Anguilla	73	11	40	124
6	GRN	Grenada	59	16	26	101
7	EUX	Sint Eustatius	36	9	16	61
Tota	l tournamer	nt	658	155	284	1,097



Limit: 15.00%

Rk	Team		Attacks	Faults	Shots	Total Attempts	Succ. %
1	LCA	Saint Lucia	131	60	189	380	34.47
2	SXM	Sint Maarten	113	74	206	393	28.75
3	IVB	Virgin Islands, British	118	74	239	431	27.38
4	ANT	Antigua and Barbuda	128	85	284	497	25.75
5	AGU	Anguilla	73	67	231	371	19.68
6	GRN	Grenada	59	74	211	344	17.15
7	EUX	Sint Eustatius	36	46	138	220	16.36
Tota	I tournam	nent	658	480	1,498	2,636	24.96



Rk	Team		Kill Blocks	Faults	Rebounds	Total Attempts	Avg. by set
1	IVB	Virgin Islands, British	43	35	76	154	2.39
2	LCA	Saint Lucia	22	29	62	113	1.69
	SXM	Sint Maarten	22	16	61	99	1.69
4	ANT	Antigua and Barbuda	32	42	91	165	1.68
5	GRN	Grenada	16	23	47	86	1.45
6	EUX	Sint Eustatius	9	19	22	50	1.00
7	AGU	Anguilla	11	29	38	78	0.85
Tota	l tourna	ment	155	193	397	745	1.61





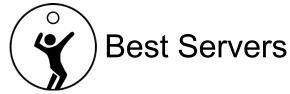






P-6 Teams ranking by skills





Rk	Team		Aces	Faults	Serve Hits	Total Attempts	Avg. by set
1	LCA	Saint Lucia	61	51	201	313	4.69
2	ANT	Antigua and Barbuda	62	66	280	408	3.26
3	AGU	Anguilla	40	43	205	288	3.08
4	SXM	Sint Maarten	35	44	222	301	2.69
5	IVB	Virgin Islands, British	44	53	297	394	2.44
6	GRN	Grenada	26	41	162	229	2.36
7	EUX	Sint Eustatius	16	27	104	147	1.78
Tota	I tournan	nent	284	325	1,471	2,080	2.96



Rk	Team		Digs	Faults	Receptions	Total Attempts	Avg. by set
1	LCA	Saint Lucia	81	50	203	334	6.23
2	SXM	Sint Maarten	73	93	225	391	5.62
3	AGU	Anguilla	69	99	231	399	5.31
4	ANT	Antigua and Barbuda	94	115	328	537	4.95
5	IVB	Virgin Islands, British	88	107	256	451	4.89
6	EUX	Sint Eustatius	38	61	126	225	4.22
7	GRN	Grenada	43	77	215	335	3.91
Tota	I tournan	nent	486	602	1,584	2,672	5.06



Rk	Team		Running Sets	Faults	Still Sets	Total Attempts	Avg. by set
1	LCA	Saint Lucia	68	20	246	334	5.23
2	ANT	Antigua and Barbuda	67	32	371	470	3.53
3	SXM	Sint Maarten	38	31	299	368	2.92
4	IVB	Virgin Islands, British	48	29	297	374	2.67
5	EUX	Sint Eustatius	23	15	152	190	2.56
6	GRN	Grenada	24	18	228	270	2.18
7	AGU	Anguilla	25	13	283	321	1.92
Tota	l tourna	ment	293	158	1,876	2,327	3.05











P-6 Teams ranking by skills





L	.im	it:	20.	.00	%

Rk	Team		Excellents	Faults	Serve Receptions	Total Attempts	Eff. %
1	LCA	Saint Lucia	88	20	98	206	33.01
2	SXM	Sint Maarten	106	33	110	249	29.32
3	ANT	Antigua and Barbuda	117	38	173	328	24.09
4	IVB	Virgin Islands, British	99	53	142	294	15.65
5	GRN	Grenada	58	33	145	236	10.59
6	AGU	Anguilla	56	32	151	239	10.04
7	EUX	Sint Eustatius	43	46	99	188	-1.60
Tota	I tournam	ent	567	255	918	1,740	17.93



Rk	Team		Excellents	Faults	In Play	Total Attempts	Avg. by set
1	SXM	Sint Maarten	76	50	86	212	5.85
2	LCA	Saint Lucia	65	27	78	170	5.00
3	ANT	Antigua and Barbuda	83	42	148	273	4.37
4	GRN	Grenada	33	23	87	143	3.00
5	IVB	Virgin Islands, British	48	35	73	156	2.67
6	AGU	Anguilla	34	27	94	155	2.62
Tota	I tournam	ient	339	204	566	1,109	3.53











BVI earns ECVA semifinal berth with straight sets win over Grenada



Phillipsburg, St. Maarten October 15, 2022. BVI poured in a workman like performance to continue on their Coach predicted path to the semifinal. In 75 minutes BVI had chalked up a quarterfinal victory with scores of 25-23, 25-15 and 25–15.

Coach of the winning team Stephen Payne was cautiously pleased. "The dynamics of the game showed that we eventually won but our game level in terms of execution is still not where I want it to be. However the girls fought

through and we came out with another W. Today our service and attack through the middle with Shoranda (Pickering) worked well for us." He noted.

Pickering the leading scorer by far had an opportunity to speak about her game. "I think that overall the team know that I play an important part of what we do. However, I need the five others on the court in order to execute. I am happy that we were able to win despite the average execution. At this point fatigue may be setting in but we have to want it more and that will see us through." She said

Coach of the Grenada team was disappointed but hopeful. "The opportunity for the gold medal match has eluded us but that's not going to stop us from giving our all in our remaining match which is for 5 and 6th place. We will go away, evaluate and come back stronger in the future." She promised

The scoresheet validated the coach's assessment as it showed that Middle Blocker Shoranda Pickering had 22 points -17 of them spikes. Captain Henrietta Alexander chipped in with 10 points of her own.

On the other side no one managed double figures in points with 8 points being the best contribution coming from opposite hitter Shakkina Orr.

Meanwhile BVI took pole position in the 3 key areas of the team scoresheet. 32-11 in attacks, 11 to 4 in blocks and 11 to 8 in Service Aces. They benefitted from 30 opponent's errors and gave up 21.

BVI will now meet St. Maarten in the semifinal while Grenada has been relegated to play for a plate position.



Antigua Barbuda books passage to Semi with win over Anguilla



Phillipsburg, St. Maarten October 15, 2022. Antigua and Barbuda went back to winning ways when they rolled pass Anguilla in quarterfinal action in the ECVA senior female competition.

Just after 2 hours Antigua was 3-1 winners (25-20, 20-25, 25-23 and 25-15) and in doing so booked a spot in the semifinals to play against St. Lucia.

Anguilla threatened for a moment but then the senior

players for Antigua took over particularly in the 4th and final set and gave themselves a chance for redemption.

Captain of the Antigua Barbuda team Ms Rosey Simon felt despite the win their passing was poor. "If you look at the stats you would see we only have very few attacks. You have to get that pass right in order to get a proper attack. Once we get back that on track we will be ok." She stated.

"We were confident that we would have defeated Anguilla but the quality of play is still below par. We can play better volleyball. We are still committing simply errors but fortunately it was a little less than our second and third game." Stated Coach Fritzroy Benjamin of Antigua and Barbuda.

His opposite number Omari Hamilton was visible upset. We just had some technical difficulties that we just could not do anything about at the time. It affected our rhythm and our mental focus and once the focus goes the game plan goes. We now have to wrap our heads around this reevaluate and come out and do our best in the match for 5th place." He stated

Captain leveret was upbeat despite the loss. "I would first of all congratulate my girls and urge them to be positive. We improved a lot in a number of areas but we still have some things to work on.in all we will encourage each other to get better." She said.

The scoresheet supported what Coach Benjamin was complaining about as more that 61 % of Anguilla's points came from errors. Anguilla on the other hand committed just under 50%.

Antigua Barbuda came out on top in every scoring category in Kills it was 32 to 23 in Blocks it was 6 to 3 and in Service points it was 11 to 5.

Middle Blocker Kwansia Carr of Antigua and Barbuda led all scorers with 18 points made up of 13 Spikes and 5 blocks. She got help from Outside Hitter Yuderka Martinez who had a sterling service game clocking 8 Aces.

For the losing side, both Outside Hitters captain Rikiesha Leveret and Janai Gumbs posted 10 points each.

Semifinal action is slated for later this evening with the St. Maarten taking on BVI and Antigua Barbuda versus St. Lucia.



BVI silences home crowd and defeat St. Maarten on route to finals



Phillipsburg, St. Maarten October 15, 2022. It was heart break for the home fans when they witnessed their home team (St. Maarten) lose 3-1 to BVI (25-15, 25-19, 17-25 and 25-23). The fans were hoping for a five setter after their team was down 2-0 and clawed their way back to win the third. They were even more optimistic when in the fourth set they slashed a big BVI lead to just 1 when BVI had set point. BVI persevered and won the point at the net that hushed the crowd.

Coach of the BVI team Stephen Payne gave his assessment of what happed. We went away from the game plan somewhat as a result of some miscommunication. However a win is a win and we are on our way to the finals. We came here and played game by game and point by point and we won't move away from that strategy." He intimated

His captain Henrietta Alexander was gleeful. "When we came here we were ranked 7th in the ECVA with an underdog label. We have not competed for several years and so some people counted us out. However we came here to upset some people and that exactly what we did, now we will be playing for gold." She Beamed.

Coach Dimitri Beauperthuy was upbeat despite the loss. "Tonight we came up short but the girls poured in a tremendous effort after a slow start. I feel proud to know that we gave everything we had and the opponents just got the better of us on the day." He said.

Captain of the home team Akila Meulens enjoyed the experience. "It was exciting as we dug a whole but was coming out of it. If we had that same energy from the start things might have been different but that behind us now and all we can do is to refocus to try to win the bronze and that exactly what's on my mind now". She said

Once again Middle Blocker Shoranda Pickering from the BVI garnered the game high poins-19. That was made up of 12 Kills and 5 Aces along with 2 blocks. She got some help from Captain Alexander with 9 points.

St. Marten's charge was led by Captain Meulens who grabbed 10 points. Meanwhile BVI benefitted from a high error count- 51(or 55%) while donating 35. The rest of the team scoresheet was even with Serves tied at 10 Blocks going the way of BVI 7-4 and while St. Maarten had the edge in Kills 32 to 25.

Antigua and St. Lucia will now play to decide the other finalist.



St. Lucia remains undefeated; puts away Antigua in 4 sets



Phillipsburg, St. Maarten October 15, 2022. St. Lucia booked their passage to the finals of the ECVA senior female competition with a 3-1 victory over archrivals Antigua and Barbuda. On the 2 hour mark the scores were (18-25, 25-13, 25-15, 27-25) in favour of St. Lucia. This meant that they remained undefeated in the tournament so far.

A well rounded attack was the main feature that led to victory for St. Lucia. Four players had scores of over 10. Kerin Neptune 14, Chenoa Evans 13, Tyna William 13 and Amalia Louis 10. On the other hand, Sharon Payne and Tyke

Hawkins had ten each for the losing side.

St. Lucia showed their dominance in Attack with a score of 33 to 20 as well as lead in Service points 17-4, Antigua however lead in blocks 10 to 5.

Coach of the St. Lucia team Kendall Challery was still not 100% pleased. "I noticed that Antigua came out on a mission they wanted to get to finals but we could not allow that. It took us a while to get going, pick up momentum and came out on top." He said

Fritzroy Benjamin Coach of the Antigua team walked us through the game. "The ladies played well they put up a fight. However there were still lapses in concentration, some transitional problems and we need to work more on fitness." He assessed.

Captain Rosemarie Simon consoled the coach by stating that they will take the bronze in their final game tomorrow