EASTERN CARIBBEAN VOLLEYBALL ASSOCIATION

2022 ECVA CHAMPIONSHIP

SENIOR WOMEN

OCTOBER 12, 2022





Go beyond your limits!



Competition Format and Match Schedule 2022 ECVA Senior Women's Championship

		GRO	UP-A								
No.	Date	Time		Tear	ms	Set		Result	t per set	(points)	
140.	Date			icui	113	301	1	2	3	4	5
3	12-Oct	21:00	GRN	vs	AGU	1-3	16-25	25-22	21-25	14-25	
6	13-Oct	22:00	SXM	vs	AGU						
9	14-Oct	22:00	SXM	vs	GRN						

		GRO	UP-B								
No.	Date	Time		Tear	nc	Set	Result per set (points)				
NO.	Date	IIIIe		ieai	115	361	1	2	3	4	5
1	12-Oct	17:00	EUX	vs	ANT	0-3	6-25	8-25	23-25		
2	12-Oct	19:00	LCA	VS	IVB	3-0	25-18	25-17	25-18		
4	13-Oct	18:00	ANT	vs	IVB						
5	13-Oct	20:00	LCA	vs	EUX						
7	14-Oct	18:00	IVB	vs	EUX						
8	14-Oct	20:00	ANT	vs	LCA						

	C	QUARTE	RFINALS	5							
No.	Date	Time		Tear	nc	Set		Resul	t per set	(points)	
NO.	Date	IIIIIE		icai	115	361	1	2	3	4	5
10	15-Oct	10:00	2nd B	vs	3rd A	0-0					
11	15-Oct	12:00	2nd A	vs	3rd B						

		SEMII	INALS								
No.	Data	Time		Toor	200	Set		Result	t per set	(points)	
NO.	Date	Illile		Tear	115	Set	1	2	3	4	5
12	15-Oct	20:00	1st A	vs	Wof M10* (or M11)	0-0					
13	15-Oct	22:00	1st B	vs	W of M10* (or M11)						

	FINAL	CLASSI	FICATIO	N 5/	6						
No.	Date	Time		Tear	ns	Set		Result	t per set	(points)	
	Date						1	2	3	4	5
14	16-Oct	16:00	Loser of M10	vs	Loser of M11	0-0					

		FIN	ALS								
No.	Date	Time		Tear	ns	Set		Resul	t per set	(points)	
	24.0						1	2	3	4	5
15	16-Oct	18:00	Loser	VC	Loser M13	0-0					
15	10-000	18.00	M12	VS	rosei ivits	0-0					
16	16-Oct	20:00	Winner		Winner M						
10	10-000	20:00	M12	VS	13						

^{*}NOTE1: For the Classification, Quarterfinal and Semifinal Rounds, according to the FIVB General Competition Regulations, it must be avoided that teams from the same group play each other.
*NOTE2: According to the established competition format and the FIVB General Regulations, for the *NOTE3: Loser of M14 = Loser of Match #14, etc.



P-2 Match result

Pool B



Match: 1 **Date:** 12/10/2022 Spectators:

City: Phillipsburg

LB Scott Sports Auditorium Hall:

Match duration: Start: 17:30 End: 18:41 Total: 1:11

Teams		Sets	1	2	3	4	5	Total
EUX		0	6	8	23			37
ANT		3	25	25	25			75
	Dur	ation:	0:17	0:21	0:27			1:05

Referees: 1st: Raymond Jacobs (SXM) 2nd: Shirlon Hunte (LCA)

	EUX - Si	nt	Eu	sta	tiu	S						
			Li	ne-ı	лр		ı	Poin	ts b	y se	ŧ	
No Name	Pos.	1	2	3	4	5	1	2	3	4	5	T.
1 St. Eustatuis (C)	ОН	3	2	3					1			1
2 Lopes	MB	1	6									
3 Spanner	MB		2	4					5			5
4 Sanchez	OP		6	5								
5 Robins	S			2								
6 St.Eustatius	OP	5	4									
7 Jennie	ОН	6										
8 St.Eustatius	MB	4	3					1				1
9 St.Eustatuis	OP	7	5	6			2	2				4
10 Euson	MB			1					3			3
11 St.Eustatius	S	2	1									

A	NI - Antig	ua	an	a E	sar	bu	aa					
			Li	ine-ເ	ıр		I	Poin	ts b	y se	t	
No Name	Pos.	1	2	3	4	5	1	2	3	4	5	T.
1 Joseph	MB			3								
2 Burke	S											
3 Carr	MB	2	3	2			3	3	1			7
4 Rosie (C) (L)	L	L	L									
5 Martinez	ОН	4					4					4
6 Edwards	OP		12	3					2			2
7 Payne	ОН	1	2	1			7	6	9			22
9 Hawkins	ОН		5	4				3	4			7
10 Regis	MB		6	5				3	1			4
11 Peters	MB	5					2					2
12 Browne	OP	3	4				1	1				2
13 Harmony	S	6	1	6				2				2
15 Thomas (L)	1			1								

Coach: Gordon Spanner Assistant: Prudencia Percy

Coach: Fitzroy Benjamin Assistant: Joseph Olsen

TEAMS AND PLAYERS PERFORMANCES

Won Points	Total Atts	No Name	Scoring Skills	Won Points	Total Atts	No Name
10	70	Total Team		26	75	Total Team
4	15	9 St.Eustatuis	Attack	12	26	7 Payne
3	7	3 Spanner	Allack	3	10	3 Carr
2	7	10 Euson		3	13	9 Hawkins
2	15	Total Team		3	12	Total Team
1	3	3 Spanner	Block	1	2	3 Carr
1	3	8 St.Eustatius	Block	1	4	6 Edwards
0	0	1 St. Eustatuis		1	3	10 Regis
2	37	Total Team		23	74	Total Team
1	6	3 Spanner	Serve	10	23	7 Payne
1	6	10 Euson	Serve	4	11	9 Hawkins
0	5	1 St. Eustatuis		3	8	3 Carr
22		Total Team	Opp. error	23		Total Team
37	122	Total Team	Total	75	161	Total Team
5	16	3 Spanner		22	49	7 Payne
4	21	9 St.Eustatuis	Best scorers	7	20	3 Carr
3	15	10 Euson	Dest scorers	7	25	9 Hawkins

■ Starting line-up with position Atts = Attempts

(C) = Captain

MB = Middle blocker

S = Setter

□Substitute with shirt number Opp. = Opponent

(L)/L = Libero

OP = Opposite

OH = Outside Hitter











P-2 Match result (in progress)

Pool B



Match: 2 Date: 12/10/2022 Spectators:

City: Phillipsburg

Hall: LB Scott Sports Auditorium

Match duration: Start: 19:25 End: 20:53 Total: 1:28

Teams		Sets	1	2	3	4	5	Total
LCA		3	25	25	25			75
IVB		0	18	17	18			53
	Dura	ation:	0:27	0:25	0:30			1:22

Referees: 1st: Rawle, Emroy Lee (ANT) 2nd: Monique Martis (EUX)

	LCA - S	Sai	nt	Luc	cia							
			L	ine-u	ıp		F	Poin	ts b	y se	et	
No Name	Pos.	1	2	3	4	5	1	2	3	4	5	т.
3 Evans	MB											
4 Phillip	ОН			13								
5 Skye	S			16					4			4
6 William	MB	4	3	4			2	5	4			11
7 Kashima (L)	L	L	L	L								
9 Neptune	ОН	3	2	3			3	1	4			8
10 Emmanuel	MB	1	6	1			2	4				6
13 Louis	ОН	6	5	6			4	2	1			7
14 Chenoa	OP	5	4	5			6	5	4			15
16 Wilson (C)	S	2	1	2			2					2
20 Noel	OP											

20 11001	01	
Coach:	Kendell Charlery	
Assistant.	Germain Flyin Rya	n

	IVB - Virgin	Isl	IVB - Virgin Islands, British												
			Li	ne-u	лр		ı	Poin	ts b	y se	t				
No Name	Pos.	1	2	3	4	5	1	2	3	4	5	T.			
1 Woodley	S	2	3	2			1	1	1			3			
2 Creese	OP	5	6	5			1					1			
4 Richards (L)	L	L	L	L											
5 Alexander (C)	ОН	1	2	1			2	3	1			6			
6 Pickering	MB	3	4	3			4	1	2			7			
9 Woods	OP														
10 Drigo	MB			6											
11 Powell	ОН	4		4					1			1			
12 Welch	ОН	6	1	2			1					1			
13 Fahie	ОН		5	5				1				1			

Coach: Stephen Payne
Assistant: Solomon Denfield

TEAMS AND PLAYERS PERFORMANCES

Won Points	Total Atts	No Name	Scoring Skills	Won Points	Total Atts	No Name
30	75	Total Team		10	59	Total Team
9	22	14 Chenoa	Attack	5	13	5 Alexander
7	19	9 Neptune	Attack	3	17	6 Pickering
6	15	13 Louis		1	10	1 Woodley
4	17	Total Team		4	19	Total Team
2	6	6 William	Block	3	9	6 Pickering
2	4	10 Emmanuel	DIOCK	1	4	12 Welch
0	0	3 Evans		0	2	1 Woodley
19	73	Total Team		6	54	Total Team
6	17	6 William	Serve	2	14	1 Woodley
6	18	14 Chenoa	Serve	1	7	5 Alexander
3	8	5 Skye		1	8	6 Pickering
22		Total Team	Opp. error	33		Total Team
75	165	Total Team	Total	53	132	Total Team
15	44	14 Chenoa		7	34	6 Pickering
11	33	6 William	Best scorers	6	23	5 Alexander
8	29	9 Neptune		3	26	1 Woodley

■ Starting line-up with position Atts = Attempts
□ Substitute with shirt number Opp. = Opponent

(C) = Captain (L) / L = Libero MB = Middle blocker

S = Setter

OP = Opposite OH = Outside Hitter











P-2 Match result

Pool A



Match: 3 Date: 12/10/2022 Spectators:

City: Phillipsburg

Hall: LB Scott Sports Auditorium

Match duration: Start: 21:39 End: 23:29 Total: 1:50

Teams	Sets	1	2	3	4	5	Total
GRN	1	16	25	21	14		76
AGU	3	25	22	25	25		97
	uration:	0:22	0:31	0:25	0:23		1:41

Referees: 1st: David Toussaint (DMA)

GRN - Grenada												
			Li	ne-	up		ı	Poin	ts b	y se	t	
No Name	Pos.	1	2	3	4	5	1	2	3	4	5	Τ.
1 Kaddi	MB	4			10							
2 Ezia	OP		5	4				1				1
3 Jones (L)	L	L	L	L	L							
4 Billy (C)	S	1	2	1	1		1	4	3	1		9
5 Sienna	MB			2					1			1
6 Clarke	MB	3	3	3	6		1		1	2		4
7 Mitchell	OH	2	1	5	5			4	2	4		10
9 Shakkina	OP	6	6	6	3		1	2	2			5
10 Thornia	ОН	5	4	2	2			3				3
11 Teasia	OP				4							
Coach:	STACIANN LAKE											

	AGU -	- A	ng	uill	а							
			Li	ne-ı	ıр		F	oin	ts b	y se	t	
No Name	Pos.	1	2	3	4	5	1	2	3	4	5	T.
1 Banks	OP	5	4	5	4			2	2			4
2 Liburd	S	2	1	2	1		1		1	7		9
3 Banks	MB				10							
4 Fleming	S											
5 Richardson	OP											
6 Richardson	MB	4	3	4	3		1	2	2	1		6
7 Wrensford-Adams (L)	L	L	L	L	L							
8 Gumbs	ОН	6	5	6	5		3	3	3	3		12
9 Adams	ОН											
10 Nelson	MB	1	6	1	6		3		1			4
11 Leveret (C)	ОН	3	2	3	2		4	1	6	2		13
Cooch: Omeri Hen	ailtan											

Coach: Omari Hamilton Assistant:

Assistant: BERNARD BARBARA

TEAMS AND PLAYERS PERFORMANCES

Won Points	Total Atts	No Name	Scoring Skills	Won Points	Total Atts	No Name
20	123	Total Team		26	125	Total Team
7	27	7 Mitchell	Attack	12	31	8 Gumbs
5	26	4 Billy	Attack	5	28	11 Leveret
2	13	6 Clarke		3	28	1 Banks
4	26	Total Team		4	22	Total Team
2	3	4 Billy	Block	2	5	6 Richardson
1	11	6 Clarke	Бюск	1	9	10 Nelson
1	4	7 Mitchell		1	1	11 Leveret
9	77	Total Team		18	96	Total Team
3	16	9 Shakkina	Serve	8	26	2 Liburd
2	11	4 Billy	Serve	7	24	11 Leveret
2	15	7 Mitchell		1	11	1 Banks
43		Total Team	Opp. error	49		Total Team
76	226	Total Team	Total	97	243	Total Team
10	46	7 Mitchell		13	53	11 Leveret
9	40	4 Billy	Best scorers	12	41	8 Gumbs
5	29	9 Shakkina	Dest scorers	9	38	2 Liburd

■ Starting line-up with position Atts = Attempts

(C) = Captain

MB = Middle blocker

S = Setter

□Substitute with shirt number Opp. = Opponent

(L)/L = Libero

OP = Opposite

OH = Outside Hitter











P-4 Collated results & ranking Results as of 13 October 2022



MATCHES RESULTS

Pool A

	No	Date		Toon	20	Set		Result	t per set (points)		Total	Duration	Spectators
	NO	Date		Team	15	Set	1	2	3	4	5	Points	Duration	Spectators
ſ	3	12-Oct-2022	GRN	-	AGU	1-3	16-25	25-22	21-25	14-25		76-97	1:11	

Pool B

No	Data		Toom		Cat		Resul	t per set (p	ooints)		Total	Duration	Chaotatara
NO	Date		Team	15	Set	1	2	3	4	5	Points	Duration	Spectators
1	12-Oct-2022	EUX	-	ANT	0-3	6-25	8-25	23-25			37-75	0:41	
2	12-Oct-2022	LCA	-	IVB	3-0	25-18	25-17	25-18			75-53	1:02	

TEAM RANKING

Pool A

DI	Codo	Team	Ma	atche	es	Pts		Res	sults	det	ails			Se	ts		Points	
KK	Code	Team	W	L	T	rıs	3-0	3-1	3-2	2-3	1-3	0-3	W	L	Ratio	W	L	Ratio
1	AGU	Anguilla	1	0	1	3	0	1	0	0	0	0	3	1	3.000	97	76	1.276
2	GRN	Grenada	0	1	1	0	0	0	0	0	1	0	1	3	0.333	76	97	0.783
3	SXM	Saint-Martin	0	0	0	0	0	0	0	0	0	0	0	0		0	0	

Pool B

DI	Code	Team	M	atch	ies	Pts		Res	sults	det	ails			Se	ts		Points	
ΚK	Code	Tealli	W	L	T	rıs	3-0	3-1	3-2	2-3	1-3	0-3	W	L	Ratio	W	L	Ratio
1	ANT	Antigua and Barbuda	1	0	1	3	1	0	0	0	0	0	3	0	MAX	75	37	2.027
2	LCA	Saint Lucia	1	0	1	3	1	0	0	0	0	0	3	0	MAX	75	53	1.415
3	IVB	Virgin Islands, British	0	1	1	0	0	0	0	0	0	1	0	3	0.000	53	75	0.706
4	EUX	Sint Eustatius	0	1	1	0	0	0	0	0	0	1	0	3	0.000	37	75	0.493











P-5 Players ranking by skills

All matches









Best Scorers

Rk	No	Name	Pos.	Team	Attack	Block	Serve	Total
1	7	Payne Sharon	OH	ANT	12	0	10	22
2	14	Evans Chenoa Lucy	OP	LCA	9	0	6	15
3	11	Leveret Rikiesha	OH	AGU	5	1	7	13
4	8	Gumbs Janai	OH	AGU	12	0	0	12
5	6	William Tyna	MB	LCA	3	2	6	11
6	7	Mitchell Keshanice	OH	GRN	7	1	2	10
7	2	Liburd Connie	S	AGU	1	0	8	9
	4	Billy Jomelar	S	GRN	5	2	2	9
9	9	Neptune Kerin	OH	LCA	7	0	1	8
10	3	Carr Kwansia	MB	ANT	3	1	3	7
	9	Hawkins Tyke	ОН	ANT	3	0	4	7
	6	Pickering Shoranda	MB	IVB	3	3	1	7
	13	Louis Amalia Kirshnell	ОН	LCA	6	0	1	7
14	6	Leveret Richardson Ludiane	MB	AGU	3	2	1	6
	5	Alexander Henrietta	ОН	IVB	5	0	1	6
	10	Emmanuel Yosherbel	MB	LCA	2	2	2	6
17	3	Spanner Elshe	MB	EUX	3	1	1	5
	9	Orr Shakkina	OP	GRN	2	0	3	5
19	1	Banks Khalidah	OP	AGU	3	0	1	4
	10	Nelson Tavia	МВ	AGU	2	1	1	4
	5	Martinez Yuderka	ОН	ANT	1	0	3	4
	10	Regis Rayana Dana	MB	ANT	2	1	1	4
	9	Naihla Schmidt	OP	EUX	4	0	0	4
	6	Clarke Jillmar	MB	GRN	2	1	1	4
	5	Faucher Mondesir Skye	S	LCA	1	0	3	4
26	10	•	MB	EUX	2	0	1	3
	10	Mitchell Thornia	ОН	GRN	2	0	1	3
	1	Woodley Ladonna	S	IVB	1	0	2	3
29	6	Edwards Zellene	OP	ANT	1	1	0	2
	11	Peters Nyota	MB	ANT	2	0	0	2
	12	Browne Nashea	OP	ANT	2	0	0	2
	13	Edwards Harmony	S	ANT	0	0	2	2
		Wilson Cindy	S	LCA	2	0	0	2
34	1	Hook Sjahrisia	ОН	EUX	1	0	0	1
	8	Schmidt Shirley	MB	EUX	0	1	0	1
	2	Paul Ezia	OP	GRN	1	0	0	1
	5	Dominique Sienna	MB	GRN	1	0	0	1
	2	Creese Amadona	OP	IVB	1	0	0	1
	11	Powell Makaila	ОН	IVB	0	0	1	1
	12	Welch Lauren Latesha	ОН	IVB	0	1	0	1
		Fahie Shauliqua	ОН	IVB	0	0	1	1
Tota		urnament			122	21	77	220











P-5 Players ranking by skills All matches





Best Attackers

Limit: 15.00%

Rk	No	Name	Pos.	Team	Attacks	Faults	Shots	Total Attempts	Succ.
1	7	Payne Sharon	OH	ANT	12	2	12	26	46.15
2	14	Evans Chenoa Lucy	OP	LCA	9	3	10	22	40.91
3	13	Louis Amalia Kirshnell	OH	LCA	6	3	6	15	40.00
4	8	Gumbs Janai	OH	AGU	12	4	15	31	38.71
5	5	Alexander Henrietta	OH	IVB	5	1	7	13	38.46
6	9	Neptune Kerin	OH	LCA	7	2	10	19	36.84
7	9	Naihla Schmidt	OP	EUX	4	2	9	15	26.67
8	7	Mitchell Keshanice	OH	GRN	7	6	14	27	25.93
9	9	Hawkins Tyke	OH	ANT	3	2	8	13	23.08
10	4	Billy Jomelar	S	GRN	5	3	18	26	19.23
Tota	tal tournament			•	122	90	315	527	23.15



Best Blockers

Rk	No	Name	Pos.	Team	Kill Blocks	Faults	Rebounds	Total Attempts	Avg. by set
1	6	Pickering Shoranda	MB	IVB	3	4	2	9	1.00
2	6	William Tyna	MB	LCA	2	2	2	6	0.67
	10	Emmanuel Yosherbel	MB	LCA	2	1	1	4	0.67
4	6	Leveret Richardson Ludiane	MB	AGU	2	1	2	5	0.50
	4	Billy Jomelar	S	GRN	2	0	1	3	0.50
6	3	Carr Kwansia	MB	ANT	1	0	1	2	0.33
	6	Edwards Zellene	OP	ANT	1	1	2	4	0.33
	10	Regis Rayana Dana	MB	ANT	1	2	0	3	0.33
	3	Spanner Elshe	MB	EUX	1	1	1	3	0.33
	8	Schmidt Shirley	MB	EUX	1	1	1	3	0.33
Tota	tal tournament				21	39	51	111	1.05



Best Servers

Rk	No	Name	Pos.	Team	Aces	Faults	Serve Hits	Total Attempts	Avg. by set
1	7	Payne Sharon	OH	ANT	10	2	11	23	3.33
2	2	Liburd Connie	S	AGU	8	2	16	26	2.00
	6	William Tyna	MB	LCA	6	4	7	17	2.00
	14	Evans Chenoa Lucy	OP	LCA	6	3	9	18	2.00
5	11	Leveret Rikiesha	OH	AGU	7	2	15	24	1.75
6	9	Hawkins Tyke	OH	ANT	4	1	6	11	1.33
7	3	Carr Kwansia	MB	ANT	3	2	3	8	1.00
	5	Martinez Yuderka	OH	ANT	3	0	6	9	1.00
	5	Faucher Mondesir Skye	S	LCA	3	1	4	8	1.00
10	10 9 Orr Shakkina OP GRN		3	3	10	16	0.75		
Tota	tal tournament				77	73	261	411	3.85





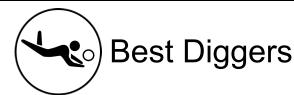






P-5 Players ranking by skills All matches





Rk	No	Name	Pos.	Team	Digs	Faults	Receptions	Total Attempts	Avg. by set
1	11	Leveret Rikiesha	OH	AGU	15	6	10	31	3.75
2	3	Jones Christelle	L	GRN	10	5	28	43	2.50
3	4	Simon Rosemarie	L	ANT	7	1	5	13	2.33
4	9	Hawkins Tyke	OH	ANT	6	1	3	10	2.00
	7	Noel Kashima	L	LCA	6	4	5	15	2.00
	13	Louis Amalia Kirshnell	OH	LCA	6	0	3	9	2.00
7	7	Payne Sharon	OH	ANT	4	1	9	14	1.33
	9	Naihla Schmidt	OP	EUX	4	5	12	21	1.33
9	1	Banks Khalidah	OP	AGU	4	3	9	16	1.00
	8	Gumbs Janai	ОН	AGU	4	6	21	31	1.00
Tota	tal tournament				103	93	294	490	5.15



Best Setters

Rk	No	Name	Pos.	Team	Running Sets	Faults	Still Sets	Total Attempts	Avg. by set
1	13	Edwards Harmony	S	ANT	26	2	35	63	8.67
2	16	Wilson Cindy	S	LCA	16	2	22	40	5.33
3	1	Woodley Ladonna	S	IVB	9	2	16	27	3.00
4	5	Robins Antonya	S	EUX	7	0	14	21	2.33
5	2	Liburd Connie	S	AGU	9	1	73	83	2.25
6	4	Billy Jomelar	S	GRN	6	4	62	72	1.50
7	11	Robins Zaskia	S	EUX	4	1	25	30	1.33
8	2	Creese Amadona	OP	IVB	2	2	4	8	0.67
9	15	Thomas Joelle	L	ANT	1	1	2	4	0.33
	9	Naihla Schmidt	OP	EUX	1	1	1	3	0.33
Tota	otal tournament				88	28	349	465	4.40



Best Receivers

Limit: 20.00%

Rk	No	Name	Pos.	Team	Excellents	Faults	Serve Receptions	Total Attempts	Eff. %
1	9	Neptune Kerin	OH	LCA	5	0	5	10	50.00
2	13	Louis Amalia Kirshnell	OH	LCA	5	1	3	9	44.44
3	7	Noel Kashima	L	LCA	10	1	11	22	40.91
4	11	Leveret Rikiesha	OH	AGU	7	3	6	16	25.00
	9	Hawkins Tyke	OH	ANT	3	0	9	12	25.00
6	7	Wrensford-Adams Shermin	L	AGU	5	0	16	21	23.81
7	6	Pickering Shoranda	MB	IVB	4	2	8	14	14.29
8	7	Mitchell Keshanice	OH	GRN	6	3	14	23	13.04
9	15	Thomas Joelle	L	ANT	2	1	5	8	12.50
10	10 8 Gumbs Janai OH AGU		6	5	11	22	4.55		
Tota	tal tournament				92	69	172	333	6.91











P-5 Players ranking by skills All matches







Best Liberos

Rk	No	Name	Pos.	Team	Excellents	Faults	In Play	Total Attempts	Avg. by set
1	7	Noel Kashima	L	LCA	16	5	16	37	5.33
2	4	Simon Rosemarie	L	ANT	11	1	6	18	3.67
3	3	Jones Christelle	L	GRN	14	12	40	66	3.50
4	4	Richards Zoe	L	IVB	10	7	13	30	3.33
5	7	Wrensford-Adams Shermin	L	AGU	7	2	30	39	1.75
6	15	Thomas Joelle	L	ANT	4	1	12	17	1.33
Tota	otal tournament				62	28	117	207	3.10











P-6 Teams ranking by skills









Best Scorers

Rk	Team	Attack	Block	Serve	Total
1	LCA Saint Lucia	30	4	19	53
2	ANT Antigua and Barbuda	26	3	23	52
3	AGU Anguilla	26	4	18	48
4	GRN Grenada	20	4	9	33
5	IVB Virgin Islands, British	10	4	6	20
6	EUX Sint Eustatius	10	2	2	14
Tota	al tournament		21	77	220



Best Attackers

Limit: 15.00%

Rk	Team		Attacks	Faults	Shots	Total Attempts	Succ. %
1	LCA	Saint Lucia	30	10	35	75	40.00
2	ANT	Antigua and Barbuda	26	11	38	75	34.67
3	AGU	Anguilla	26	21	78	125	20.80
4	IVB	Virgin Islands, British	10	9	40	59	16.95
5	GRN	Grenada	20	26	77	123	16.26
6	EUX	Sint Eustatius	10	13	47	70	14.29
Tota	otal tournament		122	90	315	527	23.15



Best Blockers

Rk	Team		Kill Blocks	Faults	Rebounds	Total Attempts	Avg. by set
1	IVB	Virgin Islands, British	4	9	6	19	1.33
	LCA	Saint Lucia	4	5	8	17	1.33
3	AGU	Anguilla	4	8	10	22	1.00
	ANT	Antigua and Barbuda	3	5	4	12	1.00
	GRN	Grenada	4	7	15	26	1.00
6	EUX	Sint Eustatius	2	5	8	15	0.67
Tota	l tournar	nent	21	39	51	111	1.05











P-6 Teams ranking by skills All matches

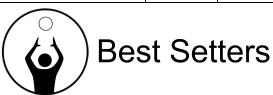




Rk	Team		Aces	Faults	Serve Hits	Total Attempts	Avg. by set
1	ANT	Antigua and Barbuda	23	11	40	74	7.67
2	LCA	Saint Lucia	19	17	37	73	6.33
3	AGU	Anguilla	18	15	63	96	4.50
4	GRN	Grenada	9	14	54	77	2.25
5	IVB	Virgin Islands, British	6	9	39	54	2.00
6	EUX	Sint Eustatius	2	7	28	37	0.67
Tota	Total tournament		77	73	261	411	3.85



Rk	Team		Digs	Faults	Receptions	Total Attempts	Avg. by set
1	ANT	Antigua and Barbuda	23	5	34	62	7.67
2	AGU	Anguilla	27	21	76	124	6.75
3	LCA	Saint Lucia	16	8	26	50	5.33
4	GRN	Grenada	18	19	95	132	4.50
5	EUX	Sint Eustatius	10	17	36	63	3.33
6	IVB	Virgin Islands, British	9	23	27	59	3.00
Tota	otal tournament		103	93	294	490	5.15



Rk	Team		Running Sets	Faults	Still Sets	Total Attempts	Avg. by set
1	ANT	Antigua and Barbuda	27	3	47	77	9.00
2	LCA	Saint Lucia	18	5	46	69	6.00
3	EUX	Sint Eustatius	13	3	49	65	4.33
	IVB	Virgin Islands, British	13	5	32	50	4.33
5	AGU	Anguilla	10	2	98	110	2.50
6	GRN	Grenada	7	10	77	94	1.75
Tota	Total tournament		88	28	349	465	4.40





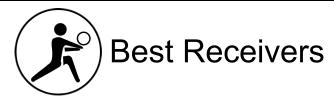






P-6 Teams ranking by skills All matches





Limit: 20.00%

Rk	Team		Excellents	Faults	Serve Receptions	Total Attempts	Eff. %
1	LCA	Saint Lucia	20	3	19	42	40.48
2	ANT	Antigua and Barbuda	12	1	17	30	36.67
3	AGU	Anguilla	19	8	36	63	17.46
4	IVB	Virgin Islands, British	16	17	22	55	-1.82
5	GRN	Grenada	14	17	50	81	-3.70
6	EUX	Sint Eustatius	11	23	28	62	-19.35
Tota	Total tournament		92	69	172	333	6.91



Rk	Team		Excellents	Faults	In Play	Total Attempts	Avg. by set
1	LCA	Saint Lucia	16	5	16	37	5.33
2	ANT	Antigua and Barbuda	15	2	18	35	5.00
3	GRN	Grenada	14	12	40	66	3.50
4	IVB	Virgin Islands, British	10	7	13	30	3.33
5	AGU	Anguilla	7	2	30	39	1.75
Tota	Total tournament		62	28	117	207	3.10











Antigua and Barbuda opens ECVA with victory over St. Eustatius



Phillipsburg St. Maarten October 12 2022.- Antigua and Barbuda recorded straight sets victory (25 - 625-8 and 25-23) over St. Eustatius in the opening encounter of the ECVA senior female completion when the tournament got underway earlier today.

Antigua Barbuda depended heavily on Sharon Payne with 21 points for their victory while middle Blocker Spanner had 5 points for the losers. Antigua & Barbuda led in attacks (25-10) but St. Eustatius had the advantage in Blocks (15-3) and Serves (37-24)

Both coaches cited early jitters that accounted for the performance.

Coach of the St. Eustatius team Gordon Spanner felt disappointed but encouraged by the overall effort.

"The team started off rather nervous and it showed in the score line in the first two set however we put up a much better effort in the third set. We intend to put up a much better fight in the coming games." he promised.

Coach Fitzroy Benjamin of Antigua wasn't perturb by the close margin of the third set. "We too started off nervous but the girls got quickly into their stride and stuck to the game plan. In the third se we rest all of our key player. Hence there isn't much to worry about the plan is on target. "He stated.



St. Lucia records victory over BVI in ECVA action



Phillipsburg, St. Maarten October 12, 2022. It took St. Lucia 1 hour and 27 minutes to defeat BVI in straight sets (25 -18, 25-17 and 25 -18) as ECVA action continued with match 2

St. Lucia dominated the score sheets in Attacks (30- 19) and Serves19-6 while Blocks were even at 4 all. St. Lucia's opposite Chenoa Evans led all scores on the night with 15 points while middle blocker Tyna William backed up with 11 points.

For BVI middle blocker Shoranda Pickering top scored with 7 points.

Coach of the BVI gave his version of what happened "The end result was not what we wanted but the players gave a good account of themselves in general. However there were a lot of unforced errors on our part particularly in the second and third set. We noted them and will correct them for our next game." He said

Kendall Challery of St. Lucia had a different view. "We started a bit nervous while getting accustomed to the conditions. I was concerned over the reception which could be a lot better but we go the victory which is the most important thing." He beamed.



Anguilla comes out on top in close encounter with Grenada



Phillipsburg, St. Maarten October 12, 2022. Anguilla got the better of Grenada in a four set match 3-1 (16 - 25. 25 – 22, 25 -21 and 25 - 14)

It was the closest match of opening night that first appeared to be a ding dong affair but Anguilla persevered for the victory.

Captain of the Anguilla team Rekiesha Leveret led all scorers with 13 points the vast majority being service aces while Outside Hitter for Grenada Thornia Mitchell led the Grenadian team with 10 points.

Anguilla controlled the team scoresheet as well outscoring Grenada 26—20 in Attacks, 18-9 in Serves while Blocks remain even at 4 each.

"I am not worried at our first defeat, this is just a small bump in the road. Probably the girls were tired and did not play to their true potential. We will fix this in our team meeting and will be ready for our next game". Said Staciann Lake Head Coach of the Grenada team.

Coach Omari Hamilton was elated. "After a shaky stake our team got composure and went into their stride and brought home the victory. I told you we came here to show up and standout." he beamed.

The next match in the ECVA senior Female competition features Antigua against BVI