EASTERN CARIBBEAN VOLLEYBALL ASSOCIATION

2022 ECVA CHAMPIONSHIP

SENIOR WOMEN





1

SAINT LUCIA

2 **V**

BRITISH VIRGIN ISLANDS

3

ANTIGUA & BARBUDA

4

SINT MAARTEN

5

GRENADA



ANGUILLA



SINT EUSTATIUS

INDIVIDUAL AWARDS



MVP

#9 KERIN NEPTUNE (LCA)



BEST SCORER

#6 SHORANDA PICKERING (IVB)



BEST SERVER

#9 KERIN NEPTUNE (LCA)



BEST DIGGER

#11 TIVONA TROTMAN (SXM)



BEST RECEIVER

#9 KERIN NEPTUNE (LCA)



OUTSIDE HITTER (OH 1)

#9 KERIN NEPTUNE (LCA)



OUTSIDE HITTER (OH 2)

#13 AMALIA LOUIS (LCA)



MIDDLE BLOCKER (MB 1)

#6 SHORANDA PICKERING (IVB)



MIDDLE BLOCKER (MB 2)

#6 TYNA WILLIAM (LCA)



SETTER #4 JOMELAR BILLY (GRN)



OPPOSITE

#14 CHENOA EVANS (LCA)



LIBERO

#11 TIVONA TROTMAN (SXM)





Go beyond your limits!



Competition Format and Match Schedule 2022 ECVA Senior Women's Championship

		GRO	UP-A								
No.	Date	Time		Tear	ms	Set		Result	t per set	(points)	
140.	Date	111110		GRN vs AGU			1	2	3	4	5
3	12-Oct	21:00	GRN	GRN vs AG		1-3	16-25	25-22	21-25	14-25	
6	13-Oct	22:00	SXM	SXM vs A		3-2	24-26	25-20	27-29	27-25	15-12
9	14-Oct	22:00	SXM				25-19	25-22	25-27	30-28	

		GRO	UP-B								
No.	Date	Time		Tear	ne	Set		Result	t per set	(points)	
NO.	Date	IIIIe		ieai	113	361	1	2	3	4	5
1	12-Oct	17:00	EUX				6-25	8-25	23-25		
2	12-Oct	19:00			3-0	25-18	25-17	25-18			
4	13-Oct	18:00	ANT	vs	IVB	2-3	25-23	26-28	25-16	19-25	12-15
5	13-Oct	20:00	LCA	vs	EUX	3-0	25-18	25-20	25-19		
7	14-Oct	18:00	IVB	vs	EUX	3-0	25-17	25-19	25-14		
8	14-Oct	20:00	ANT				18-25	19-25	15-25		

	C	QUARTE	RFINALS	5							
No.	Date	Time		Tear	ne	Set		Result	t per set	(points)	
NO.	Date	IIIIC		icai	113	361	1	2	3	4	5
10	15-Oct	10:00	IVB	vs	GRN	3-0	25-23	25-15	25-15		
11	15-Oct	12:00	AGU			1-3	20-25	25-20	23-25	11-25	

		SEMI	INALS								
No	Doto	Time		Toor		Cot		Result	t per set	(points)	
No.	Date	Time		Teams		Set	1	2	3	4	5
12	15-Oct	20:00	SXM	vs	IVB	1-3	15-25	19-25	25-17	23-25	
13	15-Oct	22:00	LCA	LCA vs ANT			18-25	25-13	25-15	27-25	

	FINAL	CLASSI	FICATIO	N 5/	6						
No.	Date	Time		Tear	ns	Set		Result	t per set	(points)	
	Dute			. ca.	5	301	1	2	3	4	5
14	16-Oct	16:00	GRN	vs	AGU	3-2	16-25	25-16	13-25	25-13	16-14

		FIN	ALS								
No.	Date	Time		Tean	ns	Set		Result	per set	(points)	
1101	Dute			Teams		301	1	2	3	4	5
15	16-Oct	18:00	SXM	vs	ANT	1-3	12-25	31-29	21-25	23-25	
16	16-Oct	20:00	IVB				17-25	10-25	13-25		

*NOTE1: For the Classification, Quarterfinal and Semifinal Rounds, according to the FIVB General Competition Regulations, it must be avoided that teams from the same group play each other.
*NOTE2: According to the established competition format and the FIVB General Regulations, for the *NOTE3: Loser of M14 = Loser of Match #14, etc.



P-2 Match result

Final 5-6 (Places 5 and 6)



City: Phillipsburg

Hall: LB Scott Sports Auditorium

Assistant: BERNARD BARBARA

Match duration: Start: 16:00 End: 18:01 Total: 2:01

Teams		Sets	1	2	3	4	5	Total
GRN		3	16	25	13	25	16	95
AGU		2	25	16	25	13	14	93
	Dura	ation:	0:22	0:22	0:23	0:23	0:17	1:47

Referees: 1st: Monique Martis (EUX) 2nd: Caldron Morton (IVB)

	GRN -	- G	rer	nad	a							
			L	ne-ı	лр		F	oin	ts b	y se	t	
No Name	Pos.	1	2	3	4	5	1	2	3	4	5	T.
1 Kaddi	MB	4	4	4	4	4	1	2			1	4
2 Ezia	OP			10								
3 Jones (L)	L	L	L	L	L	L						
4 Billy (C)	S	1	1	1	1	1	2			2	1	5
5 Sienna	MB				2	2				2	2	4
6 Clarke	MB	6	6	6	3	3	1	1		1	1	4
7 Mitchell	OH	5	5	5	5	5	1	1	3	4	1	10
9 Shakkina	OP	3	3	3	6	6	1	5		3	1	10
10 Thornia	OH	2	2	2			2	3	1			6
11 Teasia	OP											
Coach:	STACIANN LAKE	•										

		AGU -	A	ng	uill	а							
				Li	ne-ı	ıp		F	oin	ts b	y se	t	
No	Name	Pos.	1	2	3	4	5	1	2	3	4	5	T.
1	Banks	OP	4	5	4	5	4		1		1	2	4
2	Liburd	S	1	2	1	2	1	2		1	1	1	5
3	Banks	MB	6		6	6		1					1
4	Fleming	S											
5	Richardson	OP				1							
6	Richardson	MB	3	4	3	4	3	3	3		2	1	9
7	Wrensford-Adams (L)	L	L	L	L	L	L						
8	Gumbs	ОН	5	6	5	6	5		1	4	1	2	8
9	Adams	ОН	8			8							
10	Nelson	MB	6	1	6	1	6	1	2	1	1		5
11	Leveret (C)	ОН	2	3	2	3	2	2	1	3	3	2	11
Со	ach: Omari Har	nilton											

Coach: Omari Ha
Assistant:

TEAMS AND PLAYERS PERFORMANCES

Won Points	Total Atts	No Name	Scoring Skills	Won Points	Total Atts	No Name
32	138	Total Team		29	144	Total Team
10	37	7 Mitchell	Attack	8	33	11 Leveret
5	16	10 Thornia	Attack	7	37	8 Gumbs
4	27	1 Kaddi		5	18	2 Liburd
4	38	Total Team		7	34	Total Team
1	2	4 Billy	Block	4	11	6 Richardson
1	2	5 Sienna	Block	2	11	10 Nelson
1	10	6 Clarke		1	2	8 Gumbs
7	94	Total Team		7	93	Total Team
5	25	9 Shakkina	Comro	3	20	11 Leveret
1	13	6 Clarke	Serve	2	13	10 Nelson
1	7	10 Thornia		1	3	3 Banks
52		Total Team	Opp. error	50		Total Team
95	270	Total Team	Total	93	271	Total Team
10	54	7 Mitchell		11	55	11 Leveret
10	49	9 Shakkina	Best scorers	9	38	6 Richardson
6	24	10 Thornia		8	45	8 Gumbs

■ Starting line-up with position Atts = Attempts

(C) = Captain

MB = Middle blocker

S = Setter

□Substitute with shirt number Opp. = Opponent

(L)/L = Libero

OP = Opposite

OH = Outside Hitter











P-2 Match result

Final 3-4 (Places 3 and 4)



Match: 15 Date: 16/10/2022 Spectators:

City: Phillipsburg

Hall: LB Scott Sports Auditorium

Match duration: Start: 18:40 End: 21:03 Total: 2:23

Teams		Sets	1	2	3	4	5	Total
SXM		1	12	31	21	23		87
ANT		3	25	29	25	25		104
	Dur	ation:	0:21	0:52	0:30	0:31		2:14

Referees: 1st: David Toussaint (DMA) 2nd: Monique Martis (EUX)

	SXM - S	int	Ma	aar	ter	1						
			Li	ne-ı	ıр		F	Poin	ts b	y se	t	
No Name	Pos.	1	2	3	4	5	1	2	3	4	5	T.
1 Angela	ОН	12	2	2	3			2	3	3		8
2 Richards	S		1	1	2			1		1		2
4 Rhyanna	ОН	5										
5 Meulens (C)	OP		4	4	5			5				5
6 Aarti	MB	6	6	6	1		1		2	3		6
7 Augustine	ОН	4	5	5	6			1	2	4		7
8 LAUREN	OP	4										
9 Renisha (L)	L	L										
10 James	ОН			12	7				1			1
11 Tivona (L)	L	L	L	L	L							
12 NATALIE	MB	2	3	3	4		3	5	1	1		10
13 Victoria	S	1			2		1					1
14 Anne	MB	3	6	6			1					1

Coach: Dimitri Beauperthuy
Assistant: Jeffers Leonardo

AN	IT - Antig	ua	an	d E	Bar	bu	da					
			L	ine-u	ıр		F	Poin	ts b	y se	t	
No Name	Pos.	1	2	3	4	5	1	2	3	4	5	Т.
1 Joseph	MB											
2 Burke	S			1					1			1
3 Carr	MB	3	2	3	2		4	5	2	2		13
4 Rosie (C) (L)	L	L	L	L	L							
5 Martinez	ОН		1	7	4			1	1	2		4
6 Edwards (L)	OP											
7 Payne	ОН	2	3	2	1		7			3		10
9 Hawkins	ОН	5	4	5	3		1	1	3	1		6
10 Regis	MB											
11 Peters	MB	6	5	6	5		3	6	4	4		17
12 Browne	OP		3									
13 Harmony	S	1	6		6		1	2		1		4
15 Thomas	1	4	12	4	-			1				1

Coach: Fitzroy Benjamin **Assistant:** Joseph Olsen

TEAMS AND PLAYERS PERFORMANCES

Won Points	Total Atts	No Name	Scoring Skills	Won Points	Total Atts	No Name
24	106	Total Team		30	103	Total Team
7	33	7 Augustine	Attack	15	39	11 Peters
5	21	5 Meulens	Attack	5	20	3 Carr
5	10	12 NATALIE		4	17	7 Payne
8	41	Total Team		11	30	Total Team
5	15	6 Aarti	Block	6	14	3 Carr
2	10	12 NATALIE	DIOCK	2	7	11 Peters
1	4	14 Anne		1	2	2 Burke
9	86	Total Team		15	103	Total Team
4	22	1 Angela	Serve	6	26	7 Payne
3	15	12 NATALIE	Serve	3	12	9 Hawkins
1	9	2 Richards		3	14	13 Harmony
46		Total Team	Opp. error	48		Total Team
87	233	Total Team	Total	104	236	Total Team
10	35	12 NATALIE		17	57	11 Peters
8	45	1 Angela	Best scorers	13	52	3 Carr
7	43	7 Augustine	Dest scolers	10	43	7 Payne

■ Starting line-up with position Atts = Attempts ☐ Substitute with shirt number Opp. = Opponent

(C) = Captain (L) / L = Libero MB = Middle blocker

S = Setter

OP = Opposite OH = Outside Hitter











P-4 Collated results & ranking Results as of 16 October 2022



MATCHES RESULTS

Pool A

No	Data		Toom		Sat		Result	per set (points)		Total	Duration	Spectators
NO	Date		Геат	5	Set	1	2	3	4	5	Points	Duration	Specialors
3	12-Oct-2022	GRN	-	AGU	1-3	16-25	25-22	21-25	14-25		76-97	1:11	
6	13-Oct-2022	SXM	-	AGU	3-2	24-26	25-20	27-29	27-25	15-12	118-112	2:37	300
9	14-Oct-2022	SXM	-	GRN	3-1	25-19	25-22	25-27	30-28		105-96	2:23	250

Pool B

No	Date		Toom		Set		Result	per set (points)		Total	Duration	Spectatore
NO	Date		Team	5	Set	1	2	3	4	5	Points	Duration	Spectators
1	12-Oct-2022	EUX	-	ANT	0-3	6-25	8-25	23-25			37-75	1:11	
2	12-Oct-2022	LCA	-	IVB	3-0	25-18	25-17	25-18			75-53	1:27	
4	13-Oct-2022	ANT	-	IVB	2-3	25-23	26-28	25-16	19-25	12-15	107-107	2:26	150
5	13-Oct-2022	LCA	-	EUX	3-0	25-18	25-20	25-19			75-57	2:34	
7	14-Oct-2022	IVB	-	EUX	3-0	25-17	25-19	25-14			75-50	1:15	100
8	14-Oct-2022	ANT	-	LCA	0-3	18-25	19-25	15-25			52-75	1:23	150

Quarterfinals

No	Date		Toom		Set		Result	t per set (points)		Total	Duration	Spectators
NO	Date		Team	15	Set	1	2	3	4	5	Points	Duration	Specialors
10	15-Oct-2022	IVB	-	GRN	3-0	25-23	25-15	25-15			75-53	1:15	30
11	15-Oct-2022	AGU	-	ANT	1-3	20-25	25-20	23-25	11-25		79-95	2:03	50

Semifinals

	No	Date		Loam	10	Set		Result	t per set (points)		Total	Duration	Spectators
	NO	Date		Геаm	15	Set	1	2	3	4	5	Points	Duration	Specialors
Ī	12	15-Oct-2022	SXM	-	IVB	1-3	15-25	19-25	25-17	23-25		82-92	1:59	300
	13	15-Oct-2022	LCA	-	ANT	3-1	18-25	25-13	25-15	27-25		95-78	1:58	150

Final 5-6

No	Date		Toor	20	Set		Result	t per set (points)		Total	Duration	Spectators
NO	Date		Tear	115	Set	1	2	3	4	5	Points	Duration	Specialors
14	16-Oct-2022	GRN	-	AGU	3-2	16-25	25-16	13-25	25-13	16-14	95-93	2:01	74











P-4 Collated results & ranking Results as of 16 October 2022



Final 3-4

No	Date		Toom		Set		Result	t per set (points)		Total	Duration	Spectatore
NO	Date		Team	15	Set	1	2	3	4	5	Points	Duration	Spectators
15	16-Oct-2022	SXM	-	ANT	1-3	12-25	31-29	21-25	23-25		87-104	2:23	

Final 1-2

No	Date		Toom	10	Set		Result	t per set (_l	ooints)		Total	Duration	Spectators
NU	Date		Team	15	Set	1	2	3	4	5	Points	Duration	Specialors
16	16-Oct-2022	IVB	-	LCA	0-3	17-25	10-25	13-25			40-75	2:16	250

TEAM RANKING

Pool A

ы	Code	Team	Ma	atch	es	Dto		Res	sults	det	ails			Se	ts		Points	
K	Code	Team	W	L	Т	rıs	3-0	3-1	3-2	2-3	1-3	0-3	W	L	Ratio	W	L	Ratio
1	SXM	Sint Maarten	2	0	2	5	0	1	1	0	0	0	6	3	2.000	223	208	1.072
2	AGU	Anguilla	1	1	2	4	0	1	0	1	0	0	5	4	1.250	209	194	1.077
3	GRN	Grenada	0	2	2	0	0	0	0	0	2	0	2	6	0.333	172	202	0.851

Pool B

ы	Code	Toom	М	atch	es	Pts		Res	sults	det	ails			Se	ets		Points	
N	Code	Team	W	L	Т	rıs	3-0	3-1	3-2	2-3	1-3	0-3	W	L	Ratio	W	L	Ratio
1	LCA	Saint Lucia	3	0	3	9	3	0	0	0	0	0	9	0	MAX	225	162	1.388
2	IVB	Virgin Islands, British	2	1	3	5	1	0	1	0	0	1	6	5	1.200	235	232	1.012
3	ANT	Antigua and Barbuda	1	2	3	4	1	0	0	1	0	1	5	6	0.833	234	219	1.068
4	EUX	Sint Eustatius	0	3	3	0	0	0	0	0	0	3	0	9	0.000	144	225	0.640











P-5 Players ranking by skills

All matches









Best Scorers

Rk	No	Name	Pos.	Team	Attack	Block	Serve	Total
1	6	Pickering Shoranda	MB	IVB	54	21	13	88
2	9	Neptune Kerin	OH	LCA	46	3	19	68
3	7	Payne Sharon	OH	ANT	37	3	24	64
	11	Peters Nyota	MB	ANT	45	10	9	64
5	3	Carr Kwansia	MB	ANT	36	17	10	63
6		William Tyna	MB	LCA	29	15	16	60
7	5	Alexander Henrietta	ОН	IVB	34	8	8	50
8	11	Leveret Rikiesha	ОН	AGU	28	1	20	49
		Evans Chenoa Lucy	OP	LCA	32	4	13	49
10		Meulens Akilah	OP	SXM	38	1	8	47
11	13	Louis Amalia Kirshnell	ОН	LCA	30	2	13	45
12		Abente Angela	ОН	SXM	27	1	14	42
13		Gumbs Janai	OH	AGU	35	1	5	41
14		Mitchell Keshanice	ОН	GRN	30	2	4	36
15		JOHNSON NATALIE	MB	SXM	16	10	9	35
16		Orr Shakkina	OP	GRN	14	5	14	33
17		Hawkins Tyke	OH	ANT	17	4	11	32
18		Gianchandani Aarti	MB	SXM	13	15	0	28
19		Martinez Yuderka	OH	ANT	10	1	15	26
20		Leveret Richardson Ludiane	MB	AGU	12	7	5	24
21	-	Mitchell Thornia	OH	GRN	15	1	7	23
'	-	Woodley Ladonna	S	IVB	9	1	13	23
		Welch Lauren Latesha	ОН	IVB	10	10	3	23
		Augustine Chesley	OH	SXM	21	1	1	23
25		Billy Jomelar	S	GRN	11	6	4	21
26		Banks Khalidah	OP	AGU	17	0	3	20
27		Liburd Connie	S	AGU	6	3	9	18
		Powell Makaila	ОН	IVB	12	1	5	18
		Emmanuel Yosherbel	MB	LCA	12	3	3	18
30		James Geralda	OH	SXM	14	1	1	16
31		Hook Sjahrisia	OH	EUX	9	0	6	15
32		Naihla Schmidt	OP	EUX	10	0	4	14
33	-	Nelson Tavia	MB	AGU	4	5	4	13
00		Clarke Jillmar	MB	GRN	8	3	2	13
		Faucher Mondesir Skye	S	LCA	4	2	7	13
36		Edwards Harmony	S	ANT	3	1	6	10
00		Richards Melissa	S	SXM	4	0	6	10
38		Dominique Sienna	MB	GRN	5	3	1	9
39		Spanner Elshe	MB	EUX	6	1	1	8
00		Phillip Racheal	MB	GRN	7	0	1	8
41	2	Creese Amadona	OP	IVB	3	3	1	7
7'		Fahie Shauligua	OH	IVB	1	2	4	7
		Joseph-Pinder Victoria	S	SXM	4	0	3	7
44		Regis Rayana Dana	MB	ANT	2	2	2	6
44		Thomas Joelle	L	ANT	4	2	0	6
	-	Lopes Melissa	MB	EUX	4	1	1	6
47		Schmidt Shirley	MB	EUX	1	4	0	5
41		Euson Denattra	MB		2	0		5
				EUX	2	0	3	5
ΕO		Phillip Clio Isabelle	OH OP	LCA		-		
50 T atal		Rivers Myrna	UP	EUX	1	2	1	4 245
ιoτa	ι του	rnament			809	196	340	1,345











P-5 Players ranking by skills All matches





Best Attackers

Limit: 15.00%

Rk	No	Name	Pos.	Team	Attacks	Faults	Shots	Total Attempts	Succ.
1	6	William Tyna	MB	LCA	29	11	32	72	40.28
2	14	Evans Chenoa Lucy	OP	LCA	32	16	39	87	36.78
3	6	Pickering Shoranda	MB	IVB	54	17	79	150	36.00
4	9	Neptune Kerin	OH	LCA	46	13	72	131	35.11
5	13	Louis Amalia Kirshnell	ОН	LCA	30	19	37	86	34.88
6	11	Peters Nyota	MB	ANT	45	15	72	132	34.09
7	5	Meulens Akilah	OP	SXM	38	24	62	124	30.65
8	5	Alexander Henrietta	OH	IVB	34	21	61	116	29.31
9	3	Carr Kwansia	MB	ANT	36	13	76	125	28.80
10	1	Abente Angela	OH	SXM	27	21	53	101	26.73
Tota	tal tournament			·	809	596	1,844	3,249	24.90



Best Blockers

Rk	No	Name	Pos.	Team	Kill Blocks	Faults	Rebounds	Total Attempts	Avg. by set
1	6	Pickering Shoranda	MB	IVB	21	14	33	68	1.00
2	6	William Tyna	MB	LCA	15	9	28	52	0.94
3	6	Gianchandani Aarti	MB	SXM	15	9	26	50	0.88
4	3	Carr Kwansia	MB	ANT	17	15	32	64	0.74
5	12	JOHNSON NATALIE	MB	SXM	10	6	27	43	0.59
6	12	Welch Lauren Latesha	OH	IVB	10	11	24	45	0.48
7	8	Schmidt Shirley	MB	EUX	4	1	3	8	0.44
8	11	Peters Nyota	MB	ANT	10	11	26	47	0.43
9	6	Leveret Richardson Ludiane	MB	AGU	7	4	15	26	0.39
10	10 5 Alexander Henrietta OH IVB			IVB	8	4	10	22	0.38
Tota	tal tournament				196	234	502	932	1.63



Best Servers

Rk	No	Name	Pos.	Team	Aces	Faults	Serve Hits	Total Attempts	Avg. by set
1	9	Neptune Kerin	OH	LCA	19	10	61	90	1.19
2	11	Leveret Rikiesha	ОН	AGU	20	18	55	93	1.11
3	7	Payne Sharon	OH	ANT	24	12	75	111	1.04
4	6	William Tyna	MB	LCA	16	13	45	74	1.00
5	9	Orr Shakkina	OP	GRN	14	7	48	69	0.88
6	1	Abente Angela	OH	SXM	14	10	61	85	0.82
7	13	Louis Amalia Kirshnell	OH	LCA	13	8	29	50	0.81
	14	Evans Chenoa Lucy	OP	LCA	13	11	33	57	0.81
9	1	Hook Sjahrisia	OH	EUX	6	9	15	30	0.67
10	5	Martinez Yuderka	OH	ANT	15	8	40	63	0.65
Tota	otal tournament				340	391	1,839	2,570	2.83











P-5 Players ranking by skills All matches





Rk	No	Name	Pos.	Team	Digs	Faults	Receptions	Total Attempts	Avg. by set
1	11	Trotman Tivona	L	SXM	36	47	63	146	2.12
2	11	Leveret Rikiesha	OH	AGU	35	29	63	127	1.94
3	7	Noel Kashima	L	LCA	30	21	59	110	1.88
4	4	Simon Rosemarie	L	ANT	39	33	95	167	1.70
5	9	Neptune Kerin	OH	LCA	27	12	41	80	1.69
6	3	Jones Christelle	L	GRN	23	23	65	111	1.44
7	9	Hawkins Tyke	OH	ANT	29	16	46	91	1.26
8	9	Naihla Schmidt	OP	EUX	10	13	24	47	1.11
9	6	Pickering Shoranda	MB	IVB	22	17	57	96	1.05
10	13	Louis Amalia Kirshnell	ОН	LCA	16	8	31	55	1.00
Tota	otal tournament				589	764	2,105	3,458	4.91



Best Setters

Rk	No	Name	Pos.	Team	Running Sets	Faults	Still Sets	Total Attempts	Avg. by set
1	4	Billy Jomelar	S	GRN	51	14	246	311	3.19
2	5	Faucher Mondesir Skye	S	LCA	47	13	184	244	2.94
3	13	Edwards Harmony	S	ANT	67	25	271	363	2.91
4	2	Richards Melissa	S	SXM	38	23	237	298	2.24
5	2	Liburd Connie	S	AGU	37	14	315	366	2.06
6	1	Woodley Ladonna	S	IVB	41	18	264	323	1.95
7	16	Wilson Cindy	S	LCA	25	7	69	101	1.56
8	5	Robins Antonya	S	EUX	14	6	62	82	1.56
9	11	Robins Zaskia	S	EUX	6	4	57	67	0.67
10	13	Joseph-Pinder Victoria	S	SXM	7	5	74	86	0.41
Tota	otal tournament			·	362	200	2,324	2,886	3.02



Best Receivers

Limit: 20.00%

Rk	No	Name	Pos.	Team	Excellents	Faults	Serve Receptions	Total Attempts	Eff. %
1	9	Neptune Kerin	OH	LCA	29	5	18	52	46.15
2	4	Simon Rosemarie	L	ANT	61	11	75	147	34.01
3	11	Trotman Tivona	L	SXM	59	17	55	131	32.06
4	7	Noel Kashima	L	LCA	44	13	42	99	31.31
5	7	Augustine Chesley	OH	SXM	34	9	38	81	30.86
6	13	Louis Amalia Kirshnell	OH	LCA	27	5	40	72	30.56
7	1	Abente Angela	OH	SXM	26	9	34	69	24.64
8	3	Jones Christelle	L	GRN	26	10	55	91	17.58
9	7	Wrensford-Adams Shermin	L	AGU	30	9	85	124	16.94
10	8	Gumbs Janai	OH	AGU	21	10	45	76	14.47
Tota	al tournament			•	696	301	1,165	2,162	18.27











P-5 Players ranking by skills All matches







Best Liberos

Rk	No	Name	Pos.	Team	Excellents	Faults	In Play	Total Attempts	Avg. by set
1	11	Trotman Tivona	L	SXM	95	64	118	277	5.59
2	7	Noel Kashima	L	LCA	74	34	101	209	4.63
3	4	Simon Rosemarie	L	ANT	100	44	170	314	4.35
4	3	Jones Christelle	L	GRN	49	33	120	202	3.06
5	7	Wrensford-Adams Shermin	L	AGU	47	39	147	233	2.61
6	4	Richards Zoe	L	IVB	53	43	91	187	2.52
7	15	Thomas Joelle	L	ANT	4	1	12	17	0.17
N/A	9	Leblanc Renisha	L	SXM	0	1	0	1	
Tota	otal tournament				422	259	759	1,440	3.52











P-6 Teams ranking by skills









Best Scorers

Rk	Team		Attack	Block	Serve	Total
1	ANT	Antigua and Barbuda	158	43	77	278
2	LCA	Saint Lucia	160	29	75	264
3	IVB	Virgin Islands, British	125	47	48	220
4	SXM	Sint Maarten	137	30	44	211
5	AGU	Anguilla	102	18	47	167
6	GRN	Grenada	91	20	33	144
7	EUX	Sint Eustatius	36	9	16	61
Tota	l tourname	ent	809	196	340	1,345



Best Attackers

Limit: 15.00%

Rk	Team		Attacks	Faults	Shots	Total Attempts	Succ. %
1	LCA	Saint Lucia	160	71	212	443	36.12
2	SXM	Sint Maarten	137	97	265	499	27.45
3	ANT	Antigua and Barbuda	158	97	345	600	26.33
4	IVB	Virgin Islands, British	125	90	275	490	25.51
5	AGU	Anguilla	102	93	320	515	19.81
6	GRN	Grenada	91	102	289	482	18.88
7	EUX	Sint Eustatius	36	46	138	220	16.36
Tota	l tournam	ent	809	596	1,844	3,249	24.90



Best Blockers

Rk	Team		Kill Blocks	Faults	Rebounds	Total Attempts	Avg. by set
1	IVB	Virgin Islands, British	47	42	90	179	2.24
2	ANT	Antigua and Barbuda	43	48	104	195	1.87
3	LCA	Saint Lucia	29	31	72	132	1.81
4	SXM	Sint Maarten	30	26	84	140	1.76
5	GRN	Grenada	20	33	71	124	1.25
6	AGU	Anguilla	18	35	59	112	1.00
	EUX	Sint Eustatius	9	19	22	50	1.00
Tota	otal tournament		196	234	502	932	1.63









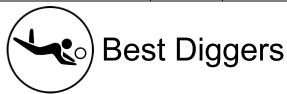


P-6 Teams ranking by skills All matches

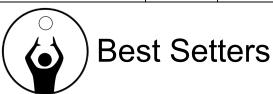




Rk	Team		Aces	Faults	Serve Hits	Total Attempts	Avg. by set
1	LCA	Saint Lucia	75	57	254	386	4.69
2	ANT	Antigua and Barbuda	77	84	350	511	3.35
3	AGU	Anguilla	47	52	282	381	2.61
4	SXM	Sint Maarten	44	61	282	387	2.59
5	IVB	Virgin Islands, British	48	60	327	435	2.29
6	GRN	Grenada	33	50	240	323	2.06
7	EUX	Sint Eustatius	16	27	104	147	1.78
Tota	l tournam	ent	340	391	1,839	2,570	2.83



Rk	Team		Digs	Faults	Receptions	Total Attempts	Avg. by set
1	LCA	Saint Lucia	90	62	256	408	5.63
2	ANT	Antigua and Barbuda	123	140	410	673	5.35
3	SXM	Sint Maarten	89	126	312	527	5.24
4	GRN	Grenada	76	108	338	522	4.75
5	AGU	Anguilla	83	132	364	579	4.61
6	IVB	Virgin Islands, British	90	135	299	524	4.29
7	EUX	Sint Eustatius	38	61	126	225	4.22
Tota	Total tournament		589	764	2,105	3,458	4.91



Rk	Team		Running Sets	Faults	Still Sets	Total Attempts	Avg. by set
1	LCA	Saint Lucia	73	23	294	390	4.56
2	GRN	Grenada	54	27	305	386	3.38
3	ANT	Antigua and Barbuda	77	46	451	574	3.35
4	SXM	Sint Maarten	46	37	383	466	2.71
5	EUX	Sint Eustatius	23	15	152	190	2.56
6	IVB	Virgin Islands, British	50	30	350	430	2.38
7	AGU	Anguilla	39	22	389	450	2.17
Tota	Total tournament		362	200	2,324	2,886	3.02





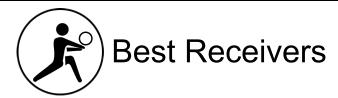






P-6 Teams ranking by skills All matches





Limit: 20.00%

Rk	Team		Excellents	Faults	Serve Receptions	Total Attempts	Eff. %
1	LCA	Saint Lucia	103	24	113	240	32.92
2	SXM	Sint Maarten	131	46	157	334	25.45
3	ANT	Antigua and Barbuda	139	44	214	397	23.93
4	GRN	Grenada	86	37	196	319	15.36
5	AGU	Anguilla	88	39	197	324	15.12
6	IVB	Virgin Islands, British	106	65	189	360	11.39
7	EUX	Sint Eustatius	43	46	99	188	-1.60
Tota	Total tournament		696	301	1,165	2,162	18.27



Rk	Team		Excellents	Faults	In Play	Total Attempts	Avg. by set
1	SXM	Sint Maarten	95	65	118	278	5.59
2	LCA	Saint Lucia	74	34	101	209	4.63
3	ANT	Antigua and Barbuda	104	45	182	331	4.52
4	GRN	Grenada	49	33	120	202	3.06
5	AGU	Anguilla	47	39	147	233	2.61
6	IVB	Virgin Islands, British	53	43	91	187	2.52
Tota	Total tournament		422	259	759	1,440	3.52











Bottom places settled as Grenada defeats Anguilla in a thrilling 5 setter



errors no advantage there again.

Phillipsburg, St. Maarten October 16, 2022. It was a match befitting of a final as both team scrabbled and rallied for very point they could muster. In doing so it took 5 sets to separate the two teams and finally determined 5th and 6th. When the dust settled Grenada won by a nose (16 -25, 25 -16, 13- 25 25 -13 and 16- 14) and took 5th place leaving Anguilla in 6th.

The scoresheet was testimony to the closeness of the game. In Kills Grenada led 32 to 29, In Blocks Anguilla led 7 to 4 while Service points were even at 7 all. Both teams gave up 54% in

Grenada was led by two players each contributing 10 points. Outside Hitter Mitchell had all her points coming from kills while Shakina had 5 Aces in her 10. Once again Anguilla was led by their captain in Leveret who got 11 points from her outside hitting position while Middle Blocker Richardson contributed 9 points

Coach of the Grenada team Staciann Lake was very satisfied as she focused on the present and the future of volleyball in Grenada. "Although we did not achieve the ultimate goal we are very pleased in the result tonight, it was our chance to let out everything and get a win in the bag. However we have to do much more to hone the raw talent that exists at home. We have to get back active volleyball, better scouting and some more professional coaching to put our team at a level that is able to compete successfully at this level." She noted.

Their captain and setter was jubilant. "It feels so good winning that game after urging my teammates to play basic volleyball- one serve one pass one set one kill and we did just that and won the game." She said in glee.

Omari Hamilton was also optimistic about the future of volleyball in his country.

"We put out our all on the court and it just did not come out in our favor but you saw that we played our hearts out. Now we have to go back home, revamp and do a lot more work taking care of our bodies and put in the time to train and get much better." He said.

Captain leveret concurred with her coach. "We have to go back and definitely made some changes. I will start with me and commit myself to practice, practice, and practice." She said.

The focus now shifts to the medal matches which involves Antigua and St. Maarten for third and BVI vs St. Lucia for gold.



Antigua edges St. Maarten to take bronze



Phillipsburg, St. Maarten October 16, 2022. A noisy partisan home crowd could not save their team defeat at the hands of the more experienced Antigua and Barbuda.

Although they pushed the opponents to the end in almost every game they came up short losing in 4 sets (25 -12,29-31, 25-21 and 25 -23)

A well rounded attack helped the Antiguan cause as Middle Blocker Peters posted 17 points Carr chipped in with 13 and Payne 10. On the other side, it was only

middle blocker Natalie who had double figures (10) for St. Maarten.

Antigua and Barbuda took control of the scoresheet leading 30 to 24 in attack, 11 to 8 in Blocks and 15 to 9 in Service points. Despite the win Antigua was guilty of committing too many errors. A total of 46 points of the 87 garnered by St. Maarten was attributed to errors.

This issue was not missed by coach Benjamin of Antigua. "We still have a problem with transition and we committed far too many errors particularly with our serve. We definitely can do better than this brand of volleyball displayed here. We will now look to the future to integrate the youths into our program." He said.

Captain Simon committed to assist with that drive. We can't just throw the youth in the deep like that we have to guide them and blend them in so as a more senior player I all for that. Having said that I must say that we are disappointed that we only got as far as the bronze medal match. From my assessment this is a tournament.

Coach ... was very upbeat in defeat. Although we lost to Antigua I am glad that the home crowd got a chance to see what we are building. In this squad, 6 players are still in High School and you saw how they fought out there, I am extremely proud of the effort and feel confident going for the future.

His captain Meulens was ecstatic. Actually this is one of the reasons I was delighted to lead the team because of the number of young players in the squad. This augers well for the future of volleyball in St. Maarten as well as the Caribbean. It was exciting playing with them. I had a blast and although we are somewhat disappointed that we did not win the bronze we know for sure that we improved our standings and standard and that's a win in my book." She concluded.



St. Lucia dominates BVI in ECVA female championship match



Phillipsburg, St. Maarten October 16, 2022. The St. Lucia team left the best game until last winning in straight sets over contenders BVI (25-17, 25-10 and 25-13). In doing so they retained the female championship title and remained undefeated throughout the tournament.

At the onset of the second set the St. Lucia team seemed to have switched gears to a different level and BVI had no answer. They literally had their way in all facets of the game. In attack, Louis 9, Neptune 9 and Chenoa 5

contributed the most to the overall tally of 29 points from kills. On the other hand, BVI could only manage 7 kills. St. Lucia also led at the net leading 7 to 4 in this category.

Service points were also in St. Lucia's favour 14 to 4. Altogether this was the "Lusha" pressure that BVI succumbed to. Eventually Neptune ended with the most individual points (17) on the night whereas BVI did not get their attack going and no one had double figures in points.

Coach of the BVI team Stephen Payne was gracious in defeat." The championship was all St. Lucia, they had their way and we could not find answers at the moment. However, the intension for us coming here was to medal and we have achieved that objective. I would like to say congratulations to the winners, they deserve it. We will now debrief and concentrate on future efforts." He said.

Kendall Challery coach of St. Lucia was overjoyed. "I am very happy that we got the job done the girls stuck to our game plan by thwarting their main attack once we did that we gained momentum on that and never looked back. Finally the girls start was playing the way we ought to. We have a tendency to drop our level but that did not happen tonight. So I feel very proud and I know the fans back home will be happy for us." He surmised.

The final positions at the end of the ECVA senior female competition are as follows:- 1 St. Lucia 2. BVI 3. Antigua Barbuda 4. St. Maarten 5. Grenada. 6. Anguilla 7. St. Eustatius.



St. Lucia bags majority of awards at ECVA female championship



Phillipsburg, St. Maarten October 16, 2022. When St. Lucia returns home from the ECVA championship their luggage will be overloaded with individual awards. Of the 12 awards St. Lucia copped seven and left the remaining five to be shared among the other countries.



The most prestigious award, that of the MVP went to Kerin Neptune. She played in the outside hitting position and was also judged the best in that category as well. The other outside hitting position went to Amalia Louis. Neptune was again featured as the best server as well as the best receiver to total four awards to take home. Two Middle Blocking awards were up for grabs and Tyna William took one. The final award for St. Lucia went to Chenoa Evans who was best opposite.

Shoranda Pickering picked up two awards for BVI. She was the best scorer as well as best middle blocker.

Tivona Trotman was the one to get two awards for St. Maarten. She was the best Libero and the best digger.

The remaining award went to Jomelar Billy of Grenada as the best setter.

The final team positions were

- 1. St. Lucia
- 2. BVI
- 3. Antigua
- 4. St. Maarten
- 5. Grenada
- 6. Anguilla
- 7. St. Eustatius

The next female competition is slated for 2025