EASTERN CARIBBEAN VOLLEVBALL ASSOCIATION 2022 ECVA CHANNEL ASSOCIATION CHANNEL ASSOCIATION CHANNEL ASSOCIATION SENIOR WOMEN



Competition Format and Match Schedule 2022 ECVA Senior Women's Championship

		GRO	UP-A								
No.	Date	Time		Теа	ns	Set		Result	t per set	(points)	
NO.	Date	mile		rea	115	300	1	2	3	4	5
3	12-Oct	21:00	GRN	vs	AGU	1-3	16-25	25-22	21-25	14-25	
6	13-Oct	22:00	SXM	vs	AGU	3-2	24-26	25-20	27-29	27-25	15-12
9	14-Oct	22:00	SXM	vs	GRN	3-1	25-19	25-22	25-27	30-28	

		GRO	UP-B								
No.	Date	Time		Tear	nc	Set		Result	t per set	(points)	
NO.	Date	mile		Tear	115	Jei	1	2	3	4	5
1	12-Oct	17:00	EUX	vs	ANT	0-3	6-25	8-25	23-25		
2	12-Oct	19:00	LCA	VS	IVB	3-0	25-18	25-17	25-18		
4	13-Oct	18:00	ANT	vs	IVB	2-3	25-23	26-28	25-16	19-25	12-15
5	13-Oct	20:00	LCA	vs	EUX	3-0	25-18	25-20	25-19		
7	14-Oct	18:00	IVB	vs	EUX	3-0	25-17	25-19	25-14		
8	14-Oct	20:00	ANT	vs	LCA	0-3	18-25	19-25	15-25		

	C	QUARTE	RFINALS	5							
No.	Date	Time		Tear	nc	Set		Resul	t per set	(points)	
NO.	Date	mile		Tear	113	Jei	1	2	3	4	5
10	15-Oct	10:00	IVB	vs	GRN	0-0					
11	15-Oct	12:00	AGU	vs	ANT						

		SEMI	INALS								
No.	Data	Time		Toor	-	Set		Result	t per set	(points)	
NO.	Date	nme		Tear	115	ડા	1	2	3	4	5
12	15-Oct	20:00	LCA	vs	Wof M10* (or M11)	0-0					
13	15-Oct	22:00	SXM	vs	W of M10* (or M11)						

	FINAL	CLASSI	FICATIO	N 5/	6						
No.	Date	Time		Tear	ns	Set		Result	t per set	(points)	
	Date	inne		i e ai	115	500	1	2	3	4	5
14	16-Oct	16:00	Loser of M10	vs	Loser of M11	0-0					

		FIN	ALS								
No.	Date	Time		Tean	ns	Set		Resul	t per set	(points)	
1101	Date	inne		i e ui	115	500	1	2	3	4	5
15	16-Oct	18:00	Loser		Loser M13	0-0					
15	10-000	18.00	M12	VS		0-0					
16	16-Oct	20:00	Winner	VC	Winner M						
10	10-000	20:00	M12	VS	13						

 *NOTE1: For the Classification, Quarterfinal and Semifinal Rounds, according to the FIVB General Competition Regulations, it must be avoided that teams from the same group play each other.
 *NOTE2: According to the established competition format and the FIVB General Regulations, for the *NOTE3: Loser of M14 = Loser of Match #14, etc.

	STERN CARIBBEAN VOLL 2022 CHAN ENIOR WOMEN		ISHI					DE VOL	ATION ATIONALE LEYBALL UNIFORM CO			8.
0	ENION WOMEN						Ľ	J- I	Couleur de l'u	niforme		
CITY: Ville:	Ph	illipsburg										
DATE: 1()/15/22	TIME: Heure:	00:00						/ Couleurs en seulement la c		ot)	
						EU	A	AN 🖛	LC/ -	IVB -	GRI -	AGL 🗕
POOL/PHASE: Groupe/Phase:		QF			1 2	Blue Red		Yellow White	Blue White	Blue Green	Red Green	White Blue
				200000	3	0		0	0	0	0	0
	MATCH SCHE Calendrier des								1-2 OR 3) (1-2 ou 3)			
DATE:	No. Match	Team Equipe	Team Equipe			1st CHOIC 1er Choix			2st Cł 2eme	IOICE Choix		DECISION n de la FIVB
		A	В		A		В		A	В	A	В
15/Oct/2022	10	IVB	GRN		BLUE		RED	~~~~~~~~~~~~~~~~~~~~~~~~~~~~~~~~~~~~~~~	GREEN	GREEN	BLUE	GREEN
15/Oct/2022	11	AGU	ANT		WHITE	E	'ELLO)W	BLUE	WHITE	BLUE	WHITE
				-								
				-								
				-								
												·
				-								
				-								
	· · · · · · · · · · · · · · · · · · ·						~~~~~					******

FIVB Official forms - O-1 - 21.07.2011 - FIVB © 2011 - version 18

SENIOR WOMEN	PIUNS		-2 Match re	esult								N			n fe d	
Match: 7	D	ate: 14/1	0/2022 S	pectators	s: 100		Teams		Sets	1	2	3	4		5	Tot
City: Pl	hillipsbu	rg					IVB		3	25	25	25				7
-		Sports Au	ıditorium				EUX		0	17	19	14				50
		•	8:00 End: 1	19 [.] 15 To	tal: 1.1	5		Dura	ation:	0:23	0:24	0:22	1			1:0
Referees:			(FSM) 2nd:				<u> </u>			0.20		0.22	<u> </u>			1
			Islands, Br						FI	IX - Si	nt Eus	tatius				
		- viigiii			. h f	_				JN - 01	1					
lo Name		Pos.	Line-up		sbyset 345	Т.	No Name			Pos.		ne-up 34	5 1	2 2	ts by 3	set 4 5
1 Woodley		S	333		3 4 5 3	Г. 5	1 Hook (<u>;)</u>			2 3	-	2	2 1	3 / 1	- 3
2 Creese				1	0	1	2 Lopes	5)		МВ			2	1	1	
4 Richards (I		L		I		· ·	3 Spanne	er.		MB		3			'	
5 Alexander	,		4 2 4	5 1	2	8	4 Sanche			OP	5			1		
6 Pickering	(0)				2	10	5 Robins	-		S	1 2					
9 Woods		OP					6 Rivers			OP	4 4	4	1		2	
0 Drigo		MB	1				7 Jennie			ОН	9			1		
1 Powell		ОН		2		2	8 S. Schr	nidt			6 1		3	1		
2 Welch		ОН	2 10 2		1	4	9 N. Schr	nidt		OP	56	5	3	2	3	
3 Fahie		OH	5 5	3	1	4	10 Euson			MB		6			2	
							11 Robins			S	5					
Coach: Assistant:	Stepher						Coach: Assista		lon Spa encia I				ľ			•
	1			MS AND) PLA		RS PER									
Won Points	Total Atts	No Nam	ne				oring ills	Wor Point		Total Atts	No Na	ame				
18	58	Total Tea	am					13		62	Total 1	eam				
8	15	6 Picke	•			Att	ack	5		9	-	Schmic	dt			
4	10	5 Alexa 12 Welc	ander					3		16	1 Ho					
<u>3</u> 5	5 17	Total Tea			_			2		6 14	2 Lo Total 1					
2	2	13 Fahie					.	3		4		Schmic	dt			
1	1	2 Cree				Ble	ock	2		4	6 Ri					
1	8	6 Picke						0		0		ok				
11	73	Total Tea						7		52	Total 1					
4 4	19 12	1 Woo 5 Alexa				Se	rve	3		10 3	9 N. 10 Eu	Schmic	זנ			
4 1	12	6 Picke						2		3 9		ok				
41	12	Total Tea				Opp.	error	25		5	Total 1					
75	148	Total Tea					otal	50		128	Total 1					
10	35	6 Picke	ering					8		20	9 N	Schmic	dt			
8	23	5 Alexa			В	est s	corers	4		25	1 Ho					
5	29	1 Woo						4		9		Schmic	11			

 \Box Substitute with shirt number Opp. = Opponent (L) / L = Libero

I

OP = Opposite

OH = Outside Hitter









Hall: LB So Match duration Referees: 1st Referees: 1st Do Name 1 Joseph 2 Burke 3 Carr 4 Rosie (C) (L) 5 Martinez 6 Edwards 7 Payne 9 Hawkins 10 Regis 11 Peters 12 Browne 13 Harmony 15 Thomas (L)	ipsbur Scott S t ion: st: Dav		09: 2n	22 nd: R da	Tot a	nond J	асо т. 2	Teams ANT LCA bs (SXM) bs (SXM) No Name 3 Evans 4 Phillip 5 Skye 6 William)	Sets 0 3 ation: L	1 18 25 0:25 СА - \$ Роз. МВ ОН	12	3 15 25 0:23 .ucia .ucia .ucia .ucia .ucia .ucia .ucia .ucia .ucia .ucia .ucia		Point 2	5 ts by 3 1 2	5 7 1:	_
Hall: LB So Match duration Referees: 1st Contemporation A Description Contemporat	Scott S ti on: st: Dav	ports Auditorium Start: 19:59 End: fid Toussaint (DMA) rid Toussaint (DMA) I 2 3 4 MB S 9 6 MB S 9 6 MB Line-up Pos. 1 2 3 4 MB S 9 6 MB L L L OH 3 5 4 OH 13 3 OH 1 2 1 OH 3 4 6 MB 2	2n rbu	da Po 1 2	aym ints k 2 3 1 1 1	nond J	асо т. 2	LCA bs (SXM) No Name 3 Evans 4 Phillip 5 Skye)	3 ation:	25 0:25 CA - \$ Pos. MB	25 0:27 Saint L Lir 1 2	25 0:23 .ucia ne-up 3 4 5 10			3	1 set	75
Match duration Referees: 1st No Name 1 Joseph 2 Burke 3 Carr 4 Rosie (C) (L) 5 Martinez 6 Edwards 7 Payne 9 Hawkins 10 Regis 11 Peters 12 Browne 13 Harmony 15 Thomas (L)	t ion: st: Dav	Start: 19:59 End: rid Toussaint (DMA) Pos. 1 2 3 4 MB S 9 6 6 MB 4 3 2 2 CH 3 5 4 3 2 OH 3 4 6 4 5 4 5 MB 2 1 2 1 5 4 5 6 6 MB 2 1 2 1 1 2 1 <th1< th=""> <th1< th=""> <th< td=""><td>2n rbu</td><td>da Po 1 2</td><td>aym ints k 2 3 1 1 1</td><td>nond J</td><td>асо т. 2</td><td>bs (SXM) No Name 3 Evans 4 Phillip 5 Skye</td><td>)</td><td>ation:</td><td>0:25 -CA - \$ Pos. MB</td><td>0:27 Saint L Lir 1 2</td><td>0:23 .ucia ne-up 3 4 5 10</td><td></td><td></td><td>3</td><td>1: set</td><td>:15</td></th<></th1<></th1<>	2n rbu	da Po 1 2	aym ints k 2 3 1 1 1	nond J	асо т. 2	bs (SXM) No Name 3 Evans 4 Phillip 5 Skye)	ation:	0:25 -CA - \$ Pos. MB	0:27 Saint L Lir 1 2	0:23 .ucia ne-up 3 4 5 10			3	1: set	:15
Referees: 1st No Name 1 Joseph 2 Burke 3 Carr 4 Rosie (C) (L) 5 Martinez 6 Edwards 7 Payne 9 Hawkins 10 Regis 11 Peters 12 Browne 13 Harmony 15 Thomas (L)	st: Dav	rid Toussaint (DMA) - Antigua and Bar - Antigua and Bar - Ine-up Pos. 1 2 3 4 MB S 9 6 MB 4 3 2 L L L OH 3 5 4 OP 13 3 OH 1 2 1 OH 3 4 6 MB 2	2n rbu	da Po 1 2	aym ints k 2 3 1 1 1	nond J	асо т. 2	bs (SXM) No Name 3 Evans 4 Phillip 5 Skye)		0:25 -CA - \$ Pos. MB	0:27 Saint L Lir 1 2	0:23 .ucia ne-up 3 4 5 10			3	1: set	:15
No Name 1 Joseph 2 Burke 3 Carr 4 Rosie (C) (L) 5 Martinez 6 Edwards 7 Payne 9 Hawkins 10 Regis 11 Peters 12 Browne 13 Harmony 15 Thomas (L)		Y Line-up Pos. 1 2 3 4 MB 9 6 4 3 2 MB 4 3 2 1	rbu	da 1 2 3 2	iints k 2 3 1 1	oy set	T . 2	No Name 3 Evans 4 Phillip 5 Skye		L	Pos. MB	Lir 1 2	ne-up 3 4 5			3		_
1 Joseph 2 Burke 3 Carr 4 Rosie (C) (L) 5 Martinez 6 Edwards 7 Payne 9 Hawkins 10 Regis 11 Peters 12 Browne 13 Harmony 15 Thomas (L)	ANT	Pos. 1 2 3 4 MB		Po 1 2 3 2	2 3 1 1 1	-	2	3 Evans 4 Phillip 5 Skye		L	Pos. MB	Lir 1 2	ne-up 3 4 5			3		_
1 Joseph 2 Burke 3 Carr 4 Rosie (C) (L) 5 Martinez 6 Edwards 7 Payne 9 Hawkins 10 Regis 11 Peters 12 Browne 13 Harmony 15 Thomas (L)		Pos. 1 2 3 4 MB 9 6 MB 4 3 2 MB 4 3 2 L L L L OH 3 5 4 OP 13 3 OH 1 2 1 OH 3 4 6 MB 2	5	1	2 3 1 1 1	-	2	3 Evans 4 Phillip 5 Skye			MB	12	3 4 5			3		_
1 Joseph 2 Burke 3 Carr 4 Rosie (C) (L) 5 Martinez 6 Edwards 7 Payne 9 Hawkins 10 Regis 11 Peters 12 Browne 13 Harmony 15 Thomas (L)		MB S 9 6 MB 4 3 2 L L L L OH 3 5 4 OP 13 3 OH 1 2 1 OH 3 4 6 MB 2	5	3	1 1	4 5	2	3 Evans 4 Phillip 5 Skye			MB] [10	1	2	1	45	_
2 Burke 3 Carr 4 Rosie (C) (L) 5 Martinez 6 Edwards 7 Payne 9 Hawkins 10 Regis 11 Peters 12 Browne 13 Harmony 15 Thomas (L)		S 9 6 MB 4 3 2 L L L L OH 3 5 4 OP 13 3 OH 1 2 1 OH 3 4 6 MB 2 1 1		3	1			4 Phillip 5 Skye				-						T.
 3 Carr 4 Rosie (C) (L) 5 Martinez 6 Edwards 7 Payne 9 Hawkins 10 Regis 11 Peters 12 Browne 13 Harmony 15 Thomas (L) 		MB 4 3 2 L L L L OH 3 5 4 OP 13 3 OH 1 2 1 OH 3 4 6 MB 2		3	1			5 Skye			OH	I T	12			2		
 4 Rosie (C) (L) 5 Martinez 6 Edwards 7 Payne 9 Hawkins 10 Regis 11 Peters 12 Browne 13 Harmony 15 Thomas (L) 		L L L L OH 3 5 4 OP 13 3 OH 1 2 1 OH 3 4 6 MB 2		3	1								15					:
5 Martinez 6 Edwards 7 Payne 9 Hawkins 10 Regis 11 Peters 12 Browne 13 Harmony 15 Thomas (L)		OH 3 5 4 OP 13 3 OH 1 2 1 OH 3 4 6 MB 2 1		3 2			4	6 William			S	16			1	1		2
6 Edwards 7 Payne 9 Hawkins 10 Regis 11 Peters 12 Browne 13 Harmony 15 Thomas (L)		OP 13 3 OH 1 2 1 OH 3 4 6 MB 2		3 2							MB		4	4	5	2		1
7 Payne 9 Hawkins 10 Regis 11 Peters 12 Browne 13 Harmony 15 Thomas (L)		OH 1 2 1 OH 3 4 6 MB 2		3 2	1		1	7 Kashim	. ,		L		L			•		
9 Hawkins 10 Regis 11 Peters 12 Browne 13 Harmony 15 Thomas (L)		OH 3 4 6 MB 2			22		1 7	9 Neptur 10 Emmai				2 3 6 1	3	3 4	4 1	8		1
10 Regis 11 Peters 12 Browne 13 Harmony 15 Thomas (L)		MB 2			2 2		1	13 Louis	luei			5 6		4	4	5		1
11 Peters 12 Browne 13 Harmony 15 Thomas (L)				1			1	14 Cheno	а			4 5		5		1		
13 Harmony 15 Thomas (L)					1		6	16 Wilson			S	1 2		Ũ	•	•		1
15 Thomas (L)		OP		-			-	20 Noel	(-)		OP							
		S 6 1			1		1											
Coach: Eit-		L																
	•	enjamin						Coach:		dell Ch								
Assistant: Jos	oseph (Assista				an						
-	Total	No Name					Sco	ring	Wo	n i	Total	No Na	ame					
	Atts						Sk	ills	Poin		Atts							
7 2	63 23	Total Team 7 Payne					_		3 7 10		87 24	9 Ne	eam eptune					
1	9	3 Carr					Att	ack		5	13	6 Wi						
1	3	5 Martinez							6	3	15	13 Lo	uis					
	42	Total Team								6	22	Total T						
2 1	11 14	11 Peters 3 Carr					Ble	ock		3	8 2	6 Wi 9 Ne	iliam ptune					
1	4	6 Edwards								1	7		nmanuel					
	54	Total Team							10		73	Total T	eam					
4	12	7 Payne					Se	rve		4	17 12	9 Ne 13 Lo	ptune					
3 1	11 4	11 Peters 10 Regis								3	13 13	6 Wi						
32		Total Team						error	22	2		Total T	eam					
52 1	159	Total Team					Тс	tal	7	5	182	Total T	eam					
	38	7 Payne							15		43		ptune					
6 2	34 31	11 Peters 3 Carr				Be	est s	corers	1 ⁻ 1(34 29	6 Wi 13 Lo						









SENIOR WOMEN	PIONS	P-2 Match res	sult	t											N	D aybal			E C dera	
Match: 9	D	ate: 14/10/2022 Sp	bec	ta	toi	rs:	25	50		Teams	Se	ets	1	2	3	4		5		Tot
	hillipsbu	•								SXM		3	25	25	25	30	<u>۱</u>	-		10
-	-	Sports Auditorium								GRN			19	22	27	28				96
		•	~ ~		-			~ ~	_			-								
Match du	iration:	Start: 22:00 End: 0	0:2	23	10	Dta	al: 4	2:23	3	L	Duratio	on:	0:26	0:28	0:34	0:4	0			2:1
Referees	: 1st: Ra	wle, Emroy Lee (ANT)	2	nd	: N	lor	niq	ue I	Mar	is (EUX)										
		SXM - Sint Maarten											GRN ·	Gren	ada					
		Line-up		Ρ	oin	ts b	y se	et						Li	ne-up		Poir	nts b	y se	t
No Name			-	1	2	3	4	5	Т.	No Name			Pos.	12	34	5 1	2	3	4	5
1 Angela		OH 5 7 2 3		3	1	2	6		12	1 Kaddi				5 4		1	2			
2 Richards		S 1 2 1 2		1	1		1		3	2 Ezia			OP		5					
4 Rhyanna		OH 3 6		1					1	3 Jones (L)			L		LL					
5 Meulens (C)	OP <u>4</u> 5 4 5		4	2	4	5		15	4 Billy (C)			S	2 1		2	2	1	1	
6 Aarti		MB 6 1 6 1		1	3	1	2		7	5 Sienna			MB		5 5			2		
7 Augustine	•	OH 2 3 1 10		2		2	1		5	6 Clarke			MB	6 6		1		1	1	
8 LAUREN		OP 5								7 Mitchell			OH			3	4	1	3	
9 Renisha (L)									9 Shakkina				3 3		1	2	5	2	
10 James		OH 4 5 6				1			1	10 Thornia			OH	4 2	4 4	2	1	4	3	
11 Tivona (L))									11 Teasia			OP							
12 NATALIE		MB 4 3 4			1	1	1		3											
13 Victoria		S 2				2			2											
14 Anne Coach:	Dimitri F	MB 666							니	Coach:	STACIA		IAKE							
Assistant										Assistant:				ARA						
		TEAN	IS	A	N	D	PL	_A`	YE	RS PERFC	RMA	NC	ES							
Won	Total Atts	No Name][•	Won Points		Total Atts	No N	ame					
Points							$\left \right $				28		136	Total 1						
Points 29	117	Total Team					11			11		1	39	7 Mi 10 Th	tchell					
Points 29 12	33	5 Meulens							Att	ack	9			10 11						
Points 29 12 8	33 25	5 Meulens 1 Angela							Att	ack	6		24 16							
Points 29 12 8 4	33 25 23	5 Meulens 1 Angela 7 Augustine							Att	ack	6 5		16	9 Sł	nakkina					
Points 29 12 8 4 9	33 25	5 Meulens 1 Angela									6 5 8			9 Sł Total 1	nakkina Feam					
Points 29 12 8 4	33 25 23 43	5 Meulens 1 Angela 7 Augustine Total Team 6 Aarti 12 NATALIE								ack	6 5		16 33	9 Sh Total 1 9 Sh 4 Bi	nakkina Feam nakkina Ily					
Points 29 12 8 4 9 5 2 1	33 25 23 43 16 9 3	5 Meulens 1 Angela 7 Augustine Total Team 6 Aarti 12 NATALIE 1 Angela									6 5 8 3 2 1		16 33 7 10 3	9 Sh Total 9 Sh 4 Bi 5 Si	nakkina Feam nakkina Ily enna					
Points 29 12 8 4 9 5 2 1 1 1 1 1 1 1 1 1 1 1 1 1 1 1 1 1 1	33 25 23 43 16 9 3 101	5 Meulens 1 Angela 7 Augustine Total Team 6 Aarti 12 NATALIE 1 Angela Total Team									6 5 8 3 2 1 9		16 33 7 10 3 97	9 Sh Total 1 9 Sh 4 Bi 5 Si Total 1	nakkina Feam nakkina Ily enna Feam					
Points 29 12 8 4 9 5 2 1 11 3	33 25 23 43 16 9 3 101 21	5 Meulens 1 Angela 7 Augustine Total Team 6 Aarti 12 NATALIE 1 Angela Total Team 1 Angela							Blo		6 5 8 3 2 1 9 3		16 33 7 10 3 97 19	9 Sh Total 9 Sh 4 Bi 5 Si Total 10 Th	nakkina Feam nakkina Ily enna Feam nornia					
Points 29 12 8 4 9 5 2 1 11 3 3 3	33 25 23 16 9 3 101 21 17	5 Meulens 1 Angela 7 Augustine Total Team 6 Aarti 12 NATALIE 1 Angela Total Team 1 Angela 2 Richards							Blo	ock	6 5 8 3 2 1 9 3 2		16 33 7 10 3 97 19 20	9 Sh Total 9 Sh 4 Bi 5 Si Total 10 Th 4 Bi	nakkina Feam nakkina Ily enna Feam nornia Ily					
Points 29 12 8 4 9 5 2 1 11 3	33 25 23 43 16 9 3 101 21	5 Meulens 1 Angela 7 Augustine Total Team 6 Aarti 12 NATALIE 1 Angela Total Team 1 Angela							Blo	ock	6 5 8 3 2 1 9 3		16 33 7 10 3 97 19	9 Sh Total 9 Sh 4 Bi 5 Si Total 10 Th 4 Bi	nakkina Feam nakkina Ily enna Feam nornia Ily nakkina					
Points 29 12 8 4 9 5 2 1 11 3 3 3 3	33 25 23 16 9 3 101 21 17	5 Meulens 1 Angela 7 Augustine Total Team 6 Aarti 12 NATALIE 1 Angela Total Team 1 Angela 2 Richards 5 Meulens						C	Blo Se Opp.	ock	6 5 8 3 2 1 9 3 2 2		16 33 7 10 3 97 19 20	9 Sh Total 9 Sh 4 Bi 5 Si Total 10 Th 4 Bi 9 Sh	nakkina Feam nakkina Ily enna Feam nornia Ily nakkina Feam					
Points 29 12 8 4 9 5 2 1 11 3 3 3 56 105	33 25 23 16 9 3 101 21 17 12 261	 5 Meulens 1 Angela 7 Augustine Total Team 6 Aarti 12 NATALIE 1 Angela Total Team 1 Angela 2 Richards 5 Meulens Total Team Total Team Total Team 							Blo Se Opp.	ock rve error	6 5 8 3 2 1 9 3 2 2 2 51 96		16 33 7 10 3 97 19 20 16 266	9 SH Total 9 SH 4 Bi 5 Si Total 10 Th 4 Bi 9 SH Total Total	nakkina Team nakkina Ily enna feam nornia Ily nakkina Team					
Points 29 12 8 4 9 5 2 1 11 3 3 3 3 56	33 25 23 16 9 3 101 21 17 12	5 Meulens 1 Angela 7 Augustine Total Team 6 Aarti 12 NATALIE 1 Angela Total Team 1 Angela 2 Richards 5 Meulens Total Team							Ble Se Dpp. To	ock rve error	6 5 8 3 2 1 9 3 2 2 51		16 33 7 10 3 97 19 20 16	9 Sh Total 1 9 Sh 4 Bi 5 Si Total 1 10 Th 4 Bi 9 Sh Total 1 Total 1 7 Mi	nakkina Feam nakkina Ily enna Feam nornia Ily nakkina Feam					











P-4 Collated results & ranking Results as of 15 October 2022



MATCHES RESULTS

							Pool	Α					
No	Date		Toom		Set		Result	per set (points)		Total	Duration	Spectators
NO	Dale		Team	5	Sel	1	2	3	4	5	Points	Duration	Specialors
3	12-Oct-2022	GRN	-	AGU	1-3	16-25	25-22	21-25	14-25		76-97	1:11	
6	13-Oct-2022	SXM	-	AGU	3-2	24-26	25-20	27-29	27-25	15-12	118-112	2:37	300
9	14-Oct-2022	SXM	-	GRN	3-1	25-19	25-22	25-27	30-28		105-96	2:23	250

							Pool	В					
No	Dete	-			Set		Result	t per set (points)		Total	Duration	Spectatora
No	Date		Feam	15	Set	1	2	3	4	5	Points	Duration	Spectators
1	12-Oct-2022	EUX	-	ANT	0-3	6-25	8-25	23-25			37-75	1:11	
2	12-Oct-2022	LCA	-	IVB	3-0	25-18	25-17	25-18			75-53	1:27	
4	13-Oct-2022	ANT	-	IVB	2-3	25-23	26-28	25-16	19-25	12-15	107-107	2:26	150
5	13-Oct-2022	LCA	-	EUX	3-0	25-18	25-20	25-19			75-57	2:34	
7	14-Oct-2022	IVB	-	EUX	3-0	25-17	25-19	25-14			75-50	1:15	100
8	14-Oct-2022	ANT	-	LCA	0-3	18-25	19-25	15-25			52-75	1:23	150

TEAM RANKING

Pool A

Bk	Code	Toom	Ма	atch	es	Pts		Res	sults	s det	ails			Se	ts	Points		
KK	Coue	Team	W	L	Т	F15	3-0	3-1	3-2	2-3	1-3	0-3	W	L	Ratio	W	L	Ratio
1	SXM	Sint Maarten	2	0	2	5	0	1	1	0	0	0	6	3	2.000	223	208	1.072
2	AGU	Anguilla	1	1	2	4	0	1	0	1	0	0	5	4	1.250	209	194	1.077
3	GRN	Grenada	0	2	2	0	0	0	0	0	2	0	2	6	0.333	172	202	0.851

Pool B	
--------	--

DL	Codo	Team	Matches						Res	sults	det	ails			Se	ets	Points		
Γ.N	Coue	Tealli	V	V	L	Т	Pts	3-0	3-1	3-2	2-3	1-3	0-3	W	L	Ratio	W	L	Ratio
1	LCA	Saint Lucia	:	3	0	3	9	3	0	0	0	0	0	9	0	MAX	225	162	1.388
2	IVB	Virgin Islands, British	2	2	1	3	5	1	0	1	0	0	1	6	5	1.200	235	232	1.012
3	ANT	Antigua and Barbuda		1	2	3	4	1	0	0	1	0	1	5	6	0.833	234	219	1.068
4	EUX	Sint Eustatius	()	3	3	0	0	0	0	0	0	3	0	9	0.000	144	225	0.640













P-5 Players ranking by skills





Rk	No	Name	Pos.	Team	Attack	Block	Serve	Total
1		Pickering Shoranda	MB	IVB	24	14	5	43
2	6	William Tyna	MB	LCA	19	8	13	40
3	7	Payne Sharon	OH	ANT	22	2	14	38
4	9	Neptune Kerin	OH	LCA	27	2	8	37
5	11	Peters Nyota	MB	ANT	21	6	8	35
6	14	Evans Chenoa Lucy	OP	LCA	18	3	9	30
7	5	Meulens Akilah	OP	SXM	23	0	6	29
8	11	Leveret Rikiesha	OH	AGU	11	1	16	28
9	3	Carr Kwansia	MB	ANT	16	4	7	27
	1	Abente Angela	ОН	SXM	20	1	6	27
11	5	Alexander Henrietta	OH	IVB	20	1	5	26
12	8	Gumbs Janai	ОН	AGU	20	0	3	23
13	13	Louis Amalia Kirshnell	ОH	LCA	16	1	5	22
14	7	Mitchell Keshanice	ОН	GRN	16	2	3	21
15		JOHNSON NATALIE	MB	SXM	7	7	6	20
16		Hook Sjahrisia	OH	EUX	9	0	6	15
	4	Billy Jomelar	S	GRN	7	4	4	15
	9	Orr Shakkina	OP	GRN	7	3	5	15
	6	Gianchandani Aarti	MB	SXM	7	8	0	15
	10	James Geralda	OH	SXM	13	1	1	15
21	6	Leveret Richardson Ludiane	MB	AGU	7	3	4	14
- ·	-	Naihla Schmidt	OP	EUX	10	0	4	14
	10	Emmanuel Yosherbel	MB	LCA	8	3	3	14
24	-	Mitchell Thornia	OH	GRN	8	1	4	13
25	-	Liburd Connie	S	AGU	1	2	9	12
20		Hawkins Tyke	он	ANT	5	0	7	12
		Woodley Ladonna	S	IVB	4	1	7	12
		Welch Lauren Latesha	он	IVB	6	6	0	12
29	1	Banks Khalidah	OP	AGU	9	0	2	11
25		Martinez Yuderka	OH	ANT	5	0	6	11
31		Augustine Chesley	ОН	SXM	7	1	1	9
32		Spanner Elshe	MB	EUX	6	1	1	8
33		Clarke Jillmar	MB	GRN	5	1	1	7
00	11	Powell Makaila	OH	IVB	4	0	3	7
		Faucher Mondesir Skye	S	LCA	3	0	4	7
36		Edwards Harmony	s	ANT	2	1	3	6
50		Lopes Melissa	MB	EUX	4	1	1	6
38		Nelson Tavia	MB	AGU	2	2	1	5
50		Regis Rayana Dana	MB	ANT	2	1	2	5
		Schmidt Shirley	MB	EUX	1	4	0	5
		Euson Denattra	MB	EUX	2	0	3	5
		Fahie Shauliqua	OH	IVB	2 1	2	2	5
		Richards Melissa	S	SXM	1	0	4	5
44		Rivers Myrna	OP	EUX	1	2	4	4
44 45		Edwards Zellene	OP	ANT	1	2	0	4
+5	-	Phillip Racheal	MB	GRN	2	2	1	3
		Dominique Sienna	MB	GRN	2	1	0	
		Creese Amadona	OP	IVB			0	3
					2	1 0	1	3
		Phillip Clio Isabelle	OH S	LCA	2 2	-	1	3 3
Tata		Wilson Cindy	5	LCA		0	-	
rota	ιτου	irnament			450	105	208	763











P-5 Players ranking by skills





	••		~ ~	~ ~ /
Im	nt.	15	()()	1%

Rk	No	Name	Pos.	Team	Attacks	Faults	Shots	Total Attempts	Succ. %
1	6	William Tyna	MB	LCA	19	6	17	42	45.24
2	11	Peters Nyota	MB	ANT	21	6	26	53	39.62
3	9	Neptune Kerin	OH	LCA	27	7	39	73	36.99
4	1	Abente Angela	OH	SXM	20	8	28	56	35.71
5	6	Pickering Shoranda	MB	IVB	24	8	37	69	34.78
6	5	Meulens Akilah	OP	SXM	23	13	32	68	33.82
7	13	Louis Amalia Kirshnell	OH	LCA	16	11	21	48	33.33
8	5	Alexander Henrietta	OH	IVB	20	9	32	61	32.79
9	14	Evans Chenoa Lucy	OP	LCA	18	12	26	56	32.14
10	8	Gumbs Janai	ОН	AGU	20	10	36	66	30.30
Tota	al tournament				450	325	1,003	1,778	25.31



Rk	No	Name	Pos.	Team	Kill Blocks	Faults	Rebounds	Total Attempts	Avg. by set
1	6	Pickering Shoranda	MB	IVB	14	9	18	41	1.27
2	6	William Tyna	MB	LCA	8	4	12	24	0.89
	6	Gianchandani Aarti	MB	SXM	8	2	14	24	0.89
4	12	JOHNSON NATALIE	MB	SXM	7	3	12	22	0.78
5	11	Peters Nyota	MB	ANT	6	5	16	27	0.55
	12	Welch Lauren Latesha	OH	IVB	6	7	14	27	0.55
7	4	Billy Jomelar	S	GRN	4	4	5	13	0.50
8	8	Schmidt Shirley	MB	EUX	4	1	3	8	0.44
9	9	Orr Shakkina	OP	GRN	3	3	4	10	0.38
10	3	Carr Kwansia	MB	ANT	4	6	16	26	0.36
Tota	l to	urnament			105	129	252	486	1.59



Rk	No	Name	Pos.	Team	Aces	Faults	Serve Hits	Total Attempts	Avg. by set
1	11	Leveret Rikiesha	OH	AGU	16	11	27	54	1.78
2	6	William Tyna	MB	LCA	13	7	25	45	1.44
3	7	Payne Sharon	OH	ANT	14	7	27	48	1.27
4	2	Liburd Connie	S	AGU	9	2	34	45	1.00
	14	Evans Chenoa Lucy	OP	LCA	9	9	18	36	1.00
6	9	Neptune Kerin	OH	LCA	8	8	28	44	0.89
7	11	Peters Nyota	MB	ANT	8	3	28	39	0.73
8	1	Hook Sjahrisia	OH	EUX	6	9	15	30	0.67
	1	Abente Angela	OH	SXM	6	6	31	43	0.67
	5	Meulens Akilah	OP	SXM	6	3	19	28	0.67
Tota	l to	urnament			208	246	982	1,436	3.15











2022 ECVA Senior Women's Championship

P-5 Players ranking by skills



All matches



Rk	No	Name	Pos.	Team	Digs	Faults	Receptions	Total Attempts	Avg. by set
1	11	Leveret Rikiesha	OH	AGU	24	17	22	63	2.67
2	7	Noel Kashima	L	LCA	22	8	26	56	2.44
3	11	Trotman Tivona	L	SXM	19	22	33	74	2.11
4	9	Neptune Kerin	OH	LCA	17	5	24	46	1.89
5	13	Louis Amalia Kirshnell	OH	LCA	15	1	12	28	1.67
6	3	Jones Christelle	L	GRN	13	10	39	62	1.63
7	4	Simon Rosemarie	L	ANT	15	17	39	71	1.36
	9	Hawkins Tyke	OH	ANT	15	6	20	41	1.36
9	5	Meulens Akilah	OP	SXM	11	6	32	49	1.22
10	4	Richards Zoe	L	IVB	13	9	12	34	1.18
Tota	l toı	irnament			336	401	1,039	1,776	5.09



Rk	No	Name	Pos.	Team	Running Sets	Faults	Still Sets	Total Attempts	Avg. by set
1	13	Edwards Harmony	S	ANT	56	6	141	203	5.09
2	16	Wilson Cindy	S	LCA	25	7	69	101	2.78
3	5	Faucher Mondesir Skye	S	LCA	24	4	64	92	2.67
4	1	Woodley Ladonna	S	IVB	26	7	116	149	2.36
5	2	Richards Melissa	S	SXM	21	12	148	181	2.33
6	2	Liburd Connie	S	AGU	15	4	142	161	1.67
7	5	Robins Antonya	S	EUX	14	6	62	82	1.56
8	4	Billy Jomelar	S	GRN	12	5	133	150	1.50
9	11	Robins Zaskia	S	EUX	6	4	57	67	0.67
10	2	Creese Amadona	OP	IVB	5	5	12	22	0.45
Tota	l to	urnament			214	94	1,237	1,545	3.24



Limit: 20.00%

Rk	No	Name	Pos.	Team	Excellents	Faults	Serve Receptions	Total Attempts	Eff. %
1	9	Neptune Kerin	OH	LCA	17	3	8	28	50.00
2	4	Simon Rosemarie	L	ANT	28	3	28	59	42.37
3	7	Noel Kashima	L	LCA	28	9	28	65	29.23
4	11	Trotman Tivona	L	SXM	32	12	30	74	27.03
5	13	Louis Amalia Kirshnell	OH	LCA	12	3	20	35	25.71
6	1	Abente Angela	OH	SXM	14	6	18	38	21.05
7	7	Wrensford-Adams Shermin	L	AGU	13	2	43	58	18.97
8	7	Mitchell Keshanice	OH	GRN	9	3	23	35	17.14
9	9	Naihla Schmidt	OP	EUX	12	8	18	38	10.53
10	4	Richards Zoe	L	IVB	15	11	19	45	8.89
Tota	l tou	urnament			364	184	627	1,175	15.32











2022 ECVA Senior Women's Championship

P-5 Players ranking by skills





Rk	No	Name	Pos.	Team	Excellents	Faults	In Play	Total Attempts	Avg. by set
1	11	Trotman Tivona	L	SXM	51	34	63	148	5.67
2	7	Noel Kashima	L	LCA	50	17	54	121	5.56
3	4	Simon Rosemarie	L	ANT	43	20	67	130	3.91
4	3	Jones Christelle	L	GRN	24	19	69	112	3.00
5	4	Richards Zoe	L	IVB	28	20	31	79	2.55
6	7	Wrensford-Adams Shermin	L	AGU	18	14	63	95	2.00
7	15	Thomas Joelle	L	ANT	4	1	12	17	0.36
Tota	al tournament				218	125	359	702	3.30









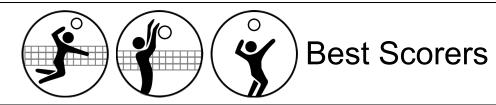


2022 ECVA Senior Women's Championship

P-6 Teams ranking by skills



All matches

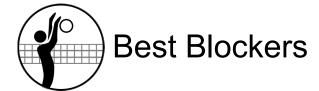


Rk	Team		Attack	Block	Serve	Total
1	LCA	Saint Lucia	98	17	44	159
2	ANT	Antigua and Barbuda	76	16	47	139
3	SXM	Sint Maarten	81	18	25	124
4	IVB	Virgin Islands, British	61	25	23	109
5	AGU	Anguilla	50	8	35	93
6	GRN	Grenada	48	12	18	78
7	EUX	Sint Eustatius	36	9	16	61
Tota	Total tournament		450	105	208	763



Limit: 15.00%

Rk	Team		Attacks	Faults	Shots	Total Attempts	Succ. %
1	LCA	Saint Lucia	98	41	123	262	37.40
2	SXM	Sint Maarten	81	50	136	267	30.34
3	ANT	Antigua and Barbuda	76	44	165	285	26.67
4	IVB	Virgin Islands, British	61	40	131	232	26.29
5	AGU	Anguilla	50	44	159	253	19.76
6	GRN	Grenada	48	60	151	259	18.53
7	EUX	Sint Eustatius	36	46	138	220	16.36
Tota	Total tournament		450	325	1,003	1,778	25.31



Rk	Team		Kill Blocks	Faults	Rebounds	Total Attempts	Avg. by set
1	IVB	Virgin Islands, British	25	24	41	90	2.27
2	SXM	Sint Maarten	18	10	42	70	2.00
3	LCA	Saint Lucia	17	17	34	68	1.89
4	GRN	Grenada	12	16	31	59	1.50
5	ANT	Antigua and Barbuda	16	26	55	97	1.45
6	EUX	Sint Eustatius	9	19	22	50	1.00
7	AGU	Anguilla	8	17	27	52	0.89
Tota	Total tournament		105	129	252	486	1.59





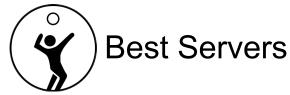




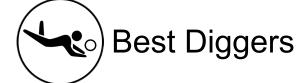


P-6 Teams ranking by skills





Rk	Team		Aces	Faults	Serve Hits	Total Attempts	Avg. by set
1	LCA	Saint Lucia	44	39	137	220	4.89
2	ANT	Antigua and Barbuda	47	48	141	236	4.27
3	AGU	Anguilla	35	31	142	208	3.89
4	SXM	Sint Maarten	25	34	160	219	2.78
5	GRN	Grenada	18	34	122	174	2.25
6	IVB	Virgin Islands, British	23	33	176	232	2.09
7	EUX	Sint Eustatius	16	27	104	147	1.78
Tota	Total tournament		208	246	982	1,436	3.15



Rk	Team		Digs	Faults	Receptions	Total Attempts	Avg. by set
1	LCA	Saint Lucia	67	27	136	230	7.44
2	SXM	Sint Maarten	51	65	160	276	5.67
3	AGU	Anguilla	48	72	153	273	5.33
4	ANT	Antigua and Barbuda	53	61	165	279	4.82
5	IVB	Virgin Islands, British	51	72	126	249	4.64
6	EUX	Sint Eustatius	38	61	126	225	4.22
7	GRN	Grenada	28	43	173	244	3.50
Tota	Total tournament		336	401	1,039	1,776	5.09



Rk	Team		Running Sets	Faults	Still Sets	Total Attempts	Avg. by set
1	LCA	Saint Lucia	50	14	158	222	5.56
2	ANT	Antigua and Barbuda	57	12	194	263	5.18
3	IVB	Virgin Islands, British	33	15	159	207	3.00
4	EUX	Sint Eustatius	23	15	152	190	2.56
5	SXM	Sint Maarten	21	16	211	248	2.33
6	AGU	Anguilla	16	7	187	210	1.78
7	GRN	Grenada	14	15	176	205	1.75
Tota	Total tournament		214	94	1,237	1,545	3.24











P-6 Teams ranking by skills





Limit: 2	<u>20.00%</u>
----------	---------------

Rk	Team		Excellents	Faults	Serve Receptions	Total Attempts	Eff. %
1	LCA	Saint Lucia	58	16	62	136	30.88
2	ANT	Antigua and Barbuda	67	15	96	178	29.21
3	SXM	Sint Maarten	68	27	78	173	23.70
4	IVB	Virgin Islands, British	53	36	85	174	9.77
5	AGU	Anguilla	35	20	100	155	9.68
6	GRN	Grenada	40	24	107	171	9.36
7	EUX	Sint Eustatius	43	46	99	188	-1.60
Tota	Total tournament		364	184	627	1,175	15.32



Rk	Team		Excellents	Faults	In Play	Total Attempts	Avg. by set
1	SXM	Sint Maarten	51	34	63	148	5.67
2	LCA	Saint Lucia	50	17	54	121	5.56
3	ANT	Antigua and Barbuda	47	21	79	147	4.27
4	GRN	Grenada	24	19	69	112	3.00
5	IVB	Virgin Islands, British	28	20	31	79	2.55
6	AGU	Anguilla	18	14	63	95	2.00
Tota	Total tournament		218	125	359	702	3.30











BVI Eases into second place in Pool with Straight Set victory over St. Eustatius



Phillipsburg, St. Maarten October 14, 2022. BVI had a comfortable 3-0 victory (25- 17, 25- 19 and 25 -14) over St. Eustatius to bring their Pool B action to a close. The victory propelled them into second place with one more match in Pool B remaining. St. Lucia leads the pool having won their two games and hence their upcoming match is crucially important.

BVI benefitted from 44 errors from the opponents and had a high score in Pickering with 10 points (8 of them being spikes. BVI gave up just 25 errors while taking the lion

share of the Attacking points (18 to 13) as well as the service points (11 to 7.) Blocks remained even at 5 all.

Opposite Hitter for St. Eustatius Naihla Schmit gathered 8 points to lead all teammates but no one else contributed significantly

Stephen Payne Coach of the BVI had these scenarios on his mind. "The outcome was what we were really concerned about and we won in three sets. This gives us a chance to get an early night and get some much needed rest. We are now hoping that St. Lucia stays true to form and defeat Antigua which will give us the chance to play the top team in Pool A." He said.

Captain Henrietta Alexander was pleased with the outcome but had some concerns. "I think our energy tonight was a bit low we played very lackluster tonight. We did not play our game but we ae really happy for the victory. So we can now res regroup and come out tomorrow to play our game." She stated

Gordon Spanner head coach of St. Eustatius was somewhat disappointed but happy that they could have taken away some learning nuggets. "The energy of the girls was low when compared to the game against St. Lucia. We did not win a game but we now know several areas that we have to work on. For the record fitness and our service game come to mind.

Captain of St. Eustatius Sjahresia concurred with her coach." Firstly I am proud of my teammates. I would congratulate them then we go back to the drawing board to work harder and do better next time. She promised.

St. Eustatius end in last place in Pool B without a victory to their name while BVI occupy the second spot for the time being.



St. Lucia goes undefeated in ECA pool play winning in straights over Antigua & Barbuda



Phillipsburg, St. Maarten October 14, 2022. St. Lucia remained in full control of their encounter with Antigua Barbuda winning in straight sets 25 -18, 25 -19 and 25-15

Despite some early leads by Antigua Barbuda St. Lucia appeared to be coasting for victory in every game and in doing so, ended pool play undefeated.

Coach Kendall Challery of St. Lucia was upbeat. "I am finally seeing my team. Tonight our service game made the big difference we served very well and upset their attack.

It seems as if my team has a tendency to drop their game according to who is in front of them. We know that Antigua Barbuda is an arch rival so our level of play increase in intensity." He concluded.

Captain Cindy Wilson had a slightly different view. "Tonight we brought the vibe as promised and we were able to play our game there was no pressure throughout." She beamed

Coach Benjamin from Antigua and Barbuda gave his own account. "Although we were more aggressive tonight we had some lapses and decided to do some switches. They did not quite work so it's back to the drawing board for us," he reported

Rosemary Simon the captain of Antigua and Barbuda was not a happy camper. "I am disappointed, we have played St. Lucia many times with different results. However, we have a lot of new players so it was somewhat a testing process for us. We were neck and neck in the games so it was not a case where they just steamrolled us." she countered.

St. Lucia was led by outside hitter Kerin Neptune with 15 points (10 Spikes and 4 Service Aces. Two other teammates had double figure scores in middle blocker Tyna William with 11 points made up of 6 Spike 3 Blocks and 2 Aces while outside hitter Amalia Louis had 10 points including 6 Blocks and 3 Aces.

Antigua Barbuda did not have anyone with double figures Sharon Payne led with a total of 7 points.

The huge disparity in Attack (St. Lucia 37 to Antigua 7) was a huge factor in determining the game

Other scores were close but St. Lucia led in all categories 10 to 8 in Serves and 6 to 5 in Blocks

The win meant that St. Lucia earned a bye to the semifinal while Antigua and Barbuda was relegated to the quarter final. These matches take place tomorrow Saturday 15th with the finals on Sunday 16th.



St. Maarten emerges winner in close encounter with Grenada



Phillipsburg, St. Maarten October 14, 2022. This one almost turned out to be a five setter as the 4th and final set saw two teams with a never say die attitude. Eventually St. Maarten got the edge and grasped it with both hands.

With the 3-1 victory (25-19, 25 -22, 25-27 and 30 - 28) St, Maarten took first place in pool A and got an automatic berth to the semifinals.

Captain Akilah Muelens led all scorers with 15 points made up of 12 spikes and 3 Aces. Support came from Angela

with 12 points which included 8 Spikes and 3 blocks

For Grenada Mitchell had 11 points while Shakknia Orr and Thornia williams each added 10 points

The scoresheet was close with St. Maarten enjoying marginal leads in all categories. In Kills it was 29 to 28, Blocks were 9 to 8 and Serve was 11 to 9. St. Martin also enjoyed 56 errors from Grenada while giving up 51 errors themselves.

Coach Dimitri Beauperthuy was relieved. "Tonight our service worked for us I did we did well there. I really can't put my finger what happened in the third set and it trickled over into the 4th set. Thankfully we persevered and got the victory." He said.

Staciann Lake of Grenada was still not perturbed. "Tonight I saw a team that showed vast improvements from game to game. We now move on to the quarterfinals and once those improvements continue look out for us." She reported

Grenada meets BVI in the quarterfinals while St. Maarten await winners in the semifinals.