



BARRANQUILLA 2018

XXIII JUEGOS DEPORTIVOS
CENTROAMERICANOS Y DEL CARIBE

Men's / Masculino

Bulletin

2

Barranquilla • Colombia • Sabado 28 de Julio 2018

FIVB

Union
Panamericana
Voleibol

CONFEDERACIÓN
SUDAMERICANA DE VOLEIBOL

molten
For the real game

Mizuno

SPORT
COURT



Barranquilla, Colombia a 28 de Julio de 2018

ASUNTO: CASO VOLEIBOL MASCULINO DE COLOMBIA

Por medio de la presente certificamos que los atletas de la presente lista adjunta fueron confirmados por la Delegación, como miembros del equipo de voleibol sala masculino, en la reunión de inscripción (DRM) llevada a cabo el pasado 14 de Julio del presente año.

Nombre	Apellidos	Género	Estado
Liberman Crsthofer	AGAMEZ URANGO	M	Autorizado
CARLOS EDISSON	ALOMIA ANGULO	M	Autorizado
Juan Camilo	AMBUILA	M	Autorizado
Kevin Alexander	CARABALI LEON	M	Autorizado
Jose Humberto	GARCIA BAOS	M	Autorizado
ADONIS	HERRERA MORELO	M	Autorizado
Ronald Andres	JIMENEZ ZAMORA	M	Autorizado
Gustavo Adolfo	LAHARRONDO	M	Autorizado
Humberto Junior	MACHACON CABRERA	M	Autorizado
Leandro Jose	MEJIA ARARAT	M	Autorizado
Renzo David	MENDOZA DURAN	M	Autorizado
David Alejandro	RENERIA BALANTA	M	Autorizado
Victor Hugo	RUIZ AGUDELO	M	Autorizado
JULIAN MAURICIO	VINASCO COLLAZOS	M	Autorizado

Respetuosamente
Humberto Cintrón

NOTCECA
Volleyball Federation
Presidency

28/7/18
14:10



Juegos Centro Americanos y del Caribe 2018

O-2bis Team registration

COL - Colombia



Shirt no	Last name	First name	Shirt name	Pos.	Birthdate	Weight [kg]	Height [cm]	Highest reach [cm]		Club	National selections			
								Spike	Block		WC	OG	Oth.	Tot.
1	Jimenez Zamora	Ronald Andres	Jimenez	WS	09-Jan-1990	95	201	360	340	Hypo Tirol Innsbruck	-	-	-	-
2	Garcia	Jose Humberto	Jose Garcia	L	15-May-1992	81	193	335	323	LIGA VALLECAUCANA	-	-	-	-
3	Adonis	Herrera	Herrera	WS	27-Sep-1983	97	200	346	340	VALLE	-	-	-	-
4	Vinasco Collazos	Julian Mauricio	Julian	S	30-Jan-1986	98	196	335	325	Club Regatas Lima	-	-	14	14
5	Mendoza	Renzo	Mendoza	MB	08-Apr-1994	95	205	360	348	LIGA BOLIVARENSE	-	-	2	2
6	Machacon	Humberto Junior	Machacon	WS	05-Oct-1989	96	198	340	324	LIGA VALLECAUCANA	-	-	12	12
7	Agamez	Liberman	Liberman	OP	15-Feb-1985	100	208	373	357	Liga Vallecaucana	-	-	18	18
8	Meja	Leandro	Meja	MB	08-Nov-1996	84	202	347	334	LIGA VALLECAUVANA	-	-	-	-
10	Larrahondo	Gustavo	Larrahondo	OP	13-Mar-1998	85	193	343	335	Liga Vallecaucana	-	-	-	-
13 C	Ambuila	Juan Camilo	Ambuila	S	11-Jun-1992	88	198	360	340	LIGA VALLECAUCANA	-	-	-	-
14	Carabali	Kevin	Carabali	MB	23-Mar-1995	89	201	346	325	LIGA VALLECAUCANA	-	-	5	5
15	Ruiz	Victor	V. Ruiz	L	18-Oct-1991	70	175	315	300	LIGA VALLECAUCANA	-	-	1	1
17	Alomia Angulo	Carlos Edison	Alomia	WS	17-Jun-1992	105	200	350	328	LIGA VALLECAUCANA	-	-	12	12
18	Rentena	David	Rentena	WS	03-Mar-1995	79	194	345	317	LIGA VALLECAUCANA	-	-	6	6



OFFICIALS

Team manager:	OLIVER CAVANZO CAMACHO (COL)
Head coach:	ELISEO RAMOS RIVAS (COL)
Assistant coach:	ARNALDO LORENZO SEVILLA (COL)
2nd assistant coach:	ALEX DANIEL GUERRERO MACEA (COL)
ESTADISTICO:	ANGELO QUICENO OROZCO (COL)

COLORS

Main:	AMARILLO
2nd:	AZUL
3rd:	BLANCO

STATISTICS

Data	Minimum	Average	Maximum
Age:	26.1	29.0	34.8
Height:	175	197	208
Spike:	315	347	373
2-hand block:	300	331	357
National selections:	0	5	18

We, the undersigned, declare that, in accordance with the present regulations, the registered competitors are qualified for FIVB competitions.

President or Authorized signatures by the NF



THIS FORM MUST BE RECEIVED BY THE ORGANISER NOT LATER THAN: **13-Jul-2018**



Calendario y Formato de Competencia Masculina / Men Competition Format and Match Schedule

GROUP-A / HUMBERTO PEREA											updated 06/10		
No.	Date	Time	Teams		LIVE SCORE	Set	Result per set (points)					POINTS	TIME
							1	2	3	4	5		
2	28-Jul	17:00	CUBA	vs	VENEZUELA	3-0	25-21	27-25	25-21			77-67	1:27
3	28-Jul	19:00	DOMINICAN REPUBLIC	vs	MEXICO	0-3	24-26	20-25	13-25			57-76	1:34
6	29-Jul	17:00	VENEZUELA	vs	DOMINICAN REPUBLIC	0-0							
7	29-Jul	19:00	CUBA	vs	MEXICO								
10	30-Jul	17:00	MEXICO	vs	VENEZUELA	0-0							
11	30-Jul	19:00	DOMINICAN REPUBLIC	vs	CUBA								

GROUP-B / HUMBERTO PEREA													
No.	Date	Time	Teams		LIVE SCORE	Set	Result per set (points)					POINTS	TIME
							1	2	3	4	5		
1	28-Jul	15:00	PUERTO RICO	vs	GUATEMALA	3-0	25-14	25-16	25-17			75-47	1:19
4	28-Jul	21:00	COLOMBIA	vs	TRINIDAD & TOBAGO	3-2	19-25	25-19	22-25	25-19	15-8	106-96	2:11
5	29-Jul	15:00	TRINIDAD & TOBAGO	vs	PUERTO RICO	0-0							
8	29-Jul	21:00	COLOMBIA	vs	GUATEMALA								
9	30-Jul	15:00	GUATEMALA	vs	TRINIDAD & TOBAGO	0-0							
12	30-Jul	21:00	COLOMBIA	vs	PUERTO RICO								

QUARTERFINALS - HUMBERTO PEREA													
No.	Date	Time	Teams		LIVE SCORE	Set	Result per set (points)					POINTS	TIME
							1	2	3	4	5		
13	31-Jul	19:00	2nd A	vs	3rd B	0-0							
14	31-Jul	21:00	2nd B	vs	3rd A	0-0							

CLASSIFICATION 5/8 - HUMBERTO PEREA													
No.	Date	Time	Teams		LIVE SCORE	Set	Result per set (points)					POINTS	TIME
							1	2	3	4	5		
15	1-Aug	15:00	LOSER OF M13* (or M14)	vs	4th B	0-0							
16	1-Aug	17:00	LOSER OF M14* (or M13)	vs	4th A	0-0							

SEMIFINALS - HUMBERTO PEREA													
No.	Date	Time	Teams		LIVE SCORE	Set	Result per set (points)					POINTS	TIME
							1	2	3	4	5		
17	1-Aug	19:00	WINNER OF M13* (OR M14)	vs	1st B	0-0							
18	1-Aug	21:00	WINNER OF M14* (OR M13)	vs	1st A	0-0							

FINAL CLASSIFICATION 7/8 - HUMBERTO PEREA													
No.	Date	Time	Teams		LIVE SCORE	Set	Result per set (points)					POINTS	TIME
							1	2	3	4	5		
19	2-Aug	12:00	LOSER OF M15	vs	LOSER OF M16	0-0							

FINAL CLASSIFICATION 5/6 - HUMBERTO PEREA													
No.	Date	Time	Teams		LIVE SCORE	Set	Result per set (points)					POINTS	TIME
							1	2	3	4	5		
20	2-Aug	14:00	WINNER OF M15	vs	WINNER OF M16	0-0							

FINAL CLASSIFICATION 3/4 - HUMBERTO PEREA													
No.	Date	Time	Teams		LIVE SCORE	Set	Result per set (points)					POINTS	TIME
							1	2	3	4	5		
21	2-Aug	16:00	LOSER OF M17	vs	LOSER OF M18	0-0							

FINALS 1/2 - HUMBERTO PEREA													
No.	Date	Time	Teams		LIVE SCORE	Set	Result per set (points)					POINTS	TIME
							1	2	3	4	5		
22	2-Aug	18:00	WINNER OF M17	vs	WINNER OF M18	0-0							

*NOTE1: For the Classification, Quarterfinal and Semifinal Rounds, according to the FIVB General Competition Regulations, it must be avoided that teams from the same group play each other.

Semifinal Rounds, if three teams from the same group qualify, the match between highest ranked team and lowest ranked team of their Preliminary Round will be repeated.

*NOTE3: Loser of M14 = Loser of Match #14, etc.



BARRANQUILLA 2018

XXIII JUEGOS DEPORTIVOS
CENTROAMERICANOS Y DEL CARIBE

MASCULINO - CALENDARIO DE ENTRENAMIENTOS

Día / Day	Hora / Time	Competition Venue - Coliseo Humberto Perea	Hora / Time	Training Court 1 - Coliseo Humberto Perea	Training Court 2 - Coliseo Humberto Perea	Preliminary Inquiry
29-jul-18	7:30		7:30	TTO (15:00)	PUR (15:00)	
	9:00		9:00	VEN (17:00)	DOM (17:00)	
	10:30		10:30	CUB (19:00)	MEX (19:00)	
	12:00		12:00	COL (21:00)	GUA (21:00)	
	15:00	TTO VS PUR				
	17:00	VEN VS DOM				
	19:00	CUB VS MEX				
	21:00	COL VS GUA				
30-jul-18	7:30		7:30	GUA (15:00)	TTO (15:00)	
	9:00		9:00	MEX (17:00)	VEN (17:00)	
	10:30		10:30	DOM (19:00)	CUB (19:00)	
	12:00		12:00	COL (21:00)	PUR (21:00)	
	15:00	GUA VS TTO				
	17:00	MEX VS VEN				
	19:00	DOM VS CUB				
	21:00	COL VS PUR				
31-jul-18	9:00	1ST A (OFF)	9:00	2ND A (19:00)	3RD B (19:00)	
	10:30	1ST B (OFF)	10:30	2ND B (21:00)	3RD A (21:00)	
			12:00	4TH B (OFF)	4TH A (OFF)	
			13:30			
	19:00	2ND A VS 3RD B				
	21:00	2ND B VS 3RD A				
01-ago-18			7:30	LOSER OF M13* (OR M14) (15:00)	4TH B (15:00)	
			9:00	4TH A (17:00)	LOSER OF M14* (OR M13) (17:00)	
			10:30	1ST B (19:00)	WINNER OF M13* (OR M14) (19:00)	
			12:00	WINNER OF M14* (OR M13) (21:00)	1ST A (21:00)	
	15:00	LOSER OF M13* (OR M14) VS 4TH B				
	17:00	LOSER OF M14* (OR M13) VS 4TH A				
	19:00	WINNER OF M13* (OR M14) VS 1ST B				
21:00	WINNER OF M14* (OR M13) VS 1ST A					
02-ago-18			7:30	Winner of M16 (14:00)	Winner of M15 (14:00)	
			9:00	Loser of M17 (16:00)	Loser of M18 (16:00)	
			10:30	Winner of M17 (18:00)	Winner of M18 (18:00)	
	12:00	Loser of M15 vs Loser of M16				
	14:00	Winner of M15 vs Winner of M16				
	16:00	Loser of M17 vs Loser of M18				
	18:00	Winner of M17 vs Winner of M18				



BARRANQUILLA 2018

XXIII JUEGOS DEPORTIVOS
CENTROAMERICANOS Y DEL CARIBE

MASCULINO - CALENDARIO DE CALENTAMIENTOS

Día / Day	Hora / Time	Competition Venue - Coliseo Humberto Perea	Hora / Time	Training Court 1 - Coliseo Humberto Perea	Training Court 2 - Coliseo Humberto Perea
29-jul-18	07:30		13:30	TTO (15:00)	PUR (15:00)
	09:00		15:30	VEN (17:00)	DOM (17:00)
	10:30		17:30	CUB (19:00)	MEX (19:00)
	12:00		19:30	COL (21:00)	GUA (21:00)
	15:00	TTO VS PUR			
	17:00	VEN VS DOM			
	19:00	CUB VS MEX			
	21:00	COL VS GUA			
30-jul-18	07:30		13:30	GUA (15:00)	TTO (15:00)
	09:00		15:30	MEX (17:00)	VEN (17:00)
	10:30		17:30	DOM (19:00)	CUB (19:00)
	12:00		19:30	COL (21:00)	PUR (21:00)
	15:00	GUA VS TTO			
	17:00	MEX VS VEN			
	19:00	DOM VS CUB			
	21:00	COL VS PUR			
31-jul-18	09:00		17:30	2ND A (19:00)	3RD B (19:00)
	10:30		19:30	2ND B (21:00)	3RD A (21:00)
	19:00	2ND A VS 3RD B			
	21:00	2ND B VS 3RD A			
01-ago-18			13:30	LOSER OF M13* (OR M14) (15:00)	4TH B (15:00)
			15:30	4TH A (17:00)	LOSER OF M14* (OR M13) (17:00)
			17:30	1ST B (19:00)	WINNER OF M13* (OR M14) (19:00)
			19:30	WINNER OF M14* (OR M13) (21:00)	1ST A (21:00)
	15:00	LOSER OF M13* (OR M14) VS 4TH B			
	17:00	LOSER OF M14* (OR M13) VS 4TH A			
19:00	WINNER OF M13* (OR M14) VS 1ST B				
21:00	WINNER OF M14* (OR M13) VS 1ST A				
02-ago-18			10:30	Loser of M15 (12:00)	Loser of M16 (12:00)
			12:30	Winner of M16 (14:00)	Winner of M15 (14:00)
			14:30	Loser of M17 (16:00)	Loser of M18 (16:00)
			16:30	Winner of M17 (18:00)	Winner of M18 (18:00)
	12:00	Loser of M15 vs Loser of M16			
	14:00	Winner of M15 vs Winner of M16			
	16:00	Loser of M17 vs Loser of M18			
18:00	Winner of M17 vs Winner of M18				



P-4 VOLLEYBALL • Collated results & ranking



XXIII Juegos Centroamericanos y del Caribe 2018

Results of Saturday, 28 July 2018

MATCH RESULTS

Group A Preliminary Round

No	Date	Teams	Set	Result per set (points)					Total Points	Time	Spectators
				1	2	3	4	5			
2	28/07/2018	CUB - VEN	3-0	25-21	27-25	25-21			77- 67	1:27	1.500
3	28/07/2018	DOM - MEX	0-3	24-26	20-25	13-25			57- 76	1:34	1.500
6	29/07/2018	VEN - DOM									
7	29/07/2018	CUB - MEX									
10	30/07/2018	MEX - VEN									
11	30/07/2018	DOM - CUB									

Group B Preliminary Round

No	Date	Teams	Set	Result per set (points)					Total Points	Time	Spectators
				1	2	3	4	5			
1	28/07/2018	PUR - GUA	3-0	25-14	25-16	25-17			75- 47	1:19	800
4	28/07/2018	COL - TRI	3-2	19-25	25-19	22-25	25-19	15- 8	106- 96	2:11	2.000
5	29/07/2018	TRI - PUR									
8	29/07/2018	COL - GUA									
9	30/07/2018	GUA - TRI									
12	08/07/2018	COL - PUR									

TEAM RANKING

Group A Preliminary Round

Rk	Code	Team	Matches				Results Details						Points			Sets		
			Pts	T	W	L	3-0	3-1	3-2	2-3	1-3	0-3	W	L	Ratio	W	L	Ratio
1	MEX	Mexico	5	1	1	0	1	0	0	0	0	0	76	57	1,333	3	0	MAX
2	CUB	Cuba	5	1	1	0	1	0	0	0	0	0	77	67	1,149	3	0	MAX
3	VEN	Venezuela	0	1	0	1	0	0	0	0	1	67	77	0,870	0	3		
4	DOM	Dominican Republic	0	1	0	1	0	0	0	0	1	57	76	0,750	0	3		

Group B Preliminary Round

Rk	Code	Team	Matches				Results Details						Points			Sets		
			Pts	T	W	L	3-0	3-1	3-2	2-3	1-3	0-3	W	L	Ratio	W	L	Ratio
1	PUR	Puerto Rico	5	1	1	0	1	0	0	0	0	0	75	47	1,596	3	0	MAX
2	COL	Colombia	3	1	1	0	0	0	1	0	0	106	96	1,104	3	2	1,500	
3	TRI	Trinidad & Tobago	2	1	0	1	0	0	0	1	0	96	106	0,906	2	3	0,667	
4	GUA	Guatemala	0	1	0	1	0	0	0	0	1	47	75	0,627	0	3		





P-2 VOLLEYBALL • Match result



XXIII Juegos Centroamericanos y del Caribe 2018
Group B Preliminary Round

Match: 1 **Date:** 28/07/2018 **Spectators:** 800
City: Barranquilla
Hall: Coliseo Humberto Perea
Match duration: **Start:** 15:08 **End:** 16:27 **Total:** 1:19

Teams	Sets	1	2	3	4	5	Total
PUR	3	25	25	25			75
GUA	0	14	16	17			47
Set duration		0:22	0:26	0:25			1:13

Referees: BORROTO, Ricardo (CUB) & MACIAS, Luis (MEX)

PUR • Puerto Rico		1	2	3	4	5	Pts
1	Morales Steven (MB)	■					2
2	Goas Edgardo (S)						
3	Guzman Pablo (WS)		■	■			10
4	L Del Valle Dennis (L)		L	L			
6	Perez Angel (S)	■	■	■			4
8	Rivera Eddie (WS)	■					5
10	Cruz Ezequiel (OP)				■		2
11	Torres Maurice (OP)	■	■				10
12	Lopez Kevin (WS)			□	■		2
13	Sánchez Sequiel (WS)	■	■				7
15	Rodriguez Jonathan (MB)	■	■	■			7
16	Burgos Ramon (MB)			■			3
17	Colon Jessie (MB)			□	■		6
24	L Cabrera Arnel (L)	L		L			

Coach: Oswald Antonetti (PUR)
Assistant: Manuel Acevedo (PUR)

GUA • Guatemala		1	2	3	4	5	Pts
1	Nery Jeyson (WS)	■	■	■			5
2	Lopez Carlos (WS)	■	■	■			6
3	Chacon Wagner (WS)	■	■	■			10
4	Menendez Axel (WS)						
6	Pineda Edras (MB)					□	1
7	Ruano Adan (S)	■	■	■			
8	L Santa Cruz Luis (L)		L	L	L		
9	Maldonado Edgar (OP)		□	□	□		3
10	Ralon Diego (S)		□	□	□		
11	Mendoza Ricardo (MB)						
12	L Pineda Tirso (L)						
13	Colindres Erick (MB)						
14	Chinchilla Brandon (MB)	■	■	■			2
15	Aragon Leonel (MB)	■	■	■			2

Coach: Reider Lucas Mora (CUB)
Assistant: Luis Fernando CastaÑ (GUA)

TEAMS AND PLAYERS PERFORMANCES

Won Pts	Total Atts	No Name	Scoring Skills	Won Pts	Total Atts	No Name
42	72	Total Team		26	79	Total Team
10	13	3 Guzman Pablo (WS)	Spike	9	18	3 Chacon Wagner (WS)
9	16	11 Torres Maurice (OP)		6	19	2 Lopez Carlos (WS)
9	41	Total Team	Block	3	32	Total Team
3	6	17 Colon Jessie (MB)		2	4	1 Nery Jeyson (WS)
1	2	1 Morales Steven (MB)		1	7	3 Chacon Wagner (WS)
7	73	Total Team	Serve	0	49	Total Team
3	22	6 Perez Angel (S)				
2	9	8 Rivera Eddie (WS)				
17		Total Team	Opp. error	18		Total Team
75	186	Total Team	Total	47	160	Total Team

10	25	3 Guzman Pablo (WS)	Best Scorer	10	28	3 Chacon Wagner (WS)
----	----	---------------------	--------------------	----	----	----------------------

Excellent	Total Atts	No Name	Non scoring Skills	Excellent	Total Atts	No Name
20	48	Total Team		15	60	Total Team
5	9	4 Del Valle Dennis (L)	Dig	5	13	8 Santa Cruz Luis (L)
4	7	24 Cabrera Arnel (L)		3	10	2 Lopez Carlos (WS)
34	73	Total Team	Set	15	79	Total Team
34	66	6 Perez Angel (S)		11	50	7 Ruano Adan (S)
25	43	Total Team	Reception	19	62	Total Team
8	9	24 Cabrera Arnel (L)	<u>Success - Faults</u>	11	21	8 Santa Cruz Luis (L)
8	15	3 Guzman Pablo (WS)	<u># Attempts</u>	5	18	1 Nery Jeyson (WS)

■ Starting line-up Pts = Points scored [nn] = Captain
□ Substitute Atts = Attempts L = Libero
Opp = Opponent





P-2 VOLLEYBALL • Match result



XXIII Juegos Centroamericanos y del Caribe 2018
Group A Preliminary Round

Match: 2 **Date:** 28/07/2018 **Spectators:** 1.500
City: Barranquilla
Hall: Coliseo Humberto Perea
Match duration: **Start:** 17:00 **End:** 18:27 **Total:** 1:27

Teams	Sets	1	2	3	4	5	Total
CUB	3	25	27	25			77
VEN	0	21	25	21			67
Set duration		0:23	0:31	0:27			1:21

Referees: ORTIZ, Héctor (PUR) & CASTRO, Omar (COL)

CUB • Cuba		1	2	3	4	5	Pts
1	Masso José (MB)			□	□		
2	Mergarejo Osniel (WS)	■	■	■			17
3	Yant Marlon (WS)			□	□		
4	Jimenez Javier (WS)						
5	Concepcion Javier (MB)	■	■	■			8
7	L Garcia Yonder (L)	L	L	L			
9	Osoria Lyvan (MB)	■	■	■			7
10	Gutierrez Miguel (OP)	■	■	■			11
11	Taboada Livan (S)						
13	Romero Jose (OP)						
14	Goide Adrian (S)	■	■	■			5
17	Alonso Roamy (MB)	□	□	□			
18	Lopez Miguel (WS)	■	■	■			12
19	L Salazar Lionnis (L)						
Coach: NICOLAS ERNESTO VIVE (CUB)							
Assistant: YOSVANY MUNOZ (CUB)							

VEN • Venezuela		1	2	3	4	5	Pts
1	L Briceno Regulo (L)			L	L		
2	Barreto Jhonlenn (WS)					□	1
4	L Mata Héctor (L)		L	L	L		
5	Rodriguez Emerson (OP)	■	■	■			10
7	Valencia Edson (MB)	■	■	■			10
8	Gomez Jesus (OP)					□	
9	Carrasco Jose (S)	■	■	■			
11	Verdi José (MB)	■	■	■			5
15	Arias Luis (OP)	□	□	□			5
16	Viloria Paul (MB)						
17	Fayola Ronald (WS)	■	■	■			6
18	Quijada Jonathan (MB)						
19	Rivas Willner (WS)	■	■	■			5
22	Velasquez Armando (S)	□	□	□			
Coach: RONAL SARTI (VEN)							
Assistant: ANDRES MANZANILLO (VEN)							

TEAMS AND PLAYERS PERFORMANCES

Won Pts	Total Atts	No Name	Scoring Skills	Won Pts	Total Atts	No Name
48	92	Total Team		34	82	Total Team
16	21	2 Mergarejo Osniel (WS)	Spike	9	24	5 Rodriguez Emerson (OP)
10	22	18 Lopez Miguel (WS)		8	14	7 Valencia Edson (MB)
8	46	Total Team	Block	4	40	Total Team
2	7	14 Goide Adrian (S)		1	4	15 Arias Luis (OP)
2	9	18 Lopez Miguel (WS)		1	10	11 Verdi José (MB)
4	76	Total Team	Serve	4	68	Total Team
3	13	10 Gutierrez Miguel (OP)		1	4	2 Barreto Jhonlenn (WS)
1	16	14 Goide Adrian (S)		1	3	15 Arias Luis (OP)
17		Total Team	Opp. error	25		Total Team
77	214	Total Team	Total	67	190	Total Team

17	34	2 Mergarejo Osniel (WS)	Best Scorer	10	36	5 Rodriguez Emerson (OP)
----	----	-------------------------	--------------------	----	----	--------------------------

Excellent	Total Atts	No Name	Non scoring Skills	Excellent	Total Atts	No Name
23	61	Total Team		18	69	Total Team
6	18	18 Lopez Miguel (WS)	Dig	6	16	17 Fayola Ronald (WS)
5	10	7 Garcia Yonder (L)		3	7	19 Rivas Willner (WS)
29	83	Total Team	Set	35	80	Total Team
29	72	14 Goide Adrian (S)		24	45	9 Carrasco Jose (S)
29	59	Total Team	Reception	35	66	Total Team
10	20	18 Lopez Miguel (WS)	<u>Success - Faults</u>	11	18	19 Rivas Willner (WS)
11	26	2 Mergarejo Osniel (WS)	<u># Attempts</u>	16	33	17 Fayola Ronald (WS)

■ Starting line-up Pts = Points scored [nn] = Captain
□ Substitute Atts = Attempts L = Libero
Opp = Opponent





P-2 VOLLEYBALL • Match result



XXIII Juegos Centroamericanos y del Caribe 2018
Group A Preliminary Round

Match: 3 **Date:** 28/07/2018 **Spectators:** 1.500
City: Barranquilla
Hall: Coliseo Humberto Perea
Match duration: **Start:** 19:00 **End:** 20:34 **Total:** 1:34

Teams	Sets	1	2	3	4	5	Total
DOM	0	24	20	13			57
MEX	3	26	25	25			76
Set duration		0:32	0:28	0:28			1:28

Referees: PEREZ, Josmer (NOR) & MALDONADO, Walda (GUA)

DOM • Dominican Republic		1	2	3	4	5	Pts
1	Tapia Henry (OP)						2
3	Contrera Elvis (WS)	■	■	■			10
4	Hernandez Wilfrido (WS)	■	■	■			7
5	L Mieses Enger (L)	L	L	L			
6	Garcia Pedro (OP)			■			
7	Frias Mario (MB)	■	■	■			4
8	Lopez Henry (WS)					□	1
9	L Tolentino Braymer (L)						
10	Abreu Francisco (S)	■	■	■			
11	Caceres Jose (OP)	■	■	■			13
12	Arredondo Francisco (S)	□		□			
14	Romero Felix (MB)	■	■				
15	Paulino Richi (MB)						
19	Cruz Hector (WS)						

Coach: Jose Gutierrez (VEN)
Assistant: Amaury Martinez (DOM)

MEX • Mexico		1	2	3	4	5	Pts
1	Vargas Daniel (OP)	■	■	■			9
3	Garay Ridl (OP)					□	2
4	Ruiz De La Cruz Gonzalo (WS)	■	■	■			11
5	L Rangel Jesus (L)	L	L	L			
6	Perales Jesus (S)					□	
8	Cruz Gabriel (MB)						
10	Rangel Pedro (S)	■	■	■			7
11	Barajas Jorge (WS)	■	■	■			9
12	Martinez Jose (MB)	■	■	■			6
14	Martinez Jonathan (MB)	■	■	■			9
15	L Martinez Alan (L)					L	
17	Orellana Nestor (OP)				□	□	
20	Duarte Julian (WS)				□	□	
23	Moreno Alejandro (WS)				□		

Coach: Jorge Miguel Azair L (MEX)
Assistant: Adrian Delgado (USA)

TEAMS AND PLAYERS PERFORMANCES

Won Pts	Total Atts	No Name	Scoring Skills	Won Pts	Total Atts	No Name
30	74	Total Team		40	78	Total Team
10	17	11 Caceres Jose (OP)	Spike	9	14	4 Ruiz De La Cruz Gonzalo
9	20	3 Contrera Elvis (WS)		8	20	11 Barajas Jorge (WS)
4	31	Total Team	Block	8	40	Total Team
2	4	7 Frias Mario (MB)		4	12	14 Martinez Jonathan (MB)
1	5	3 Contrera Elvis (WS)		2	7	10 Rangel Pedro (S)
3	59	Total Team	Serve	5	74	Total Team
2	11	11 Caceres Jose (OP)		2	17	10 Rangel Pedro (S)
1	13	4 Hernandez Wilfrido (WS)		1	15	1 Vargas Daniel (OP)
20		Total Team	Opp. error	23		Total Team
57	164	Total Team	Total	76	192	Total Team

13	40	11 Caceres Jose (OP)	Best Scorer	11	23	4 Ruiz De La Cruz Gonzalo
----	----	----------------------	--------------------	----	----	---------------------------

Excellent	Total Atts	No Name	Non scoring Skills	Excellent	Total Atts	No Name
21	64	Total Team		29	51	Total Team
10	16	5 Mieses Enger (L)	Dig	7	12	11 Barajas Jorge (WS)
3	14	4 Hernandez Wilfrido (WS)		6	9	10 Rangel Pedro (S)
18	76	Total Team	Set	29	73	Total Team
13	43	10 Abreu Francisco (S)		26	58	10 Rangel Pedro (S)
30	63	Total Team	Reception	25	47	Total Team
13	20	3 Contrera Elvis (WS)	Success - Faults	12	25	11 Barajas Jorge (WS)
7	18	4 Hernandez Wilfrido (WS)	# Attempts			

■ Starting line-up Pts = Points scored [nn] = Captain
□ Substitute Atts = Attempts L = Libero
Opp = Opponent





P-2 VOLLEYBALL • Match result



XXIII Juegos Centroamericanos y del Caribe 2018
Group B Preliminary Round

Match: 4 **Date:** 28/07/2018 **Spectators:** 2.000
City: Barranquilla
Hall: Coliseo Humberto Perea
Match duration: Start: 21:08 End: 23:19 Total: 2:11

Teams	Sets	1	2	3	4	5	Total
COL	3	19	25	22	25	15	106
TRI	2	25	19	25	19	8	96
Set duration		0:27	0:24	0:26	0:25	0:17	1:59

Referees: CESPEDES, Denis (DOM) & ROA, Pedro (COL)

COL • Colombia		1	2	3	4	5	Pts
1	Jimenez Zamora Ronald Andres	■	■	■			4
2	L Garcia Jose Humberto	L	L	L	L	L	
3	Adonis Herrera			□	■	■	3
4	Vinasco Collazos Julian Mauricio	■	□		□	□	
5	Mendoza Renzo				■	■	10
6	Machacon Humberto Junior	■	■	■	■	■	12
7	Agamez Liberman	■	■	■	■		22
8	Mejia Leandro	■	■	■			6
10	Larrahondo Gustavo				□	■	2
13	Ambuila Juan Camilo	□	■	■	■	■	4
14	Carabali Kevin	■	■	■	■	■	2
15	L Ruiz Victor	L	L	L		L	
17	Alomia Angulo Carlos Edison						
18	Renteria David						

Coach: ELISEO RAMOS RIVAS (COL)
Assistant: ARNALDO LORENZO SEVI (COL)

TRI • Trinidad & Tobago		1	2	3	4	5	Pts
1	Cockburn-Harris Che (MB)						
3	L Davidson Marley (L)						
4	Grant Newton (S)						
5	Bushe Akim (WS)	■	■	■	■	■	8
7	Phillip Marlon (WS)				□		
8	Donald Kameron (S)	■	■	■	■	■	1
10	Hoyte Mikheil (MB)	■	■	■	■	■	14
11	Stewart Ryan (OP)	■	■	■	■	■	14
12	Prescott Nicholas (OP)	□		□			
14	Honore Marc (MB)	■	■	■	■	■	6
15	L Mohammed Joshua (L)	L	L	L	L	L	
17	Noreiga Nathanael (WS)						
18	Legall Brandon (WS)	■	■	■	■	■	18
20	Daniel Kwesi (MB)						

Coach: Sean Morrison (TTO)
Assistant: Tobias Ottley (TTO)

TEAMS AND PLAYERS PERFORMANCES

Won Pts	Total Atts	No Name	Scoring Skills	Won Pts	Total Atts	No Name
48	94	Total Team		51	99	Total Team
18	29	7 Agamez Liberman	Spike	18	29	18 Legall Brandon (WS)
11	25	6 Machacon Humberto Junior		11	23	11 Stewart Ryan (OP)
14	52	Total Team	Block	8	46	Total Team
3	6	5 Mendoza Renzo		4	9	10 Hoyte Mikheil (MB)
3	8	7 Agamez Liberman		2	10	5 Bushe Akim (WS)
3	106	Total Team	Serve	2	96	Total Team
2	14	13 Ambuila Juan Camilo		2	17	11 Stewart Ryan (OP)
1	14	7 Agamez Liberman				
41		Total Team	Opp. error	35		Total Team
106	252	Total Team	Total	96	241	Total Team

22	51	7 Agamez Liberman	Best Scorer	18	57	18 Legall Brandon (WS)
----	----	-------------------	--------------------	----	----	------------------------

Excellent	Total Atts	No Name	Non scoring Skills	Excellent	Total Atts	No Name
23	61	Total Team		24	73	Total Team
5	10	15 Ruiz Victor	Dig	9	14	18 Legall Brandon (WS)
4	8	7 Agamez Liberman		5	18	8 Donald Kameron (S)
44	95	Total Team	Set	15	100	Total Team
39	71	13 Ambuila Juan Camilo		15	87	8 Donald Kameron (S)
48	73	Total Team	Reception	39	80	Total Team
20	26	2 Garcia Jose Humberto	Success - Faults	17	26	18 Legall Brandon (WS)
12	16	3 Adonis Herrera	# Attempts	12	30	5 Bushe Akim (WS)

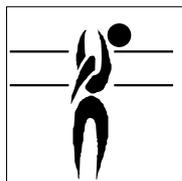
■ Starting line-up Pts = Points scored [nn] = Captain
□ Substitute Atts = Attempts L = Libero
Opp = Opponent





P-5 VOLLEYBALL • Players ranking by skills

XXIII Juegos Centro Americanos y del Caribe 2018



Best Scorers

Rk	No	Name	Team	Spike	Block	Serve	Total
1	7	Agamez Liberman (OP)	COL	18	3	1	22
2	18	Legall Brandon (WS)	TRI	18	0	0	18
3	2	Melgarejo Osniel (WS)	CUB	16	1	0	17
4	11	Stewart Ryan (OP)	TRI	11	1	2	14
4	10	Hoyte Mikheil (MB)	TRI	10	4	0	14
6	11	Caceres Jose (OP)	DOM	10	1	2	13
7	18	Lopez Miguel (WS)	CUB	10	2	0	12
7	6	Machacon Humberto (WS)	COL	11	1	0	12
9	4	Ruiz De La Cruz Gonzalo (WS)	MEX	9	1	1	11
9	10	Gutierrez Miguel (OP)	CUB	8	0	3	11
11	3	Guzman Pablo (WS)	PUR	10	0	0	10
11	3	Contrera Elvis (WS)	DOM	9	1	0	10
11	3	Chacon Wagner (WS)	GUA	9	1	0	10
11	11	Torres Maurice (OP)	PUR	9	0	1	10
11	5	Rodriguez Emerson (OP)	VEN	9	0	1	10
11	7	Valencia Edson (MB)	VEN	8	1	1	10
11	5	Mendoza Renzo (MB)	COL	7	3	0	10
18	11	Barajas Jorge (WS)	MEX	8	0	1	9
18	1	Vargas Daniel (OP)	MEX	7	1	1	9
18	14	Martínez Jonathan (MB)	MEX	5	4	0	9
21	5	Concepcion Javier (MB)	CUB	6	2	0	8
21	5	Bushe Akim (WS)	TRI	6	2	0	8
23	9	Osoria Livan (MB)	CUB	6	1	0	7
23	13	Sánchez Sequiel (WS)	PUR	6	1	0	7
23	4	Hernandez Wilfrido (WS)	DOM	6	0	1	7
23	15	Rodriguez Jonathan (MB)	PUR	5	1	1	7
23	10	Rangel Pedro (S)	MEX	3	2	2	7
28	2	Lopez Carlos (WS)	GUA	6	0	0	6
28	12	Martinez Jose (MB)	MEX	6	0	0	6
28	17	Fayola Ronald (WS)	VEN	5	1	0	6
28	17	Colon Jessie (MB)	PUR	3	3	0	6
28	8	Mejia Leandro (MB)	COL	5	1	0	6
28	14	Honore Marc (MB)	TRI	5	1	0	6
34	19	Rivas Willner (WS)	VEN	5	0	0	5
34	11	Verdi José (MB)	VEN	4	1	0	5
34	1	Nery Jeyson (WS)	GUA	3	2	0	5
34	15	Arias Luis (OP)	VEN	3	1	1	5
34	14	Goide Adrian (S)	CUB	2	2	1	5
34	8	Rivera Eddie (WS)	PUR	2	1	2	5
40	7	Frias Mario (MB)	DOM	2	2	0	4
40	6	Perez Angel (S)	PUR	0	1	3	4
40	1	Jimenez Ronald (WS)	COL	3	1	0	4
40	13	Ambuila Juan (S)	COL	0	2	2	4
44	9	Maldonado Edgar (OP)	GUA	3	0	0	3
44	16	Burgos Ramon (MB)	PUR	2	1	0	3
44	3	Adonis Herrera (WS)	COL	2	1	0	3
47	1	Tapia Henry (OP)	DOM	2	0	0	2
47	14	Chinchilla Brandon (MB)	GUA	2	0	0	2
47	15	Aragon Leonel (MB)	GUA	2	0	0	2
47	3	Garay Ridl (OP)	MEX	2	0	0	2
Total tournament				319	58	28	405

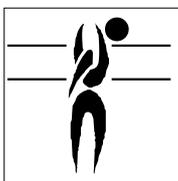




Best Spikers

Limit: 15.00%

Rk	No	Name	Team	Spikes	Faults	Shots	Total Attempts	Succ. %
1	3	Guzman Pablo (WS)	PUR	10	-	3	13	76.92
2	2	Melgarejo Osniel (WS)	CUB	16	3	2	21	76.19
3	4	Ruiz De La Cruz Gonzalo (WS)	MEX	9	2	3	14	64.29
4	10	Hoyte Mikheil (MB)	TRI	10	3	3	16	62.50
5	7	Agamez Liberman (OP)	COL	18	2	9	29	62.07
6	18	Legall Brandon (WS)	TRI	18	7	4	29	62.07
7	11	Caceres Jose (OP)	DOM	10	2	5	17	58.82
8	7	Valencia Edson (MB)	VEN	8	1	5	14	57.14
9	11	Torres Maurice (OP)	PUR	9	3	4	16	56.25
10	13	Sánchez Sequiel (WS)	PUR	6	-	6	12	50.00
Total Tournament				319	111	239	669	47.68



Best Blockers

Rk	No	Name	Team	Kill Blocks	Faults	Rebounds	Total Attempts	Avg. by set
1	14	Martínez Jonathan (MB)	MEX	4	5	3	12	1.33
2	17	Colon Jessie (MB)	PUR	3	2	1	6	1.00
3	10	Hoyte Mikheil (MB)	TRI	4	1	4	9	0.80
4	10	Rangel Pedro (S)	MEX	2	1	4	7	0.67
4	14	Goide Adrian (S)	CUB	2	1	4	7	0.67
6	1	Nery Jeyson (WS)	GUA	2	1	1	4	0.67
7	18	Lopez Miguel (WS)	CUB	2	4	3	9	0.67
8	7	Frias Mario (MB)	DOM	2	2	-	4	0.67
9	5	Concepcion Javier (MB)	CUB	2	6	2	10	0.67
10	5	Mendoza Renzo (MB)	COL	3	2	1	6	0.60
Total Tournament				58	137	132	327	4.14




Best Servers

Rk	No	Name	Team	Aces	Faults	Serve Hits	Total Attempts	Avg. by set
1	10	Gutierrez Miguel (OP)	CUB	3	1	9	13	1.00
2	6	Perez Angel (S)	PUR	3	2	17	22	1.00
3	8	Rivera Eddie (WS)	PUR	2	-	7	9	0.67
4	10	Rangel Pedro (S)	MEX	2	3	12	17	0.67
5	11	Caceres Jose (OP)	DOM	2	2	7	11	0.67
6	11	Stewart Ryan (OP)	TRI	2	5	10	17	0.40
7	13	Ambuila Juan (S)	COL	2	6	6	14	0.40
8	2	Barreto Jhonlenn (WS)	VEN	1	-	3	4	0.33
8	14	Goide Adrian (S)	CUB	1	-	15	16	0.33
8	15	Arias Luis (OP)	VEN	1	-	2	3	0.33
Total Tournament				28	108	465	601	2.00



P-5 VOLLEYBALL • Players ranking by skills

XXIII Juegos Centro Americanos y del Caribe 2018



Best Diggers

Rk	No	Name	Team	Digs	Faults	Receptions	Total Attempts	Avg. by set
1	5	Mieses Enger (L)	DOM	10	5	1	16	3.33
2	11	Barajas Jorge (WS)	MEX	7	4	1	12	2.33
3	10	Rangel Pedro (S)	MEX	6	2	1	9	2.00
4	18	Lopez Miguel (WS)	CUB	6	6	6	18	2.00
5	5	Rangel Jesus (L)	MEX	6	4	1	11	2.00
6	17	Fayola Ronald (WS)	VEN	6	6	4	16	2.00
7	18	Legall Brandon (WS)	TRI	9	3	2	14	1.80
8	4	Del Valle Dennis (L)	PUR	5	-	4	9	1.67
9	7	Garcia Yonder (L)	CUB	5	1	4	10	1.67
10	2	Melgarejo Osniel (WS)	CUB	5	2	3	10	1.67
Total Tournament				173	159	154	486	12.36



Best Setters

Rk	No	Name	Team	Running Sets	Faults	Still Sets	Total Attempts	Avg. by set
1	6	Perez Angel (S)	PUR	34	1	31	66	11.33
2	14	Goide Adrian (S)	CUB	28	-	44	72	9.33
3	10	Rangel Pedro (S)	MEX	26	-	32	58	8.67
4	9	Carrasco Jose (S)	VEN	24	1	21	46	8.00
5	13	Ambuila Juan (S)	COL	39	1	31	71	7.80
6	10	Abreu Francisco (S)	DOM	13	1	29	43	4.33
7	22	Velazquet Armando (S)	VEN	11	-	10	21	3.67
8	7	Ruano Adan (S)	GUA	11	2	37	50	3.67
9	8	Donald Kameron (S)	TRI	15	4	68	87	3.00
10	12	Arredondo Francisco (S)	DOM	5	1	11	17	1.67
Total Tournament				218	13	427	658	15.57



Best Receivers

Limit: 20.00%


Rk	No	Name	Team	Excellents	Faults	Serve Receptions	Total Attempts	Eff. %
1	24	Cabrera Arnel (L)	PUR	8	-	1	9	88.89
2	2	Garcia Jose (L)	COL	20	-	6	26	76.92
3	3	Adonis Herrera (WS)	COL	12	1	3	16	68.75
4	6	Machacon Humberto (WS)	COL	16	-	10	26	61.54
5	18	Legall Brandon (WS)	TRI	17	1	8	26	61.54
6	19	Rivas Willner (WS)	VEN	11	1	6	18	55.56
7	3	Guzman Pablo (WS)	PUR	8	-	7	15	53.33
8	3	Contrera Elvis (WS)	DOM	13	3	4	20	50.00
9	18	Lopez Miguel (WS)	CUB	10	1	9	20	45.00
10	17	Fayola Ronald (WS)	VEN	16	1	17	34	44.12
Total Tournament				250	34	209	493	43.81





P-5 VOLLEYBALL • Players ranking by skills

XXIII Juegos Centro Americanos y del Caribe 2018



Best Liberos

Rk	No	Name	Team	Excellents	Faults	In play	Total attempts	Avg. by set
1	5	Mieses Enger (L)	DOM	20	8	10	38	6.67
2	8	Santa Cruz Luis (L)	GUA	16	7	12	35	5.33
3	2	Garcia Jose (L)	COL	23	2	8	33	4.60
4	24	Cabrera Arnel (L)	PUR	12		4	16	4.00
5	7	Garcia Yonder (L)	CUB	12	1	8	21	4.00
6	5	Rangel Jesus (L)	MEX	11	4	4	19	3.67
7	4	Mata Héctor (L)	VEN	9	6	7	22	3.00
8	15	Mohammed Joshua (L)	TRI	13	6	15	34	2.60
9	4	Del Valle Dennis (L)	PUR	7		6	13	2.33
10	15	Martinez Alan (L)	MEX	3			3	1.00
11	15	Ruiz Víctor (L)	COL	5	5		10	1.00
12	1	Briceno Regulo (L)	VEN	1	2		3	0.33
13	3	Davidson Marley (L)	TRI					
14	9	Tolentino Braymer (L)	DOM					
15	12	Pineda Tirso (L)	GUA					
16	19	Salazar Lionnis (L)	CUB					





P-6 VOLLEYBALL • Teams ranking by skills

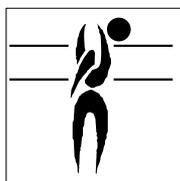
XXIII Juegos Centro Americanos y del Caribe 2018



Best Spikers

Limit: 15.00%

Rk	Team	Spikes	Faults	Shots	Total Attempts	Succ. %
1	PUR Puerto Rico	42	5	25	72	58.33
2	CUB Cuba	48	16	28	92	52.17
3	TRI Trinidad & Tobago	51	24	24	99	51.52
4	MEX Mexico	40	10	28	78	51.28
5	COL Colombia	48	15	31	94	51.06
6	VEN Venezuela	34	13	35	82	41.46
7	DOM Dominican Republic	30	12	32	74	40.54
8	GUA Guatemala	26	16	36	78	33.33
Total Tournament		319	111	239	669	47.68



Best Blockers

Rk	Team	Kill Blocks	Faults	Rebounds	Total Attempts	Avg. by set
1	PUR Puerto Rico	9	19	13	41	3.00
2	COL Colombia	14	25	13	52	2.80
3	MEX Mexico	8	12	20	40	2.67
3	CUB Cuba	8	19	19	46	2.67
5	TRI Trinidad & Tobago	8	15	22	45	1.60
6	VEN Venezuela	4	16	20	40	1.33
6	DOM Dominican Republic	4	16	11	31	1.33
8	GUA Guatemala	3	15	14	32	1.00
Total Tournament		58	137	132	327	4.14



Best Servers


Rk	Team	Aces	Faults	Serve Hits	Total Attempts	Avg. by set
1	PUR Puerto Rico	7	12	54	73	2.33
2	MEX Mexico	5	11	58	74	1.67
3	CUB Cuba	4	9	63	76	1.33
3	VEN Venezuela	4	9	55	68	1.33
5	DOM Dominican Republic	3	12	44	59	1.00
6	COL Colombia	3	26	77	106	0.60
7	TRI Trinidad & Tobago	2	23	71	96	0.40
8	GUA Guatemala	-	6	43	49	
Total Tournament		28	108	465	601	2.00





P-6 VOLLEYBALL • Teams ranking by skills

XXIII Juegos Centro Americanos y del Caribe 2018



Best Diggers

Rk	Team	Digs	Faults	Receptions	Total Attempts	Avg. by set
1	MEX Mexico	29	17	5	51	9.67
2	CUB Cuba	23	17	21	61	7.67
3	DOM Dominican Republic	21	23	20	64	7.00
4	PUR Puerto Rico	20	8	20	48	6.67
5	VEN Venezuela	18	25	26	69	6.00
6	GUA Guatemala	15	20	24	59	5.00
7	TRI Trinidad & Tobago	24	28	21	73	4.80
8	COL Colombia	23	21	17	61	4.60
Total Tournament		173	159	154	486	12.36



Best Setters

Rk	Team	Running Sets	Faults	Still Sets	Total Attempts	Avg. by set
1	VEN Venezuela	35	1	44	80	11.67
2	PUR Puerto Rico	34	1	38	73	11.33
3	MEX Mexico	29	-	44	73	9.67
4	CUB Cuba	28	1	54	83	9.33
5	COL Colombia	44	1	50	95	8.80
6	DOM Dominican Republic	18	2	56	76	6.00
7	GUA Guatemala	15	2	61	78	5.00
8	TRI Trinidad & Tobago	15	5	80	100	3.00
Total Tournament		218	13	427	658	15.57



Best Receivers

Limit: 20.00%

Rk	Team	Excellents	Faults	Serve Receptions	Total Attempts	Eff. %
1	COL Colombia	48	2	23	73	63.01
2	PUR Puerto Rico	25	-	18	43	58.14
3	VEN Venezuela	35	4	28	67	46.27
4	MEX Mexico	25	4	18	47	44.68
5	TRI Trinidad & Tobago	39	5	36	80	42.50
6	CUB Cuba	29	4	26	59	42.37
7	DOM Dominican Republic	30	7	26	63	36.51
8	GUA Guatemala	19	8	34	61	18.03
Total Tournament		250	34	209	493	43.81





Five set comeback for Colombia over TTO at CACG debut

BARRANQUILLA, Colombia, July 28, 2018. - Colombia came from behind to win over Trinidad and Tobago in five sets in pool B, on day one at the men's volleyball tournament of the 2018 Barranquilla XXIII Central American and Caribbean Games at Humberto Perea Coliseum.

The other winner in pool B was Puerto Rico, who dominated Guatemala in straight sets. In pool A, Cuba beat Venezuela in three intense sets, while Mexico imposed their strategy over defending champion Dominican Republic.

Puerto Rico 3, Guatemala 0

Puerto Rico opened the men's volleyball tournament in straight sets victory 3-0 (25-14, 25-15, 25-17) to Guatemala. Puerto Rico won their first pool B match, jumping to a comfortable margin starting all three sets. The game was fast, controlled with accuracy and quickness by Puerto Rico. Without difficulties, Puerto Rico dominated all categories by huge margin, 42-26 in attacks, 9-3 in blocks and 7-0 in aces. Puerto Rico committed one error more than Guatemala (18-17). With ten points, wing spiker Pablo Guzmán and opposite Maurice Torres (playing only two sets) led Puerto Rico. Wing spiker Wagner Chacon was Guatemala's top scorer with 10 points.

Cuba 3, Venezuela 0

Cuba started beating Venezuela in pool A by 3-0 (25-21, 27-25, 25-21) score. It was a very intense match, specially the second set where Venezuela recovered from a four point deficit (20-24) snatching away Cuba's set point. Cuban blockers were crucial to hold off Venezuela's attackers. With only the first match, Cuba and Venezuela demonstrated their power in pool A. Cuba prevailed in spikes (48-34) and blocks (8-4). Both teams scored on 4 aces. Cuba allowed 25 points on unforced errors and Venezuela 17. Cuban Osniel Mergarejo topped all scorers with 17 points, followed by his teammates Miguel Lopez with 12 points and Miguel Gutierrez with 11. Opposite player Emerson Rodríguez and middle blocker Edson Valencia led Venezuela with 10 points apiece.

Mexico 3, Dominican Republic 0

Mexico imposed their strategy over defending champion Dominican Republic 3-0 (26-24, 25-20, 25-13) in pool A. Mexico's well placed serves and structured blocking recovered from a 15-19 deficit to win a thrilling first set; from there on, Mexico's tactics worked better only to improve. Dominicans slowed down, finishing empty handed. Mexico held 40-30 advantage in spikes, 8-4 in blocks and 5-3 in aces. Mexico committed fewer unforced errors (20-23). The winners had a balance offense with wing spiker Gonzalo Ruiz scoring 11 points, while opposite Daniel Vargas,

wing spiker Jorge Barajas and middle blocker Jonathan Martinez collected 9 points apiece. Opposite Jose Caceres of Dominican Republic scored a match-high of 13 points and wing spiker Elvis Contreras scored 10 points.

Colombia 3, Trinidad y Tobago 2

Colombia came from behind to win over Trinidad and Tobago 3-2 (19-25, 25-19, 22-25, 25-19, 15-8) en pool B. Host Colombia gave a spectacular presentation recovering from losing the first set. Their height in blocking and powerful kills did not surprise Trinidad and Tobago's fast and tactical game. The 14-8 margin in blocking was crucial for Colombia to overcome Trinidad and Tobago's 51-48 attacking margin. In addition, Colombia has a slim 3-2 serving advantage; Colombia finished with fewer errors (34-21). Leberman Agamez of Colombia was the best scorer with 22 points, on 18 kills, 3 blocks and one ace. Also contributing in the winning effort were Humberto Machacon with 12 points and Renzo Mendoza, playing only two sets, scoring 10 points. Brando Legall led Trinidad and Tobago with 18 points, joined by Mikheil Hoyte and Ryan Stewart with 10 points each.

Colombia gana en cinco sets viniendo de atrás sobre TTO en JCAC

BARRANQUILLA, Colombia, 28 de julio de 2018.- Colombia vino de atrás para ganarle a Trinidad y Tobago en el grupo B en cinco sets, en el primer día de competencia del torneo de voleibol masculino de los XXIII Juegos Centroamericanos y del Caribe Barranquilla 2018 en el Coliseo Humberto Perea.

El otro vencedor en el grupo B fue Puerto Rico que dominó en tres sets a Guatemala. En el grupo A, Cuba se impuso en 3 sets a Venezuela en un duelo intenso, mientras que México impuso su estrategia sobre el campeón defensor República Dominicana.

Puerto Rico 3, Guatemala 0

Puerto Rico abrió el torneo de voleibol masculino con triunfo a Guatemala en sets corridos 3-0 (25-14, 25-15, 25-17). Puerto Rico ganó su primer juego en el grupo B tomando una cómoda ventaja desde el inicio de cada set. El juego fue rápido y controlado con precisión y agilidad por parte de Puerto Rico. El equipo puertorriqueño dominó sin problema todas las categorías con amplio margen, 42-26 en ataques, 9-3 en bloqueos y 7-0 en puntos de servicio. Puerto Rico cometió un error más que Guatemala (18-17). Con diez puntos, el atacante Pablo Guzmán y el jugador opuesto Maurice Torres (que solo jugó dos sets) encabezaron a Puerto Rico. El atacante Wagner Chacón fue el máximo anotador de Guatemala con 10 puntos.

Cuba 3, Venezuela 0

Cuba comenzó derrotando a Venezuela en el grupo A por 3-0 (25-21, 27-25, 25-21). La intensidad de todo el juego, pero en especial el duelo del segundo set en donde Venezuela se recuperó de un déficit de cuatro puntos (20-24) arrebatándole el punto de set a Cuba. El bloqueo de Cuba fue vital para contener a los atacantes de Venezuela. Apenas en el primer juego del grupo A, Cuba y Venezuela dieron una demostración de potencia. Cuba superó en ataques (48-34) y en bloqueos

(8-4). Ambos anotaron 4 puntos a través del servicio. Cuba permitió 25 puntos de errores no forzados y Venezuela 17. El cubano Osniel Mergarejo fue el máximo anotador del juego con 17 puntos, seguido de sus compañeros Miguel López con 12 puntos y Miguel Gutiérrez con 11 puntos. El jugador opuesto Emerson Rodríguez y el central Edson Valencia lideraron a Venezuela con 10 puntos cada uno.

México 3, República Dominicana 0

México impuso su estrategia sobre el actual campeón República Dominicana 3-0 (26-24, 25-20, 25-13) en el grupo A. El dirigido servicio Mexicano y su bloqueo estructurado los empujó a recuperarse de un déficit 15-19, ganando un emocionante primer set; de allí en adelante, la táctica de los mexicanos fue mejorando. Los dominicanos disminuyeron su ritmo, quedándose con las manos vacías. México tuvo una ventaja de 40-30 en ataques, 8-4 en bloqueos y 5-3 en puntos de saque. México cometió menos errores no forzados (20-23). Los ganadores balancearon su ofensiva entre el atacante Gonzalo Ruiz que anotó 11 puntos, mientras que el opuesto Daniel Vargas, el atacante Jorge Barajas y el central Jonathan Martínez recolectaron 9 puntos cada uno. El opuesto José Cáceres de República Dominicana fue el máximo anotador del partido con 13 puntos y el atacante Elvis Contreras anotó 10 puntos. En el segundo día de competencia, México (1-0) se enfrenta a Cuba (0-1) y República Dominicana (0-1) juega contra Venezuela (0-1).

Colombia 3, Trinidad y Tobago 2

Colombia vino de atrás para ganarle a Trinidad y Tobago 3-2 (19-25, 25-19, 22-25, 25-19, 15-8) en su debut en el grupo B. El anfitrión Colombia dio un emocionante espectáculo tras recuperarse de haber abierto con derrota en el primer set. El alto bloqueo y potente ataque del equipo colombiano, no sorprendieron a Trinidad y Tobago que respondió con velocidad y juego táctico. El margen 14-8 en la categoría de bloqueo fue fundamental para que Colombia superara la ventaja de 51-48 en ataques de Trinidad y Tobago. Además, Colombia tuvo la mínima ventaja de 3-2 en puntos de servicio; Colombia cerró con menos errores (35-41). El máximo anotador del juego fue el colombiano Liberman Agamez con 22 puntos, a través de 18 ataques, 3 bloqueos y un punto de saque. También contribuyeron al triunfo de Colombia Humberto Machacon con 12 puntos y Renzo Mendoza, jugando solo dos sets, anotando 10 puntos. Por Trinidad y Tobago, Brandon Legall encabezó con 18 puntos, acompañado por Mikheil Hoyte y Ryan Stewart con 10 puntos cada uno.